1. Name of Property

National Register of Historic Places Registration Form

This form is for use in nominating or requesting determinations for individual properties and districts. See instructions in National Register Bulletin, *How to Complete the National Register of Historic Places Registration Form.* If any item does not apply to the property being documented, enter "N/A" for "not applicable." For functions, architectural classification, materials, and areas of significance, enter only categories and subcategories from the instructions.

Historic name: View Park Historic District Other names/site number: Name of related multiple property listing: N/A	AFI
(Enter "N/A" if property is not part of a multiple prop	perty listing)
2. Location Street & number: Various	
City or town: Unincorporated State: CA Cou	nty: Los Angeles
Not For Publication: N/A Vicinity: N/A	
3. State/Federal Agency Certification	
As the designated authority under the National Histor	ric Preservation Act, as amended,
I hereby certify that this nomination request the documentation standards for registering propertie Places and meets the procedural and professional request.	s in the National Register of Historic
In my opinion, the property meets does not recommend that this property be considered significately level(s) of significance:	_
national statewide local Applicable National Register Criteria:	1
ABCD	
Signature of certifying official/Title:	Date
State or Federal agency/bureau or Tribal Gove	ernment
In my opinion, the property meets does r	not meet the National Register criteria.
Signature of commenting official:	Date
Title :	State or Federal agency/bureau or Tribal Government

United States Department of the Interior National Park Service / National Register of Historic Places Registration Form NPS Form 10-900 OMB No. 1024-0018 Los Angeles County, California View Park Historic District Name of Property County and State 4. National Park Service Certification I hereby certify that this property is: ___ entered in the National Register ___ determined eligible for the National Register ___ determined not eligible for the National Register __ removed from the National Register ___ other (explain:) _____ Signature of the Keeper Date of Action 5. Classification

Ownership of Property

	-	•	•
(Check as	many b	oxes	as apply.)
Private:			X
Public – I	ocal		X
Public – S	State		
Public – F	Federal		

ew Park Historic District		Los Angeles County, California
me of Property		County and State
Category of Property		
(Check only one box.)		
Building(s)		
District x		
Site		
Structure		
Object		
1	4	sites
		structures
		objects
1479	310	Total
N. 1. C. 421.42	1 1 1 1 1 1 1 1 1	N.C. ID. C.
Number of contributing resou	rces previously listed in the	National Register0
6. Function or Use		
Historic Functions (Enter categories from instruc	tions.)	
DOMESTIC: single and multip	ole dwellings	
COMMERCE/TRADE: profes		

LANDSCAPE: park

View Park Historic District

Los Angeles County, California

Name of Property

County and State

Current Functions

(Enter categories from instructions.)

DOMESTIC: single and multiple dwellings

COMMERCE/TRADE: civic

LANDSCAPE: park

7. Description

Architectural Classification

(Enter categories from instructions.)

LATE 19th AND 20th CENTURY REVIVALS: American Colonial Revival, Tudor Revival, Spanish Colonial Revival, French Renaissance.

MODERN MOVEMENT: Streamline Moderne, International Style

OTHER: Ranch Style, Minimal Traditional

Materials: (enter categories from instructions.) Principal exterior materials of the property:

Foundation CONCRETE

Walls WOOD

STUCCO STONE BRICK

Roof ASPHALT

TERRACOTA

STONE

SYNTHETICS

Other METAL

View Park Historic District	Los Angeles County, California
Name of Property	County and State

Narrative Description

(Describe the historic and current physical appearance and condition of the property. Describe contributing and noncontributing resources if applicable. Begin with **a summary paragraph** that briefly describes the general characteristics of the property, such as its location, type, style, method of construction, setting, size, and significant features. Indicate whether the property has historic integrity.)

Summary Paragraph

The View Park Historic District is located in unincorporated Los Angeles County, approximately nine miles southwest of downtown Los Angeles. The larger View Park neighborhood rests on the southeastern face and the crest of the Baldwin Hills, a low-lying mountain range in westcentral Los Angeles County. The roughly 450-acre View Park development was initially subdivided in 1923 by the Los Angeles Investment Company. Subdivision continued for two decades and the construction of single- and multiple-family dwellings occurred incrementally from the mid-1920s into the 1960s. View Park is predominately composed of single-family residences, with a small number of multi-family residences, as well as one commercial building (the Los Angeles Investment Company's office) and small neighborhood park. Although the area was developed over time by a single developer - the Los Angeles Investment Company houses were designed by multiple architects and builders and adhered to loose guidelines enforced by an architectural review board. Therefore, the architectural character of the district is consistent in style, scale, and massing, although diverse in terms of individual house design. In general, the part of View Park that was developed in the pre-World War II era is located east of Presidio Drive and features houses designed predominantly in Period Revival styles, such as Spanish Colonial Revival, American Colonial Revival, Monterey Revival, Mediterranean Revival, and French Revival. The area to the west of Presidio Drive is characterized by postwar styles, predominantly those associated with the Ranch style such as Oriental, Traditional, and Contemporary Ranch. View Park contains numerous examples of Minimal Traditional houses, scattered throughout the district. The View Park Historic District retains a high level of integrity; of 1,789 total properties, 1,479 are district contributors and 310 are district non-contributors.

Narrative Description

See attachment

United States Department of the Interior National Park Service / National Register of Historic Place NPS Form 10-900	es Registration Form OMB No. 1024-0018	
View Park Historic District		Los Angeles County, California

County and State

Name of Property

View Park	Historic District	Los Angeles County, California
Name of Pro	perty	County and State
Appli	cable National Register Criteria "x" in one or more boxes for the criteria qu	alifying the property for National Register
X		t have made a significant contribution to the
	B. Property is associated with the lives of	f persons significant in our past.
	construction or represents the work of	racteristics of a type, period, or method of a master, or possesses high artistic values, uishable entity whose components lack
	D. Property has yielded, or is likely to yi history.	eld, information important in prehistory or
	ria Considerations "x" in all the boxes that apply.)	
	A. Owned by a religious institution or us	ed for religious purposes
	B. Removed from its original location	
	C. A birthplace or grave	
	D. A cemetery	
	E. A reconstructed building, object, or st	ructure
	F. A commemorative property	
	G. Less than 50 years old or achieving si	gnificance within the past 50 years

View Park Historic District Los Angeles County, California Name of Property Areas of Significance (Enter categories from instructions.) COMMUNITY PLANNING AND DEVELOPMENT ETHNIC HERITAGE: BLACK Period of Significance Community Planning and Development: 1923 - 1958_ Black Ethnic Heritage: 1957-1970 **Significant Dates** N/A Significant Person (Complete only if Criterion B is marked above.) **Cultural Affiliation** N/A Architect/Builder (partial list based on limited permit research) Los Angeles Investment Company (architect / builder) Postle & Postle (architects) R. F. Ruck (architect) Paul Haynes (architect) Leopold Fischer (architect) H. Roy Kelley (architect) Raphael Soriano (architect) Charles W. Wong (architect) Robert Earl (architect) M.C. Drebbin (architect) Vincent Palmer (architect) Theodore Pletsch (architect) Homer C. Valentine (builder) John McLean and Son (builders) George A. Bissel and L.B. Hamilton (builders)

Walley A. Bailey (builder) R. L. Byrd (builder) Adolf Slechia (builder)_ Chas T. Pike (builder) Angelo George (builder) Fred D. Thomson (builder) County and State

Statement of Significance Summary Paragraph (Provide a summary paragraph that includes level of significance, applicable criteria, justification for the period of significance, and any applicable criteria considerations.)

View Park Historic District

Los Angeles County, California

Name of Property

County and State

The View Park Historic District is eligible under Criterion A at the local level of significance. It possesses significance in two areas: Community Planning and Development and Black Ethnic Heritage. The District contains a high percentage of contributing buildings within its borders and retains sufficient integrity to convey its significance despite some alterations to individual buildings and a small amount of infill. The period of significance is 1923-1970, from the initial development of the neighborhood through 1970, when the neighborhood's racial composition had transitioned from exclusively white to 75% African American. The property meets the requirements of Criteria Consideration G due to its exceptional significance in southern California history, a rare example of a racially exclusive suburb that transitioned to become an upwardly mobile African American suburb.

Narrative Statement of Significance (Provide at least **one** paragraph for each area of significance.)

Criterion A: Community Planning and Development

The buildings in the District were erected from the 1920s to 1960s during a period of rapid population growth in Southern California by one of Los Angeles' most prominent development companies, the Los Angeles Investment Company (LAIC). Developed in the Baldwin Hills with views of the city and mountains, View Park was constructed for middle-income and affluent homeowners. With the use of racially restrictive covenants, the neighborhood was initially restricted to white residents and remained homogeneous through the 1950s.

In the first half of the twentieth century, the population of Los Angeles increased rapidly and residential development occurred at a frenzied pace. Out of this grew powerful development companies with unique organizational structures and competitive marketing tactics. View Park was developed by one such company: the Los Angeles Investment Company, which was a significant player in the Los Angeles real estate development scene, recognized for greatly influencing the local housing market and landscape, as well as building and community development practices in the region and beyond. The physical manifestations of the company's organization and strategies are evident in View Park, one of the company's most important planned community developments, making the View Park Historic District a significant representation of a middle- to upper-middle class single-family residential neighborhood developed by an important development company to accommodate the influx of residents to Los Angeles during the first part of the twentieth century. Additionally, View Park has an unusually long, approximately forty-year building period, and offers within its boundaries a snapshot narrative of the building and community development trends that were occurring throughout Los Angeles during its primary periods of growth from the 1920s through the 1960s. (See attachment, Section 8)

Criterion A: Black Ethnic Heritage

March 17, 2015, http://parkscanadahistory.com/series/chs/14/chs14-2a.htm.

¹ The Los Angeles Investment Company's influence extended at least to Vancouver, Canada, where its business model was replicated by local building companies. G.E. Mills and D. W. Holdsworth, "The B.C. Mills Prefabricated System: The Emergence of Ready-made Buildings in Western Canada," Parks Canada, Canadian Historic Sites: Occasional Papers in Archaelogy and History No. 14, 1975, accessed

View Park Historic District

Los Angeles County, California

Name of Property

County and State

View Park is also significant in the area of Black Ethnic Heritage. The View Park Historic District is associated with the racially restrictive housing practices that left an indelible mark on our country's history, as well as the rise of the black middle- and upper-class in the United States after World War II and their role in combating housing discrimination and segregation.

View Park's history parallels the pattern of events that unfolded in Los Angeles and across the country as a result of discriminatory practices in the housing industry and federal policy which restricted housing opportunities from people of color and promoted segregation. After restrictive housing practices were declared unconstitutional, affluent African Americans had a significant role in breaking down housing barriers and promoting improved racial relations. Though early black residents of View Park promoted integration as part of the Civil Rights' era neighborhood stabilization movement, the neighborhood would become predominately black by the end of the 1960s. In doing so, however – while retaining its prestige – View Park became distinct as one of a small number of neighborhoods in Los Angeles and the country that was both African American and affluent. For this distinction, and for its ability to tell the story of the country's discriminatory housing practices and how those practices affected Los Angeles, the District is significant.

The View Park Historic District's period of significance begins in 1923 and ends in 1970, spanning the District's 35-year development period, and including its transition from a neighborhood in which restrictive covenants were strictly enforced to its establishment as a thriving and prosperous African American community. Specifically, the period of significance for the area of Community Planning and Development is 1923 to 1958 with the start date reflecting the year in which the Los Angeles Investment Company began development activity in View Park and the end date marking the year in which the last section of View Park was subdivided by the LAIC. Though building activity continued for a several years after 1958 by external businesses with oversight by the LAIC, the Los Angeles Investment Company's major developmental activities ceased in View Park after this date. The period of significance for the area of Black Ethnic Heritage is 1957 to 1970. The start date reflects the year in which the earliest known African Americans homeowners moved into the View Park Historic District, paving the way for additional black buyers in the neighborhood. The end date reflects the year by which the community had become predominately African American. (See attachment, Section 8)

Criteria Consideration G

The period of significance for the View Park Historic District ends in 1970, or 46 years ago. Because the historic district continued to achieve significance into a period less than fifty years before this nomination, the property must demonstrate exceptional significance under Criterion Consideration G, applied as follows. (See attachment, Section 8)

9. Major Bibliographical References

Bibliography (Cite the books, articles, and other sources used in preparing this form.)

See attachment, Section 9

/iew Park Historic District	Los Angeles County, California
lame of Property	County and State
Previous documentation on file	e (NPS):
preliminary determination	of individual listing (36 CFR 67) has been requested
previously listed in the Nat	
previously determined eligi	
designated a National Histo	
<u> </u>	ican Buildings Survey #
	ican Engineering Record #
	ican Landscape Survey #
•	
Primary location of additional State Historic Preservation	
Other State agency	
Federal agency	
Local government	
Local government University	
Other	
	mber (if assigned):
10. Geographical Data	
10. Geographical Data	
Acreage of Property 460 ac	<u>cres</u>
Use either the UTM system or la	titude/longitude coordinates
Latitude/Longitude Coordinate	_
Datum if other than WGS84:	
(enter coordinates to 6 decimal p	
(enter coordinates to o decimal p	races)
1. Latitude: 33.995002	Longitude: -118.354732
2. Latitude: 34.000112	Longitude: -118.355510
3. Latitude: 34.003852	Longitude: -118.348541
4. Latitude: 34.004508	Longitude: -118.341757
5. Latitude: 34.008216	Longitude: -118.335701
6. Latitude: 33.996354	Longitude: -118.331627
7. Latitude: 34.994584	Longitude: -118.344116

View Park Historic District	Los Angeles County, California
Name of Property	County and State

Verbal Boundary Description (Describe the boundaries of the property.)

The View Park Historic District has an irregular boundary. The northern boundary follows (from west to east) Mount Vernon Drive, Enoro Drive, Kenway Avenue, Northland Drive, and Stocker Street. The eastern boundary is South Victoria Avenue. The southern boundary follows (from east to west) Floresta Ave, Angeles Vista Boulevard, Escalon Avenue, and Northridge Drive. The western boundary follows the curve of Mount Vernon Drive. In general, View Park's northern, eastern, and part of its southern boundary are coterminous with the boundary of the City of Los Angeles with unincorporated Los Angeles County.

Boundary Justification (Explain why the boundaries were selected.)

The View Park Historic District includes properties within a collection of contiguous tracts on the eastern slopes of the Baldwin Hills that were subdivided and developed by the Los Angeles Investment Company and marketed as View Park.² There are 19 tracts total, including tract 5535 (recorded in 1922, 1923, and 1924), 8175 (1924), 8864 (1925), 8900 (1925), 4961 (1927), 6177 (1927), 8060 (1927), 9954 (1927), 9955 (1927), 10750 (1933), 10900 (1935), 11155 (1937), 12516 (1940), 12654 (1947), 15978 (1952), 18096 (1952), 17981 (1953), 15335 (1955), and 21687 (1958). The original View Park development, which contains approximately 2,300 parcels, comprises a slightly larger area than the 1,781 property View Park Historic District. Due to a general lack of historic integrity, properties south of Angeles Vista Boulevard between Deane Avenue and Keniston Avenue were excluded from the District. Additionally, a small number of properties on the periphery of the neighborhood that did not relate to the period of significance were excluded from the District, including residential properties on Valley Ridge Avenue north of Mount Vernon Drive, park and open space along Stocker Street and Mount Vernon Drive, and commercial properties at the intersection of Crenshaw Boulevard and W. Vernon Avenue.

11. Form Prepared By			
· · ·			
name/title: _ Katie Horak, Principal, and Sa	andra S	Shanno	on, Architectural Historians
Roberta O'Donnell, Independent Consulta	ant		
organization: _Architectural Resources Gro	oup		
street & number: <u>8 Mills Place</u> , Suite 300	-		
city or town: Pasadena	_state:	_CA_	zip code: 91105
e-mail: <u>k.horak@arg-la.com</u>			<u></u>
telephone: 626-583-1401 x103	_		
date: August 9, 2015			
-			

 $^{^{2}\,\}mathrm{Los}$ Angeles County, California, Department of Public Works, Land Records.

View Park Historic District	Los Angeles County, California
Name of Property	County and State

Additional Documentation

Submit the following items with the completed form:

- **Maps:** A **USGS map** or equivalent (7.5 or 15 minute series) indicating the property's location.
- **Sketch map** for historic districts and properties having large acreage or numerous resources. Key all photographs to this map.
- Additional items: (Check with the SHPO, TPO, or FPO for any additional items.)

Photographs

See attachment

Paperwork Reduction Act Statement: This information is being collected for applications to the National Register of Historic Places to nominate properties for listing or determine eligibility for listing, to list properties, and to amend existing listings. Response to this request is required to obtain a benefit in accordance with the National Historic Preservation Act, as amended (16 U.S.C.460 et seq.).

Estimated Burden Statement: Public reporting burden for this form is estimated to average 100 hours per response including time for reviewing instructions, gathering and maintaining data, and completing and reviewing the form. Direct comments regarding this burden estimate or any aspect of this form to the Office of Planning and Performance Management. U.S. Dept. of the Interior, 1849 C. Street, NW, Washington, DC.

N C

	Los Angeles County, CA
ational Register of Historic Places	County and State
ontinuation Sheet	Name of multiple listing (if applicable)

View Park Historic District

Name of Property

Section number <u>7</u> Page <u>1</u>

Narrative Description (Continued)

View Park Location and Setting

The View Park Historic District is located in west central Los Angeles County, in the Baldwin Hills. Large in size and irregular in shape, the District is roughly bounded by Stocker Street to the north, S. Victoria Avenue to the east, Angeles Vista Boulevard and Floresta Avenue to the south, and Escalon Avenue and Mount Vernon Drive to the west. The area to the south and west of Angeles Vista Boulevard is generally flat and level, and the streets are laid out in rectilinear grid and the lots are consistent in size and shape. North and west of Angeles Vista Boulevard, the terrain is hilly, and the curvilinear streets and irregularly sized and shaped parcels conform to the area's natural topography. The downtown Los Angeles skyline and surrounding mountains are visible from many locations in the District and most hillside residences were designed and sited accordingly.

View Park's street plan is hierarchical and streets are paved with concrete; they feature concrete curbs, sidewalks, and parkways. Public utilities are underground, and residences have consistent setbacks. Most front yards feature broad lawns and are largely void of perimeter fences, walls, or hedges, creating a uniform and park-like appearance throughout. Historic street lights have been replaced with contemporary lights, and public staircases, which were built to provide direct walking routes through the hilly terrain, have been converted to private property and most are now gated.¹

A variety of mature trees are planted in the District's parkways. Of note are the Mexican Fan Palms lining Angeles Vista Boulevard, View Park's main thoroughfare, which date to the original subdivision of View Park. The District's park, Monteith Park, is minimally landscaped, but features a large and prominent Moreton Bay Fig tree. Landscaping varies from residence to residence with some having mature trees of various species and landscapes dating to the period of significance.

Single-Family Residential Resources

There are 1,752 single-family residences in the View Park Historic District, comprising a little more than 98 percent of all resources. Due to the District's incremental development over a period of about 40 years, concentrations of several architectural styles appear in View Park. Residences constructed in the pre-World War II era were designed predominantly in Period Revival styles, such as Spanish Colonial Revival, American Colonial Revival, Monterey Revival, Mediterranean Revival, and French Revival. A number of Minimal Traditional residences dating to the 1930s are located throughout this area. Postwar residences are predominantly one iteration or another of the Ranch style, such as Oriental, Traditional, and Contemporary Ranch. The District also has a small number of residences in other styles, including Storybook, Streamline Moderne, and International Style. All residences have a high degree of workmanship and quality in materials and construction.

The single-family residences constructed in View Park prior to World War II are concentrated in the eastern portion of the District (east of Presidio Drive) and vary considerably in scale and design, ranging from modest to high style. Smaller pre-war residences are generally located in low-lying areas of the District (south and east of Angeles Vista Boulevard) and have qualities that are similar to pattern book designs that were prevalent at the time. Larger, custom-designed residences are generally found

¹ The District's original streetlights are visible in Herman Schultheis' ca. 1938 photographs of View Park. Source: Los Angeles Public Library Photo Collection, Herman Schultheis Collection.

National Register of Historic Places Continuation Sheet

View Park Historic District
Name of Property
Los Angeles County, CA
County and State
Name of multiple listing (if applicable)

• · · ·	_	_	_	
Section number	- (Page	2	

in the hillsides and have notable architectural qualities. Though most residences are one or two stories at street grade, many of the hillside homes cascade at the rear, adding an additional story to take advantage of views.

Inter- and post-war residences are concentrated in the western portion of the View Park Historic District (west of Presidio Drive), with most being moderate to large in size. Moderate-sized residences built during and after World War II often share a similar plan, but feature various stylistic elements, whereas the larger residences appear to be custom designed and have more notable architectural qualities.

Older single-family residences have a driveway and, generally, a detached garage; though some of the more sizeable 1920s and 1930s properties contain integral garages upward of three- and four-bays, reflecting the affluence of the original owners. World War II era and post-war residences generally have integral garages, with many, due to the topography, being integrated at the ground level with the residence sited above. Though most single-family residences in the View Park Historic District have driveways, others instead are located in front of alleys, off of which detached garages are placed.

The View Park Historic District, constructed over a period of four decades with oversight by one developer, is distinctive in its range of architectural styles. Architectural harmony exists in the quality of construction, as well as the repetition of styles and materials that were used during each phase of development. Overall, the District presents a varied, yet cohesive appearance that reflects the broader patterns of residential architecture and development occurring in Los Angeles during the time of development.

Other Resources

The District's 23 multi-family residences are generally located on peripheral streets and include duplexes, triplexes, fourplexes, and apartment houses. Generally modest, they were also constructed in popular styles of the time, including Period Revival styles, Minimal Traditional, and Mid-Century Modern.

There is one non-residential building located within the View Park Historic District. It is sited prominently on a triangular parcel at the main entrance to the District on Mount Vernon Drive and is vernacular in style and triangular in shape with a rounded façade. Originally office space for the Los Angeles Investment Company, it has been used for non-profit offices since at least 1975.²

Monteith Park is located at the crossroads of Olympiad Drive, Mullen Place, and S. Mullen Avenue in a low-lying area of the District. It is triangular in shape and, at approximately two thirds of an acre, small in size. It is minimally landscaped with trees, though a large Moreton Bay Fig tree along the park's northern border is a prominent historic feature. The neighborhood park contains no buildings or structures but features moveable and permanent furniture, such as benches, chairs and tables.

Lastly, there are three public utility sites, seven undeveloped lots, and one parking lot within the boundaries of the View Park Historic District, all of which are non-contributing properties.

² "Photo Standalone 1 – No Title," Los Angeles Sentinel, April 17, 1975.

National Register of Historic Places Continuation Sheet

Section number _	7	Page	3	
------------------	---	------	---	--

View Park Historic District
Name of Property
Los Angeles County, CA
County and State
Name of multiple listing (if applicable)

Condition and Integrity

In general, View Park retains its historic appearance from the identified period of significance of 1923 to 1970. The tangible elements of the community's design are largely intact, and most buildings are very well maintained, largely unaltered, and retain a high degree of integrity. 1,479 buildings, or 83 percent, retain integrity of design, materials, and workmanship and are contributors to the View Park Historic District. At 17 percent, the proportion of non-contributing properties is small and, in general, these properties do not detract from the District's ability to convey the original design intent of the Los Angeles Investment Company.

Non-contributing properties were identified as such because they were built outside of the period of significance or have been extensively altered. Other non-contributing properties include public utility sites and undeveloped lots. Alterations that preclude a building from being a contributor to the historic district include resizing of windows and thus interruption of fenestration patterns, additions to the primary façade or roofline, and / or a combination of replacement windows, doors, garage doors, and / or cladding, which collectively reduced the property's ability to convey its significance. Though alterations to individual properties somewhat compromise the District's integrity of materials and workmanship, overall the alterations are not so prevalent or significant as to diminish the integrity of the district as a whole. Overall, then, View Park retains integrity of location, setting, design, materials and workmanship. The high integrity of the District's contributing properties, coupled with the small percentage of non-contributing properties and largely extant planned community elements, give View Park a high level of integrity of feeling and association from its historical period.

Architectural Descriptions of Buildings

The following descriptions are organized by street name first and then street number, corresponding to the chart of buildings attached in this document. Buildings are described in terms of their date of construction, type, architectural style, basic form, roof type and material, cladding material, and situation on their respective lots. Garages (both integral and detached) are noted. If a building has been altered, alterations are listed. As stated above, buildings with some alterations are still considered contributors, while buildings with significant alterations to character-defining features and which have endured a significant loss of integrity are considered non-contributors even if their basic dimensions are unchanged. Buildings constructed after the end of the period of significance are identified as non-contributors.

Building permit records for View Park (in unincorporated Los Angeles County) are either not available or very difficult to access; therefore, alterations noted are based on field observations made by the preparers of this nomination rather than alteration permits. Where known, original architects and/or builders are noted.

National Register of Historic Places Continuation Sheet

View Park Historic District
Name of Property
Los Angeles County, CA
County and State
Name of multiple listing (if applicable)

Section	number	7	Page	4	

Angeles Vista Boulevard

1. 4176 Angeles Vista Blvd Contributor

This is a two-story single-family residence constructed in 1937 in the American Colonial Revival style. It is clad with smooth stucco and wood channel drop siding, and capped with a composition shingle, cross-hipped roof with a medium pitch. The property is generally flat and level and includes a detached two-car garage. Alterations include: driveway gate added, security door added.

2. 4179 Angeles Vista Blvd Contributor

This is a one-story multi-family residence (a fourplex) constructed in 1941 in the Minimal Traditional style. It is clad with textured stucco, wood channel drop siding and brick, and capped with a composition shingle, combination gable and hipped roof with a medium pitch. The property is on a corner and includes a detached garage and porte cochere. Alterations include: perimeter fence added, security door added, security window bars.

3. 4184 Angeles Vista Blvd Contributor

This is a one-story single-family residence constructed in 1936 in the Minimal Traditional style. It is clad with smooth stucco and wood channel drop siding, and capped with a composition shingle, cross-hipped roof with a medium pitch. Roof features include exposed rafter tails. The property is generally flat and level and includes a detached two-car garage. Alterations include: driveway gate added, landscape/hardscape altered, security door added, security window bars.

4. 4188 Angeles Vista Blvd Contributor

This is a one-story single-family residence constructed in 1935 in the Spanish Colonial Revival style. It is clad with textured stucco, and capped with a composition shingle, cross-gable roof with a low pitch. The property is generally flat and level. Alterations include: decorative elements added, landscape/hardscape altered, security door added, some replacement windows.

4191 Angeles Vista Blvd Contributor

This is a one-story single-family residence constructed in 1935 in the Spanish Colonial Revival style. It is clad with smooth stucco and brick, and capped with a clay tile, cross-gable roof with a medium pitch. Roof features include a tower, exposed purlins and rafter tails, and scalloped bargeboards. The property is generally flat and level and includes a detached two-car garage and porte cochere. Alterations include: driveway gate added, security window bars, some replacement windows, drive and entry tiled, gate added to entry.

6. 4192 Angeles Vista Blvd Contributor

This is a one-story single-family residence constructed in 1936 in the Spanish Colonial Revival style. It is clad with textured stucco, and capped with a clay tile, combination roof with a medium pitch. Roof features include a tower. The property is generally flat and level and includes a detached two-car garage. Alterations include: landscape/hardscape altered, security door added, security window bars, some replacement windows.

7. 4197 Angeles Vista Blvd Contributor

This is a one-story single-family residence constructed in 1935 in the Spanish Colonial Revival style. It is clad with textured stucco, and capped with a clay tile, cross-gable roof with a medium pitch. Roof features include a tower, exposed purlins and rafter tails, and scalloped bargeboards. The property is generally flat and level and includes a detached two-car garage and porte cochere. Alterations include: security door added, some replacement windows.

National Register of Historic Places Continuation Sheet

View Park Historic District
Name of Property
Los Angeles County, CA
County and State
Name of multiple listing (if applicable)

Section	number	7	Page	5	

This single-family residence built in 1935 in the Spanish Colonial Revival style. It is a non-contributor because it has been altered. Alterations include: replacement windows, security door added, windows filled in.

9. 4201 Angeles Vista Blvd Contributor

This is a one-story single-family residence constructed in 1935 in the Tudor Revival style. It is clad with textured stucco and brick, and capped with a composition shingle, cross-gable roof with a steep pitch. Roof features include dormers. The property is generally flat and level and includes a detached garage and porte cochere. Alterations include: landscape/hardscape altered, porch rail added, security door added, stucco over original wall finish, porte cochere added.

4202 Angeles Vista Blvd Contributor

This is a one-story single-family residence constructed in 1936 in the Minimal Traditional style. It is clad with smooth stucco and wood clapboard, and capped with a composition shingle, combination roof with a medium pitch. Roof features include exposed rafter tails. The property is generally flat and level and includes a detached garage. Alterations include: security door added, security window bars, fence and driveway gate added.

11. 4206 Angeles Vista Blvd Contributor

This is a one-story single-family residence constructed in 1934 in the Spanish Colonial Revival style. It is clad with smooth stucco, and capped with a clay tile, cross-gable roof with a low pitch. The property is generally flat and level. Alterations include: driveway gate added, security door added, some replacement windows, windows resized.

12. 4207 Angeles Vista Blvd Non-Contributor

This property is a single-family residence built in 1937 in the Spanish Colonial Revival style. It is a non-contributor because it has been altered. Alterations include: decorative elements added, driveway gate added, garage door replaced, security window bars, some replacement windows, entry floor and steps tiled, gate added to entry porch, second story over entry appears to have been modified.

13. 4210 Angeles Vista Blvd Contributor

This is a one-story single-family residence constructed in 1936 in the Minimal Traditional style. It is clad with smooth stucco and wood vertical board, and capped with a composition shingle, cross-hipped roof with a medium pitch. Roof features include exposed rafter tails. The property is generally flat and level and includes a detached two-car garage. Alterations include: awning added, non-original door, brick and stone added to entry porch and walkway.

14. 4211 Angeles Vista Blvd Contributor

This is a one-story single-family residence constructed in 1937 in the Minimal Traditional style. It is clad with wood channel drop siding and smooth stucco, and capped with a composition shingle, combination roof with a medium pitch. The property is generally flat and level and includes an integral two-car garage. Alterations include: landscape/hardscape altered, non-original door, security window bars, some replacement windows, entry and porch clad in brick.

15. 4214 Angeles Vista Blvd Contributor

This is a one-story single-family residence constructed in 1936 in the Minimal Traditional style. It is clad with wood

channel drop siding and smooth stucco, and capped with a composition shingle, cross-hipped roof with a low pitch. Alterations include: non-original door, porch rail added, some replacement windows, cladding replaced.

National Register of Historic Places Continuation Sheet

View Park Historic District
Name of Property
Los Angeles County, CA
County and State
Name of multiple listing (if applicable)

Section	number	7	Page	6	

16. 4215 Angeles Vista Blvd

Non-Contributor

This property is a single-family residence built in 1935. It is a non-contributor because it has been altered. Alterations include: landscape/hardscape altered, perimeter fence added, replacement windows, windows resized.

17. 4220 Angeles Vista Blvd Contributor

This is a two-story single-family residence constructed in 1937 in the Spanish Colonial Revival style. It is clad with textured stucco, and capped with a clay tile, cross-gable roof with a medium pitch. Roof features include exposed rafter tails. The property is generally flat and level and includes a detached garage. Alterations include: security door added, some replacement windows.

18. 4221 Angeles Vista Blvd Contributor

This is a two-story single-family residence constructed in 1932 in the Spanish Colonial Revival style. It is clad with smooth stucco, and capped with a clay tile, cross-gable roof with a medium pitch. Roof features include a tower. The property is moderately sloped and includes a detached two-car garage. Alterations include: garage door replaced, security door added, some replacement windows.

19. 4224 Angeles Vista Blvd Non-Contributor

This single-family residence built in 1936. It is a non-contributor because it has been altered. Alterations include: addition to upper story, driveway gate added, landscape/hardscape altered, non-original door, replacement windows.

20. 4225 Angeles Vista Blvd Contributor

This is a two-story single-family residence constructed in 1930 in the Spanish Colonial Revival style. It is clad with textured stucco, and capped with a clay tile, combination roof with a medium pitch. Roof features include exposed rafter tails. The property is moderately sloped. Alterations include: driveway gate added.

21. 4228 Angeles Vista Blvd Non-Contributor

This single-family residence built in 1930. It is a non-contributor because it has been altered. Alterations include: brick veneer over original wall finish, driveway gate added, garage door replaced, landscape/hardscape altered, replacement windows, second story porch enclosed.

22. 4229 Angeles Vista Blvd Contributor

This is a one-story single-family residence constructed in 1935 in the Spanish Colonial Revival style. It is clad with smooth stucco, and capped with a clay tile, cross-gable roof with a medium pitch. Roof features include a tower, and exposed purlins and rafter tails. The property is moderately sloped and includes a detached two-car garage and porte cochere. Alterations include: decorative elements added, driveway gate added, landscape/hardscape altered, security door added, security window bars, some replacement windows.

23. 4230 Angeles Vista Blvd Contributor

This is a one-story single-family residence constructed in 1935 in the Spanish Colonial Revival style. It is clad with smooth stucco, and capped with a clay tile, cross-gable roof with a medium pitch. The property is generally flat and level. Alterations include: landscape/hardscape altered, replacement windows, security door added.

24. 4231 Angeles Vista Blvd Contributor

This is a two-story single-family residence constructed in 1936 in the Spanish Colonial Revival style. It is clad with textured stucco, and capped with a clay tile, cross-gable roof with a medium pitch. Roof features include exposed purlins and rafter tails. The property is moderately sloped and includes a detached two-car garage. Alterations

National Register of Historic Places Continuation Sheet

View Park Historic District
Name of Property
Los Angeles County, CA
County and State
Name of multiple listing (if applicable)

Section	number	7	Page	7	

include: driveway gate added, garage door replaced, landscape/hardscape altered, security door added, security window bars, brick cladding added to entry arch.

25. 4235 Angeles Vista Blvd Contributor

This is a one-story single-family residence constructed in 1935 in the Spanish Colonial Revival style. It is clad with textured stucco, and capped with a clay tile, cross-gable roof with a medium pitch. Roof features include a tower, and exposed rafter tails. The property is moderately sloped and includes a detached two-car garage. Alterations include: driveway gate added, security door added, security window bars, some replacement windows, fence added.

26. 4236 Angeles Vista Blvd Contributor

This is a two-story single-family residence constructed in 1939 in the American Colonial Revival style. It is clad with smooth stucco and wood clapboard, and capped with a composition shingle, hipped roof with a low pitch. The property is generally flat and level and includes a detached two-car garage. Alterations include: driveway gate added, landscape/hardscape altered, stucco over original wall finish, sconces added.

27. 4242 Angeles Vista Blvd Contributor

This is a one-story single-family residence constructed in 1936 in the Minimal Traditional style. It is clad with smooth stucco and wood vertical board, and capped with a composition shingle, cross-gable roof with a medium pitch. Roof features include exposed rafter tails. The property is generally flat and level and includes a detached two-car garage. Alterations include: fence and driveway gate added.

28. 4243 Angeles Vista Blvd Contributor

This is a one-story single-family residence constructed in 1935 in the Spanish Colonial Revival style. It is clad with textured stucco and brick, and capped with a clay tile, cross-gable roof with a medium pitch. Roof features include a tower, scalloped bargeboards, and exposed rafter tails. The property is moderately sloped and includes a detached two-car garage and porte cochere. Alterations include: driveway gate added, security window bars, stair rail added, security gate added to entry.

29. 4245 Angeles Vista Blvd Contributor

This is a one-story single-family residence constructed in 1936 in the Spanish Colonial Revival style. It is clad with smooth stucco and flagstone, and capped with a clay tile, cross-gable roof with a medium pitch. Roof features include exposed rafter tails. The property is moderately sloped and includes a detached two-car garage and porte cochere. Alterations include: entry steps veneered with stone, landscape/hardscape altered, security window bars.

30. 4246 Angeles Vista Blvd Non-Contributor

This property is a single-family residence built in 1935. It is a Non-Contributor to the View Park Historic District because it has been altered. Alterations include: driveway gate added, incompatible roofing material, landscape/hardscape altered, replacement windows, tower altered.

31. 4251 Angeles Vista Blvd Contributor

This is a one-story single-family residence constructed in 1936 in the Spanish Colonial Revival style. It is clad with smooth stucco and brick, and capped with a clay tile, combination gable and hipped roof with a medium pitch. Roof features include scalloped bargeboards, exposed purlins, and exposed rafter tails. Alterations include: converted garage, driveway gate added, porch rail added, security window bars, some replacement windows dating to period of significance.

32. 4252 Angeles Vista Blvd Contributor

This is a one-story single-family residence constructed in 1928 in the Spanish Colonial Revival style. It is clad with

National Register of Historic Places Continuation Sheet

View Park Historic District
Name of Property
Los Angeles County, CA
County and State
Name of multiple listing (if applicable)

O		_	D	^	
Section	number	- /	Page	8	

smooth stucco, and capped with a clay tile, combination roof with a medium and flat pitch. Roof features include an arched wingwall over driveway. The property is generally flat and level and includes a detached garage. Alterations include: driveway gate added, gate added to entry porch.

33. 4256 Angeles Vista Blvd Contributor

This is a one-story single-family residence constructed in 1939 in the Minimal Traditional style. It is clad with smooth stucco, wood vertical board and wood channel drop siding, and capped with a composition shingle, crossgable roof with a medium pitch. The property is generally flat and level and includes a detached two-car garage. Alterations include: driveway gate added, landscape/hardscape altered, non-original door, replacement windows, security window bars, solar panels added to roof, stone veneer added to entry.

34. 4257 Angeles Vista Blvd Contributor

This is a one-story single-family residence constructed in 1948 in the Minimal Traditional style. It is clad with smooth stucco, wood channel drop siding and flagstone, and capped with a composition shingle, combination gable and hipped roof with a medium pitch. The property is moderately sloped and includes an integral two-car garage. Alterations include: some replacement windows.

35. 4262 Angeles Vista Blvd Contributor

This is a one-story single-family residence constructed in 1940 in the Minimal Traditional style. It is clad with textured stucco, and capped with a composition shingle, cross-gable roof with a medium pitch. Roof features include a tower. The property is generally flat and level and includes a detached two-car garage. Alterations include: security door added, security window bars, stucco over original wall finish, stone veneer added to drive and entry.

36. 4263 Angeles Vista Blvd Contributor

This is a two-story single-family residence constructed in 1936 in the Monterey Revival style. It is clad with smooth stucco and wood channel drop siding, and capped with a composition shingle, combination gable and hipped roof with a medium pitch. Roof features include exposed rafter tails, and scalloped bargeboards. The property is moderately sloped and includes an integral two-car garage. Alterations include: landscape/hardscape altered.

37. 4266 Angeles Vista Blvd Contributor

This is a one-story single-family residence constructed in 1935 in the Spanish Colonial Revival style. It is clad with textured stucco, and capped with a clay tile, cross-gable roof with a medium pitch. The property is on a corner. Alterations include: garage door replaced, landscape/hardscape altered, security door added, security window bars, entry porch obscured by security screens, perimeter fence added, rear wall added.

38. 4302 Angeles Vista Blvd Contributor

This is a one-story single-family residence constructed in 1936 in the Spanish Colonial Revival style. It is clad with smooth stucco, and capped with a clay tile, combination hipped and flat roof with a medium pitch. Roof features include exposed rafter tails, and a tower. The property is on a corner and includes an integral two-car garage. Alterations include: awning added, security door added, some replacement windows, wall enclosing entry porch.

39. 4307 Angeles Vista Blvd Contributor

This is a two-story single-family residence constructed in 1936 in the Spanish Colonial Revival style. It is clad with smooth stucco, and capped with a clay tile, cross-gable roof with a medium pitch. The property is moderately sloped and includes a detached two-car garage and porte cochere. Alterations include: driveway gate added, security door added, security window bars, some replacement windows.

40. 4308 Angeles Vista Blvd Contributor

This is a one-story single-family residence constructed in 1936 in the Spanish Colonial Revival style. It is clad with

National Register of Historic Places Continuation Sheet

View Park Historic District
Name of Property
Los Angeles County, CA
County and State
Name of multiple listing (if applicable)

Section	number	7	Page	9	

textured stucco, and capped with a clay tile, combination roof with a low and flat pitch. Roof features include exposed rafter tails, and a tower. The property is generally flat and level. Alterations include: driveway gate added, security gate added to porch, security window bars, fence added to entry courtyard.

41. 4312 Angeles Vista Blvd Contributor

This is a one-story single-family residence constructed in 1933 in the Spanish Colonial Revival style. It is clad with textured stucco, and capped with a clay tile, cross-gable and flat roof with a medium and flat pitch. Roof features include a tower. The property is generally flat and level. Alterations include: driveway gate added, security window bars, gate added to courtyard.

42. 4313 Angeles Vista Blvd Contributor

This is a one-story single-family residence constructed in 1936 in the Minimal Traditional style. It is clad with smooth stucco and vinyl siding, and capped with a composition shingle, combination gable and hipped roof with a medium pitch. Roof features include boxed eaves. The property is moderately sloped and includes an integral two-car garage. Alterations include: security door added, vinyl siding added.

43. 4318 Angeles Vista Blvd Contributor

This is a one-story single-family residence constructed in 1935 in the Spanish Colonial Revival style. It is clad with textured stucco, and capped with a clay tile, combination gable and hipped roof with a low pitch. Roof features include exposed rafter tails, exposed purlins, a tower, and scalloped bargeboards. The property is generally flat and level and includes a porte cochere. Alterations include: driveway gate added, replacement windows, security gate added to porch, security window bars, carport added to porte cochere.

44. 4319 Angeles Vista Blvd Contributor

This is a one-story single-family residence constructed in 1937 in the Minimal Traditional style. It is clad with smooth stucco and wood channel drop siding, and capped with a composition shingle, cross-gable roof with a medium pitch. Roof features include exposed purlins, and exposed rafter tails. The property is moderately sloped and includes an integral two-car garage. Alterations include: security window bars, landscape/hardscape possibly altered during period of significance.

45. 4322 Angeles Vista Blvd Contributor

This is a two-story single-family residence constructed in 1929 in the Tudor Revival style. It is clad with textured stucco and half timbering, and capped with a composition shingle, combination gable and hipped roof with a steep pitch. Roof features include a tower, a turret, and dormers. The property is generally flat and level and includes a detached garage and porte cochere. Alterations include: driveway expanded, driveway gate added.

46. 4323 Angeles Vista Blvd Contributor

This is a one-story single-family residence constructed in 1933 in the Spanish Colonial Revival style. It is clad with textured stucco, and capped with a clay tile, cross-gable roof with a medium pitch. Roof features include exposed rafter tails. The property is moderately sloped and includes an integral one-car garage. Alterations include: landscape/hardscape altered.

47. 4327 Angeles Vista Blvd Contributor

This is a one-story single-family residence constructed in 1927 in the Spanish Colonial Revival style. It is clad with textured stucco, and capped with a clay tile, cross-gable roof with a medium and flat pitch. The property is moderately sloped and includes a detached two-car garage. Alterations include: driveway gate added, garage door replaced, some replacement windows.

48. 4328 Angeles Vista Blvd Contributor

This is a one-story single-family residence constructed in 1931 in the Tudor Revival style. It is clad with textured stucco, and capped with a composition shingle, cross-gable roof with a steep pitch. The property is generally flat

National Register of Historic Places Continuation Sheet

View Park Historic District
Name of Property
Los Angeles County, CA
County and State
Name of multiple listing (if applicable)

Section number ___7 Page _10__

and level and includes a detached garage. Alterations include: driveway gate added, security window bars.

49. 4332 Angeles Vista Blvd Contributor

This is a two-story single-family residence constructed in 1935 in the American Colonial Revival style. It is clad with smooth stucco and wood channel drop siding, and capped with a composition shingle, side-gable roof with a steep pitch. The property is generally flat and level and includes a detached garage. Alterations include: driveway gate added, replacement windows, security door added, security window bars.

50. 4333 Angeles Vista Blvd Contributor

This is a one-story single-family residence constructed in 1948 in the Minimal Traditional style. It is clad with textured stucco, wood vertical board and wood channel drop siding, and capped with a composition shingle, cross-hipped roof with a medium pitch. Roof features include exposed rafter tails. The property is moderately sloped and includes an integral two-car garage. Alterations include: driveway gate added, garage door replaced, perimeter fence added, security door added, security window bars.

51. 4335 Angeles Vista Blvd Contributor

This is a two-story single-family residence constructed in 1936 in the Monterey Revival style. It is clad with smooth stucco and wood channel drop siding, and capped with a composition shingle, combination hipped and shed roof with a low pitch. Roof features include exposed rafter tails. The property is moderately sloped and includes an integral two-car garage. Alterations include: driveway gate added, garage door replaced, perimeter fence added.

52. 4336 Angeles Vista Blvd Contributor

This is a split level single-family residence constructed in 1947 in the Cape Cod Ranch style. It is clad with wood shingle and brick, and capped with a composition shingle, combination side-gable and shed roof with a steep pitch. Roof features include exposed rafter tails. The property is generally flat and level and includes an integral two-car garage. Alterations include: driveway expanded, garage door replaced, non-original door, some replacement windows.

53. 4342 Angeles Vista Blvd Non-Contributor

This property is a single-family residence built in 1932 in the Spanish Colonial Revival style. It is a Non-Contributor to the View Park Historic District because it has been altered. Alterations include: awning added, driveway gate added, non-original door, stucco over original wall finish, windows resized, security screen added to window, primary window enclosed.

54. 4343 Angeles Vista Blvd Contributor

This is a one-story single-family residence constructed in 1933 in the Spanish Colonial Revival style. It is clad with textured stucco, and capped with a clay tile, combination gable and hipped roof with a low pitch. Roof features include exposed rafter tails, exposed purlins, and scalloped bargeboards. The property is moderately sloped and

includes a detached two-car garage and porte cochere. Alterations include: driveway gate added, retaining wall added, security gate added to porch, some replacement windows.

55. 4349 Angeles Vista Blvd Contributor

This is a two-story single-family residence constructed in 1948 in the Minimal Traditional style. It is clad with wood channel drop siding and textured stucco, and capped with a composition shingle, cross gable-on-hip roof with a medium pitch. Roof features include open eaves. The property is on a sloped corner and includes an integral two-car garage. Alterations include: garage door replaced, non-original door, some replacement windows.

56. 4405 Angeles Vista Blvd Non-Contributor

This property is a single-family residence built in 1929. It is a Non-Contributor to the View Park Historic District

National Register of Historic Places Continuation Sheet

View Park Historic District
Name of Property
Los Angeles County, CA
County and State
Name of multiple listing (if applicable)

Section number ___7 Page _11__

because it has been altered. Alterations include: non-original door, some replacement windows, windows resized, second story porch enclosed on façade possibly during period of significance, entry steps and porch clad in brick.

57. 4409 Angeles Vista Blvd Non-Contributor

This property is a single-family residence built in 1937. It is a Non-Contributor to the View Park Historic District because it has been altered. Alterations include: landscape/hardscape altered, non-original door, replacement windows, window possibly resized.

58. 4412 Angeles Vista Blvd Non-Contributor

This property is a single-family residence built in 1941. It is a Non-Contributor to the View Park Historic District because it has been altered. Alterations include: addition to rear, landscape/hardscape altered, non-original door, some replacement windows.

59. 4415 Angeles Vista Blvd Non-Contributor

This property is a single-family residence built in 1937. It is a Non-Contributor to the View Park Historic District because it has been altered. Alterations include: completely altered from its original appearance.

60. 4418 Angeles Vista Blvd Contributor

This is a one-story single-family residence constructed in 1940 in the Minimal Traditional style. It is clad with textured stucco and wood clapboard, and capped with a composition shingle, cross-gable roof with a steep pitch. Roof features include dormers. The property is generally flat and level and includes an integral two-car garage. Alterations include: garage door replaced, security window bars, perimeter fence added.

61. 4419 Angeles Vista Blvd Non-Contributor

This property is a single-family residence built in 1930 in the Minimal Traditional style. It is a Non-Contributor to the View Park Historic District because it has been altered. Alterations include: non-original door, brick repointed.

62. 4425 Angeles Vista Blvd Contributor

This is a one-story single-family residence constructed in 1937 in the Minimal Traditional style. It is clad with textured stucco, and capped with a composition shingle, cross-hipped roof with a low pitch. Roof features include exposed rafter tails. The property is steeply sloped and includes an integral two-car garage. Alterations include: garage door replaced, replacement windows, security door added.

63. 4426 Angeles Vista Blvd Contributor

This is a one-story single-family residence constructed in 1941 in the Minimal Traditional style. It is clad with textured stucco and flagstone, and capped with a composition shingle, cross-hipped roof with a medium pitch. The property is generally flat and level and includes a detached two-car garage. Alterations include: garage door replaced, security door added, some replacement windows.

64. 4431 Angeles Vista Blvd Non-Contributor

This property is a single-family residence built in 1938. It is a Non-Contributor to the View Park Historic District because it has been altered. Alterations include: brick veneer over original wall finish, garage door replaced, landscape/hardscape altered, security door added, some replacement windows.

65 4600 Angeles Vista Blvd Contributor

This is a one-story single-family residence constructed in 1956 in the Minimal Ranch style. It is clad with smooth stucco and wood channel drop siding, and capped with a composition shingle, gable-on-hip roof with a medium pitch. Roof features include boxed eaves. The property is generally flat and level and includes an integral two-car garage. Alterations include: garage door replaced, security door added, some replacement windows.

66. 4603 Angeles Vista Blvd

OMB No. 1024-0018

United States Department of the InteriorNational Park Service

National Register of Historic Places Continuation Sheet

View Park Historic District
Name of Property
Los Angeles County, CA
County and State
Name of multiple listing (if applicable)

Section number ___7 Page _12__

This is a one-story single-family residence constructed in 1949 in the Minimal Traditional style. It is clad with textured stucco and brick, and capped with a composition shingle, cross-hipped roof with a medium pitch. Roof features include exposed rafter tails. The property is on a sloped corner and includes a detached two-car garage. Alterations include: security door added, some replacement windows, shutters removed.

67. 4604 Angeles Vista Blvd Contributor

This is a two-story single-family residence constructed in 1929 in the Spanish Colonial Revival style. It is clad with smooth stucco and fieldstone, and capped with a clay tile, combination gable and hipped roof with a medium pitch. Roof features include exposed rafter tails. The property is generally flat and level and includes a detached garage. Alterations include: driveway gate added, landscape/hardscape altered, retaining wall added, security gate added to porch, security window bars, stone veneer over original wall finish.

68. 4607 Angeles Vista Blvd Contributor

This is a two-story single-family residence constructed in 1929 in the Spanish Colonial Revival style. It is clad with smooth stucco, and capped with a clay tile, cross-hipped and shed roof with a low pitch. Roof features include exposed rafter tails. The property is moderately sloped and includes a detached two-car garage. Alterations include: driveway gate added.

69. 4610 Angeles Vista Blvd Contributor

This is a two-story single-family residence constructed in 1930 in the Mediterranean Revival style. It is clad with smooth stucco, and capped with a clay tile, hipped roof with a low pitch. Roof features include exposed rafter tails. The property is generally flat and level and includes a detached three-car garage. Alterations include: driveway expanded, driveway gate added, perimeter fence added.

70. 4616 Angeles Vista Blvd Contributor

This is a one-story single-family residence constructed in 1949 in the French Revival style. It is clad with textured stucco and flagstone, and capped with a composition shingle, cross-hipped roof with a steep pitch. Roof features include boxed eaves. The property is moderately sloped and includes a detached two-car garage and porte cochere. Alterations include: security door added, security window bars.

71. 4617 Angeles Vista Blvd Contributor

This is a one-story single-family residence constructed in 1947 in the Minimal Traditional style. It is clad with wood channel drop siding, smooth stucco and flagstone, and capped with a composition shingle, cross-hipped roof with a low pitch. Roof features include boxed eaves. The property is moderately sloped and includes an integral two-car garage. Alterations include: garage door replaced, security door added.

72. 4620 Angeles Vista Blvd Contributor

This is a two-story single-family residence constructed in 1931 in the Spanish Colonial Revival style with Art Deco elements. It is clad with textured stucco, and capped with a clay tile, combination roof with a low pitch. Roof features include a tower. The property is moderately sloped and includes a detached two-car garage and porte cochere. Alterations include: security door added, security window bars.

73. 4700 Angeles Vista Blvd Contributor

This is a two-story single-family residence constructed in 1927 in the Spanish Colonial Revival style. It is clad with textured stucco, and capped with a clay tile, combination roof with a low pitch. Roof features include exposed rafter tails. The property is moderately sloped and includes a detached two-car garage. Alterations include: garage door replaced, perimeter fence added, canopy added to second story porch.

74. 4701 Angeles Vista Blvd

OMB No. 1024-0018

United States Department of the Interior National Park Service

National Register of Historic Places Continuation Sheet

View Park Historic District
Name of Property
Los Angeles County, CA
County and State
Name of multiple listing (if applicable)

Section number ___7 Page _13__

This is a two-story single-family residence constructed in 1938 in the Spanish Colonial Revival style. It is clad with smooth stucco, and capped with a clay tile, combination roof with a low and flat pitch. Roof features include exposed rafter tails, scalloped bargeboards, and a tower. The property is moderately sloped and includes a detached garage and porte cochere. Alterations include: driveway gate added, garage door replaced, some replacement windows, windows resized, second story addition to rear.

75. 4706 Angeles Vista Blvd Contributor

This is a one-story single-family residence constructed in 1935 in the Minimal Traditional style. It is clad with textured stucco and wood vertical board, and capped with a composition shingle, cross-hipped roof with a low pitch. The property is moderately sloped and includes a detached two-car garage. Alterations include: driveway gate added, garage door replaced, skylight added, stucco over original wall finish.

76. 4707 Angeles Vista Blvd Contributor

This is a one-story single-family residence constructed in 1937 in the Minimal Traditional style. It is clad with textured stucco and wood channel drop siding, and capped with a composition shingle, cross-hipped roof with a low pitch. Roof features include exposed rafter tails. The property is moderately sloped and includes a detached two-car garage. Alterations include: driveway gate added, replacement windows, security door added, stucco over original wall finish.

77. 4712 Angeles Vista Blvd Contributor

This is a two-story single-family residence constructed in 1930s in the Monterey Revival style. It is clad with smooth stucco and wood vertical board, and capped with a clay tile, cross-gable roof with a medium pitch. Roof features include exposed rafter tails. The property is moderately sloped and includes a detached two-car garage. Alterations include: driveway gate added, replacement windows.

78. 4713 Angeles Vista Blvd Contributor

This is a one-story single-family residence constructed in 1925 in the Spanish Colonial Revival style. It is clad with textured stucco, and capped with a clay tile, cross-gable and flat roof with a medium and flat pitch. The property is moderately sloped and includes a detached two-car garage. Alterations include: driveway gate added, security window bars, some replacement windows, stucco over original wall finish, entry way veneered with brick.

79.4719 Angeles Vista Blvd Contributor

This is a two-story single-family residence constructed in 1928 in the Spanish Colonial Revival style. It is clad with smooth stucco, and capped with a clay tile, cross-hipped and shed roof with a low pitch. Roof features include exposed rafter tails. The property is moderately sloped and includes a detached garage. Alterations include:

driveway gate added, landscape/hardscape altered, security gate added to porch, some replacement windows, entry porch modified, rafter tails modified.

80. 4722 Angeles Vista Blvd Non-Contributor

This property is a single-family residence built in 1947. It is a Non-Contributor to the View Park Historic District because it has been altered. Alterations include: completely altered from its original appearance.

81. 4724 Angeles Vista Blvd Non-Contributor

This property is a single-family residence built in 1927 in the Spanish Colonial Revival style. It is a Non-Contributor to the View Park Historic District because it has been altered. Alterations include: driveway gate added, non-original door, non-original secondary door, replacement windows, windows filled in, windows resized, window surrounds added.

82. 4730 Angeles Vista Blvd

National Register of Historic Places Continuation Sheet

View Park Historic District
Name of Property
Los Angeles County, CA
County and State
Name of multiple listing (if applicable)

Section number ___7 Page _14__

This is a one-story single-family residence constructed in 1930s in the Tudor Revival style. It is clad with brick, smooth stucco and half timbering, and capped with a composition shingle, combination gable and hipped roof with a steep pitch. The property is on a corner and includes a detached three-car garage. Alterations include: addition to rear, security window bars.

83. 4731 Angeles Vista Blvd Contributor

This is a two-story single-family residence constructed in 1930s in the Tudor Revival style. It is clad with brick, textured stucco and half timbering, and capped with a composition shingle, cross-gable roof with a steep pitch. Roof features include flared eaves, and a dormer. The property is moderately sloped and includes a detached three-car garage and porte cochere. Alterations include: awning added, driveway gate added, some replacement windows.

84. 4737 Angeles Vista Blvd Contributor

This is a two-story single-family residence constructed in 1937 in the Mediterranean Revival style. It is clad with smooth stucco, and capped with a clay tile, hipped roof with a low pitch. Roof features include exposed rafter tails. The property is moderately sloped and includes a detached two-car garage. Alterations include: driveway gate added, garage door replaced, replacement windows.

85. 4800 Angeles Vista Blvd Contributor

This is a one-story single-family residence constructed in 1932 in the Spanish Colonial Revival style. It is clad with smooth stucco, and capped with a clay tile, cross-gable and shed roof with a medium pitch. Roof features include exposed rafter tails, and a tower. The property is on a sloped corner and includes a detached two-car garage. Alterations include: garage door replaced, security gate added to porch.

86. 4801 Angeles Vista Blvd Contributor

This is a two-story single-family residence constructed in 1936 in the Spanish Colonial Revival style. It is clad with textured stucco, and capped with a clay tile, combination gable and hipped roof with a low pitch. Roof features include exposed rafter tails, exposed purlins, and scalloped bargeboards. The property is moderately sloped and includes a detached garage and porte cochere. Alterations include: driveway expanded, driveway gate added, landscape/hardscape altered, security gate added to porch, some replacement windows.

87. 4807 Angeles Vista Blvd Contributor

This is a two-story single-family residence constructed in 1926 in the Spanish Colonial Revival style. It is clad with smooth stucco, and capped with a clay tile, cross-gable roof with a low pitch. The property is moderately sloped and includes a two-car garage. Alterations include: driveway gate added, some replacement windows.

88. 4808 Angeles Vista Blvd Contributor

This is a two-story single-family residence constructed in 1935 in the Tudor Revival style. It is clad with smooth stucco, half timbering, flagstone, and wood clapboard, and capped with a composition shingle, combination gable and hipped roof with a steep pitch. Roof features include dormers, and exposed rafter tails. The property is moderately sloped. Alterations include: driveway gate added, security door added, some replacement windows.

89. 4811 Angeles Vista Blvd Contributor

This is a two-story single-family residence constructed in 1933 in the Spanish Colonial Revival style. It is clad with smooth stucco, and capped with a clay tile, combination gable and hipped roof with a low pitch. Roof features include exposed rafter tails. The property is moderately sloped and includes a detached two-car garage. Alterations include: driveway gate added, garage door replaced, security door added.

90. 4812 Angeles Vista Blvd Non-Contributor

This property is a single-family residence built in 1925 in the Spanish Colonial Revival style. It is a Non-Contributor to the View Park Historic District because it has been altered. Alterations include: driveway gate added, garage

National Register of Historic Places Continuation Sheet

View Park Historic District
Name of Property
Los Angeles County, CA
County and State
Name of multiple listing (if applicable)

Section number ___7 Page _15__

door replaced, replacement windows, stucco over original wall finish, windows filled in, windows resized.

91. 4815 Angeles Vista Blvd Contributor

This is a two-story single-family residence constructed in 1925 in the Spanish Colonial Revival style. It is clad with textured stucco, and capped with a clay tile, cross-gable and flat roof with a low and flat pitch. The property is moderately sloped and includes a detached two-car garage. Alterations include: driveway gate added, garage door replaced, security door added, some replacement windows, addition to second story.

92. 4818 Angeles Vista Blvd Contributor

This is a two-story single-family residence constructed in 1936 in the Minimal Traditional style. It is clad with smooth stucco, wood vertical board and brick, and capped with a composition shingle, cross-gable roof with a medium pitch. Roof features include exposed rafter tails. The property is on a sloped corner and includes a detached two-car garage. Alterations include: garage door replaced, security door added, security window bars.

93. 4823 Angeles Vista Blvd Contributor

This is a two-story single-family residence constructed in 1938 in the Mediterranean Revival style. It is clad with smooth stucco and vinyl siding, and capped with a clay tile, hipped roof with a low pitch. Roof features include exposed rafter tails. The property is generally flat and level and includes a detached garage. Alterations include: driveway expanded, driveway gate added, vinyl siding added.

94. 4830 Angeles Vista Blvd Contributor

This is a two-story single-family residence constructed in 1936 in the Spanish Colonial Revival style. It is clad with smooth stucco, and capped with a clay tile, hipped roof with a low pitch. Roof features include exposed rafter tails. The property is on a sloped corner and includes a detached two-car garage. Alterations include: some replacement windows.

95. 4831 Angeles Vista Blvd Contributor

This is a two-story single-family residence constructed in 1930 in the Spanish Colonial Revival style. It is clad with smooth stucco and fieldstone, and capped with a composition shingle, cross-gable roof with a low pitch. Roof features include exposed rafter tails. The property is generally flat and level and includes a detached two-car garage. Alterations include: driveway gate added, garage door replaced, incompatible roofing material, some replacement windows, stone veneer over original wall finish, balcony rail replaced, entry path tiled.

96. 4833 Angeles Vista Blvd Contributor

This is a two-story single-family residence constructed in 1925 in the Spanish Colonial Revival style. It is clad with smooth stucco, and capped with a composition shingle, cross-gable roof with a low pitch. Roof features include exposed rafter tails. The property is moderately sloped and includes a detached two-car garage. Alterations include: driveway gate added, incompatible roofing material, balcony rail replaced.

97. 4838 Angeles Vista Blvd Non-Contributor

This property is a single-family residence built in 1925 in the Spanish Colonial Revival style. It is a Non-Contributor to the View Park Historic District because it has been altered. Alterations include: completely altered from its original appearance.

98. 4841 Angeles Vista Blvd Contributor

This is a one-story single-family residence constructed in 1931 in the Spanish Colonial Revival style. It is clad with textured stucco, and capped with a clay tile, cross-gable roof with a low pitch. Roof features include a tower, and exposed rafter tails. The property is moderately sloped and includes an integral three-car garage. Alterations include: garage door replaced, security door added, security window bars, stucco over original wall finish, entry path and driveway replaced with pavers.

National Register of Historic Places Continuation Sheet

View Park Historic District
Name of Property
Los Angeles County, CA
County and State
Name of multiple listing (if applicable)

Section number ___7 Page _16__

99. 4844 Angeles Vista Blvd Contributor

This is a two-story single-family residence constructed in 1929 in the Spanish Colonial Revival style. It is clad with textured stucco, and capped with a clay tile, cross-gable and shed roof with a medium pitch. Roof features include exposed rafter tails. The property is moderately sloped and includes a detached three-car garage and porte cochere. Alterations include: second story porch enclosed, possibly during the period of significance.

100. 4845 Angeles Vista Blvd Contributor

This is a two-story single-family residence constructed in 1925 in the Spanish Colonial Revival style. It is clad with textured stucco, and capped with a clay tile, cross-gable and shed roof with a medium pitch. The property is moderately sloped and includes an integral two-car garage. Alterations include: no major alterations.

101. 4850 Angeles Vista Blvd Contributor

This is a two-story single-family residence constructed in 1924 in the Spanish Colonial Revival style. It is clad with smooth stucco, and capped with a clay tile, cross-gable and shed roof with a medium pitch. Roof features include a tower. The property is on a sloped corner and includes an integral two-car garage. Alterations include: no major alterations.

102. 4851 Angeles Vista Blvd Contributor

This is a one-story single-family residence constructed in 1930 in the Spanish Colonial Revival style. It is clad with textured stucco, and capped with a clay tile, cross-gable and shed roof with a low pitch. The property is moderately sloped and includes a detached garage. Alterations include: driveway gate added, some replacement windows, gate added to porch.

103. 4900 Angeles Vista Blvd Contributor

This is a two-story single-family residence constructed in 1924 in the Mediterranean Revival style. It is clad with smooth stucco, and capped with a clay tile, hipped roof with a low pitch. Roof features include decorative brackets, and a tower. The property is on a sloped corner and includes an integral three-car garage. Alterations include: awning added, solar panel added.

104. 4901 Angeles Vista Blvd Contributor

This is a one-story single-family residence constructed in 1925 in the Spanish Colonial Revival style. It is clad with textured stucco, and capped with a clay tile, cross-gable and hipped roof with a low pitch. Roof features include a tower, and exposed rafter tails. The property is moderately sloped and includes a detached two-car garage. Alterations include: driveway gate added.

105. 4909 Angeles Vista Blvd Contributor

This is a one-story single-family residence constructed in 1963 in the Contemporary Ranch style. It is clad with smooth stucco, and capped with a composition shingle, combination gable-on-hip and flat roof with a medium and flat pitch. Roof features include exposed purlins, and wide, boxed eaves. The property is generally flat and level and includes an integral two-car garage. Alterations include: garage door replaced.

106. 4910 Angeles Vista Blvd Contributor

This is a two-story single-family residence constructed in 1926 in the Spanish Colonial Revival style. It is clad with textured stucco, and capped with a clay tile, combination roof with a medium pitch. Roof features include exposed rafter tails. The property is moderately sloped and includes a porte cochere. Alterations include: driveway gate added, security door added.

107. 4912 Angeles Vista Blvd Contributor

This is a two-story single-family residence constructed in 1929 in the Spanish Colonial Revival style. It is clad with

National Register of Historic Places Continuation Sheet

View Park Historic District
Name of Property
Los Angeles County, CA
County and State
Name of multiple listing (if applicable)

Saation	number	7	Dogo	17	
Section	number	- /	Page	17	

textured stucco, and capped with a clay tile, combination gable and hipped roof with a medium pitch. The property is moderately sloped and includes a detached two-car garage. Alterations include: driveway gate added.

108. 4913 Angeles Vista Blvd Contributor

This is a one-story single-family residence constructed in 1924 in the Spanish Colonial Revival style. It is clad with textured stucco, and capped with a clay tile, cross-gable and shed roof with a low pitch. Roof features include exposed rafter tails. The property is generally flat and level. Alterations include: no major alterations.

109. 4918 Angeles Vista Blvd Contributor

This is a two-story single-family residence constructed in 1928 in the Spanish Colonial Revival style. It is clad with textured stucco, and capped with a clay tile, cross-gable roof with a medium pitch. Roof features include a tower, and exposed rafter tails. The property is moderately sloped and includes a detached garage. Alterations include: driveway gate added, security window bars.

110. 4923 Angeles Vista Blvd Contributor

This is a two-story single-family residence constructed in 1932 in the Spanish Colonial Revival style. It is clad with textured stucco, and capped with a clay tile, combination gable and hipped roof with a low pitch. Roof features include exposed rafter tails. The property is generally flat and level and includes a detached two-car garage. Alterations include: non-original door.

111. 4924 Angeles Vista Blvd Contributor

This is a one-story single-family residence constructed in 1926 in the Spanish Colonial Revival style. It is clad with textured stucco, and capped with a clay tile, combination gable and flat roof with a medium and flat pitch. The property is on a sloped corner and includes an integral two-car garage. Alterations include: non-original secondary door, perimeter fence added, security gate added to porch, security window bars, some replacement windows, walkway veneered with stone.

112. 4925 Angeles Vista Blvd Contributor

This is a one-story single-family residence constructed in 1930 in the Spanish Colonial Revival style. It is clad with smooth stucco, and capped with a clay tile, combination gable and hipped roof with a low pitch. Roof features include exposed rafter tails, and a tower. The property is generally flat and level and includes a detached two-car garage. Alterations include: driveway gate added, security door added, security window bars.

113. 4931 Angeles Vista Blvd Non-Contributor

This property is a single-family residence built in 1929. It is a Non-Contributor to the View Park Historic District because it has been altered. Alterations include: addition to rear, decorative elements added, driveway gate added, landscape/hardscape altered, porch modified.

114. 4936 Angeles Vista Blvd Contributor

This is a two-story single-family residence constructed in 1937 in the Spanish Colonial Revival style. It is clad with smooth stucco, and capped with a clay tile, combination gable and shed roof with a medium pitch. Roof features include exposed rafter tails. The property is on a sloped corner and includes a detached two-car garage. Alterations include: garage door replaced, non-original door, stucco over original wall finish, walkway altered, ironwork added.

115. 4937 Angeles Vista Blvd Contributor

This is a two-story single-family residence constructed in 1928 in the Spanish Colonial Revival style. It is clad with textured stucco, and capped with a clay tile, combination hipped and flat roof with a low and flat pitch. Roof features include exposed rafter tails, and brackets. The property is moderately sloped and includes a detached two-car garage. Alterations include: driveway gate added, garage door replaced.

National Register of Historic Places Continuation Sheet

View Park Historic District
Name of Property
Los Angeles County, CA
County and State
Name of multiple listing (if applicable)

Section number ___7 Page _18__

116. 4942 Angeles Vista Blvd Non-Contributor

This property is a single-family residence built in 1925. It is a Non-Contributor to the View Park Historic District because it has been altered. Alterations include: completely altered from its original appearance.

117. 4945 Angeles Vista Blvd Contributor

This is a one-story single-family residence constructed in 1942 in the French Revival style. It is clad with smooth stucco and flagstone, and capped with a composition shingle, cross-hipped roof with a steep pitch. Roof features include dormers. The property is generally flat and level and includes a detached two-car garage and porte cochere. Alterations include: driveway gate added, garage door replaced, some replacement windows.

118. 4950 Angeles Vista Blvd Non-Contributor

This property is a single-family residence built in 1938. It is a Non-Contributor to the View Park Historic District because it has been altered. Alterations include: decorative elements added, decorative elements removed, garage door replaced, replacement windows, stucco over original wall finish, windows resized.

119. 4954 Angeles Vista Blvd Contributor

This is a two-story single-family residence constructed in 1925 in the Tudor Revival style. It is clad with textured stucco and half timbering, and capped with a composition shingle, cross gable-on-hip roof with a steep pitch. Roof features include open eaves. The property is moderately sloped and includes a detached two-car garage. Alterations include: driveway gate added, security door added, some replacement windows.

120. 4955 Angeles Vista Blvd Contributor

This is a one-story single-family residence constructed in 1950 in the Traditional Ranch style. It is clad with wood clapboard, wood vertical board and flagstone, and capped with a wood shake, cross-hipped roof with a steep pitch. Roof features include boxed eaves. The property is generally flat and level and includes an integral two-car garage. Alterations include: no major alterations.

121. 4959 Angeles Vista Blvd Contributor

This is a two-story single-family residence constructed in 1929 in the Spanish Colonial Revival style. It is clad with textured stucco, and capped with a clay tile, combination roof with a low pitch. Roof features include exposed purlins, and exposed rafter tails. The property is generally flat and level and includes a detached two-car garage. Alterations include: driveway gate added, windows filled in, security bars added to entry porch, some window panes replaced with stained glass, pergola added over driveway.

122. 4962 Angeles Vista Blvd Non-Contributor

This property is a single-family residence built in 1937 in the Monterey Revival style. It is a Non-Contributor to the View Park Historic District because it has been altered. Alterations include: addition to rear, garage door replaced, replacement windows, security door added.

123. 4965 Angeles Vista Blvd Contributor

This is a one-story single-family residence constructed in 1941 in the Minimal Traditional style. It is clad with textured stucco and wood clapboard, and capped with a composition tile, cross-hipped roof with a low pitch. Roof features include exposed rafter tails. The property is generally flat and level and includes a detached two-car garage and porte cochere. Alterations include: some replacement windows.

124. 5000 Angeles Vista Blvd Non-Contributor

This property is a single-family residence built in 1927. It is a Non-Contributor to the View Park Historic District because it has been altered. Alterations include: completely altered from its original appearance.

National Register of Historic Places Continuation Sheet

View Park Historic District
Name of Property
Los Angeles County, CA
County and State
Name of multiple listing (if applicable)

Section number ___7 Page _19__

125. 5001 Angeles Vista Blvd Contributor

This is a one-story single-family residence constructed in 1925 in the Spanish Colonial Revival style. It is clad with textured stucco, and capped with a clay tile, cross-gable and flat roof with a medium and flat pitch. The property is generally flat and level and includes a detached garage. Alterations include: driveway gate added, landscape/hardscape altered, porch rail added, security door added, some replacement windows, window surrounds replaced.

126. 5008 Angeles Vista Blvd Contributor

This is a one-story single-family residence constructed in 1936 in the Spanish Colonial Revival style. It is clad with textured stucco, and capped with a clay tile, combination gable and hipped roof with a medium pitch. Roof features include exposed rafter tails, and a tower. The property is generally flat and level and includes a detached two-car garage and porte cochere. Alterations include: driveway gate added, landscape/hardscape altered, security door added, security window bars, some replacement windows.

127. 5011 Angeles Vista Blvd Contributor

This is a one-story single-family residence constructed in 1934 in the Spanish Colonial Revival style. It is clad with smooth stucco, and capped with a clay tile, cross-gable roof with a low pitch. Roof features include exposed purlins, and exposed rafter tails. The property is generally flat and level and includes a detached two-car garage and porte cochere. Alterations include: driveway gate added, non-original door, security window bars.

128. 5015 Angeles Vista Blvd Contributor

This is a two-story single-family residence constructed in 1930 in the Spanish Colonial Revival style. It is clad with textured stucco, and capped with a clay tile, combination roof with a medium and flat pitch. Roof features include exposed rafter tails, a tower, and scalloped stucco under eaves. The property is moderately sloped and includes a detached garage. Alterations include: converted garage, driveway expanded, driveway gate added, security window bars.

129. 5020 Angeles Vista Blvd Contributor

This is a one-story single-family residence constructed in 1949 in the Minimal Traditional style. It is clad with smooth stucco and flagstone, and capped with a composition shingle, cross-hipped roof with a medium pitch. The property is generally flat and level and includes a detached two-car garage. Alterations include: decorative elements added, driveway expanded, driveway gate added, security door added, security window bars, wingwall added to driveway.

130. 5021 Angeles Vista Blvd Contributor

This is a two-story single-family residence constructed in 1937 in the Monterey Revival style. It is clad with smooth stucco and wood channel drop siding, and capped with a clay tile, cross-hipped roof with a low pitch. Roof features include exposed rafter tails. The property is generally flat and level and includes an integral two-car garage. Alterations include: security gate added to porch.

131. 5023 Angeles Vista Blvd Contributor

This is a two-story single-family residence constructed in 1924 in the Spanish Colonial Revival style. It is clad with smooth stucco and fieldstone, and capped with a clay tile, front-gable and shed roof with a low pitch. Roof features include an arched wingwall over driveway. The property is moderately sloped and includes a detached garage. Alterations include: driveway gate added, exterior staircase added, carports added.

132. 5027 Angeles Vista Blvd Contributor

This is a two-story single-family residence constructed in 1934 in the Minimal Traditional style. It is clad with textured stucco and wood channel drop siding, and capped with a composition shingle, cross-gable roof with a medium pitch. The property is generally flat and level and includes a detached two-car garage and porte cochere.

National Register of Historic Places Continuation Sheet

View Park Historic District
Name of Property
Los Angeles County, CA
County and State
Name of multiple listing (if applicable)

Section number ___7 Page _20__

Alterations include: driveway gate added, some replacement windows, stucco over original wall finish, transom over door appears to be an alteration.

133. 5028 Angeles Vista Blvd Contributor

This is a two-story single-family residence constructed in 1927 in the Spanish Colonial Revival style. It is clad with smooth stucco, and capped with a composition shingle, cross-gable roof with a medium pitch. Roof features include exposed rafter tails. The property is generally flat and level and includes a detached two-car garage. Alterations include: awning added, driveway gate added, incompatible roofing material, security gate added to porch, security window bars, some replacement windows, iron shutters added.

134. 5037 Angeles Vista Blvd Contributor

This is a two-story single-family residence constructed in 1933 in the Spanish Colonial Revival style. It is clad with smooth stucco, and capped with a clay tile, combination gable and hipped roof with a low pitch. Roof features include exposed rafter tails. The property is generally flat and level and includes a two-car garage. Alterations include: driveway gate added, security door added, security window bars.

135. 5041 Angeles Vista Blvd Contributor

This is a two-story single-family residence constructed in 1946 in the American Colonial Revival style. It is clad with smooth stucco, and capped with a composition shingle, side-gable roof with a medium pitch. Roof features include wall dormers. The property is generally flat and level and includes a porte cochere. Alterations include: some replacement windows, garage door added to porte cochere.

136. 5045 Angeles Vista Blvd Contributor

This is a one-story single-family residence constructed in 1948 in the Minimal Ranch style. It is clad with smooth stucco and wood channel drop siding, and capped with a composition shingle, cross gable-on-hip roof with a medium pitch. Roof features include bargeboards. The property is generally flat and level with a carport. Alterations include: replacement windows.

137. 5049 Angeles Vista Blvd Contributor

This is a two-story single-family residence constructed in 1930 in the Spanish Colonial Revival style. It is clad with textured stucco, and capped with a clay tile, cross-gable roof with a low pitch. Roof features include exposed rafter tails, and a tower. The property is on a sloped corner and includes an integral two-car garage. Alterations include: garage door replaced, security door added, security window bars, some replacement windows.

138. 5100 Angeles Vista Blvd Contributor

This is a two-story single-family residence constructed in 1928 in the Spanish Colonial Revival style. It is clad with smooth stucco, and capped with a clay tile, cross-gable roof with a low pitch. Roof features include exposed rafter tails. The property is on a corner and includes a detached two-car garage. Alterations include: driveway gate added, some replacement windows.

139. 5103 Angeles Vista Blvd Contributor

This is a two-story single-family residence constructed in 1948 in the Spanish Colonial Revival style. It is clad with textured stucco, and capped with a clay tile, combination roof with a low pitch. Roof features include exposed rafter tails. The property is on a sloped corner and includes a detached two-car garage. Alterations include: driveway gate added, security door added, security window bars, some replacement windows, stucco over original wall finish.

140. 5107 Angeles Vista Blvd Contributor

This is a two-story single-family residence constructed in 1947 in the Tudor Revival style. It is clad with smooth stucco, wood channel drop siding and flagstone, and capped with a composition shingle, cross-gable roof with a

National Register of Historic Places Continuation Sheet

View Park Historic District
Name of Property
Los Angeles County, CA
County and State
Name of multiple listing (if applicable)

Section number ___7 Page _21__

steep pitch. The property is generally flat and level and includes a detached two-car garage. Alterations include: driveway gate added, garage door replaced, security window bars.

141. 5108 Angeles Vista Blvd Non-Contributor

This property is a single-family residence built in 1928 in the Spanish Colonial Revival style. It is a Non-Contributor to the View Park Historic District because it has been altered. Alterations include: addition to upper story, driveway gate added, incompatible roofing material, replacement windows, security door added, windows possibly filled in.

142. 5113 Angeles Vista Blvd Contributor

This is a one-story single-family residence constructed in 1950 in the Minimal Ranch style. It is clad with smooth stucco, and capped with a composition shingle, cross-hipped roof with a medium pitch. Roof features include boxed eaves. The property is generally flat and level and includes a porte cochere. Alterations include: driveway gate added, courtyard wall added, driveway replaced with pavers, pergola added over driveway.

143. 5114 Angeles Vista Blvd Contributor

This is a one-story single-family residence constructed in 1950 in the Minimal Ranch style. It is clad with wood clapboard, brick and textured stucco, and capped with a composition shingle, cross-hipped roof with a medium pitch. Roof features include boxed eaves. The property is generally flat and level and includes an integral one-car garage. Alterations include: non-original door, garage added.

144. 5117 Angeles Vista Blvd Contributor

This is a two-story single-family residence constructed in 1924 in the Tudor Revival style. It is clad with textured stucco and half timbering, and capped with a composition shingle, cross clipped-gable roof with a steep pitch. Roof features include open eaves. The property is moderately sloped and includes a detached two-car garage. Alterations include: garage door replaced, landscape/hardscape altered, security door added, security window bars, stucco over original wall finish.

145. 5118 Angeles Vista Blvd Contributor

This is a two-story single-family residence constructed in 1947 in the Spanish Colonial Revival style. It is clad with smooth stucco, and capped with a clay tile, cross-hipped and shed roof with a low pitch. Roof features include exposed rafter tails. The property is generally flat and level and includes a detached two-car garage. Alterations include: garage door replaced, security door added, security window bars, some replacement windows, appears to have had a second story porch which was filled in.

146. 5122 Angeles Vista Blvd Contributor

This is a one-story single-family residence constructed in 1924 in the Spanish Colonial Revival style. It is clad with textured stucco, and capped with a clay tile, cross-gable and shed roof with a medium pitch. Roof features include exposed rafter tails. The property is on a corner and includes a detached two-car garage. Alterations include: awning added, driveway gate added, security window bars, some replacement windows.

147. 5123 Angeles Vista Blvd Non-Contributor

This property is a single-family residence built in 1938 in the Spanish Colonial Revival style. It is a Non-Contributor to the View Park Historic District because it has been altered. Alterations include: driveway gate added, garage door replaced, some replacement windows, stucco over original wall finish, windows resized, possible rooftop addition.

148. 5127 Angeles Vista Blvd Contributor

This is a one-story single-family residence constructed in 1941 in the Spanish Colonial Revival style. It is clad with smooth stucco, and capped with a clay tile, cross-gable roof with a low pitch. Roof features include exposed rafter tails. The property is generally flat and level and includes a detached two-car garage and porte cochere. Alterations include: landscape/hardscape altered, some replacement windows, courtyard wall added.

National Register of Historic Places Continuation Sheet

View Park Historic District
Name of Property
Los Angeles County, CA
County and State
Name of multiple listing (if applicable)

Section number ___7 Page _22__

149. 5128 Angeles Vista Blvd Contributor

This is a one-story single-family residence constructed in 1933 in the Spanish Colonial Revival style. It is clad with textured stucco, and capped with a clay tile, cross-gable and shed roof with a low pitch. Roof features include exposed rafter tails, scalloped bargeboards, and a tower. The property is on a corner and includes a detached two-car garage. Alterations include: security door added, stucco over original wall finish.

150. 5131 Angeles Vista Blvd Contributor

This is a one-story single-family residence constructed in 1941 in the Tudor Revival style. It is clad with textured stucco, brick and half timbering, and capped with a composition shingle, cross-gable roof with a steep pitch. The property is generally flat and level and includes a detached two-car garage. Alterations include: garage door replaced, non-original door, security window bars, some replacement windows.

151. 5132 Angeles Vista Blvd Contributor

This is a one-story single-family residence constructed in 1929 in the Tudor Revival style. It is clad with textured stucco, half timbering, stone, and wood clapboard, and capped with a composition shingle, cross clipped-gable roof with a steep pitch. Roof features include flared eaves, and exposed rafter tails. The property is generally flat and level and includes a detached garage. Alterations include: driveway expanded, driveway gate added, non-original door, some replacement windows, stone veneer over original wall finish, stucco over original wall finish.

152. 5137 Angeles Vista Blvd Contributor

This is a two-story single-family residence constructed in 1931 in the Spanish Colonial Revival style. It is clad with textured stucco, and capped with a clay tile, combination gable and hipped roof with a low pitch. Roof features include exposed rafter tails. The property is moderately sloped and includes a detached two-car garage. Alterations include: driveway gate added, security window bars, some replacement windows.

153. 5138 Angeles Vista Blvd Contributor

This is a one-story single-family residence constructed in 1950 in the Minimal Ranch style. It is clad with smooth stucco, and capped with a composition shingle, cross-hipped roof with a low pitch. Roof features include boxed eaves. The property is generally flat and level and includes a detached two-car garage. Alterations include: driveway gate added, non-original door, security window bars, some replacement windows.

154. 5141 Angeles Vista Blvd Contributor

This is a one-story single-family residence constructed in 1941 in the Minimal Traditional style. It is clad with textured stucco, and capped with a composition shingle, combination gable and hipped roof with a medium pitch. Roof features include dormers. The property is moderately sloped and includes an integral two-car garage. Alterations include: driveway expanded, garage door replaced, some replacement windows, stucco over original wall finish.

155. 5144 Angeles Vista Blvd Contributor

This is a two-story single-family residence constructed in 1931 in the Tudor Revival style. It is clad with brick, smooth stucco and half timbering, and capped with a composition shingle, cross-gable roof with a steep pitch. Roof features include rolled eaves. The property is on a corner and includes a detached three-car garage. Alterations include: security window bars.

156. 5153 Angeles Vista Blvd Contributor

This is a two-story single-family residence constructed in 1929 in the Spanish Colonial Revival style. It is clad with textured stucco, and capped with a clay tile, cross-gable and shed roof with a low pitch. Roof features include exposed rafter tails, and a tower. The property is moderately sloped and includes a detached two-car garage and an integral two-car garage. Alterations include: driveway gate added, some replacement windows, stucco over original wall finish.

National Register of Historic Places Continuation Sheet

View Park Historic District
Name of Property
Los Angeles County, CA
County and State
Name of multiple listing (if applicable)

Section number ___7 Page _23__

157. 5156 Angeles Vista Blvd Contributor

This is a two-story single-family residence constructed in 1940 in the Minimal Traditional style. It is clad with wood channel drop siding, smooth stucco and brick, and capped with a composition shingle, cross-hipped roof with a medium pitch. The property is on a corner and includes a detached two-car garage. Alterations include: some replacement windows.

158. 5157 Angeles Vista Blvd Contributor

This is a one-story single-family residence constructed in 1948 in the Minimal Traditional style with Streamline Moderne elements. It is clad with smooth stucco and brick, and capped with a composition shingle, cross gable-on-hip roof with a medium pitch. Roof features include boxed eaves. The property is moderately sloped and includes an integral one-car garage. Alterations include: driveway expanded.

159. 5164 Angeles Vista Blvd Contributor

This is a one-story single-family residence constructed in 1927 in the Spanish Colonial Revival style. It is clad with textured stucco, and capped with a clay tile, combination roof with a low and flat pitch. Roof features include exposed rafter tails, and exposed purlins. The property is generally flat and level and includes a detached two-car garage. Alterations include: driveway gate added, some replacement windows, stucco over original wall finish, some windows boarded.

160. 5165 Angeles Vista Blvd Contributor

This is a one-story single-family residence constructed in 1937 in the Spanish Colonial Revival style. It is clad with textured stucco, and capped with a clay tile, cross-gable roof with a low pitch. Roof features include exposed rafter tails, exposed purlins, a tower, and scalloped bargeboards. The property is generally flat and level and includes a detached two-car garage and porte cochere. Alterations include: driveway gate added, garage door replaced, some replacement windows, stucco over original wall finish, carport added.

161. 5166 Angeles Vista Blvd Contributor

This is a one-story single-family residence constructed in 1925 in the Spanish Colonial Revival style. It is clad with textured stucco, and capped with a clay tile, cross-gable and flat roof with a medium and flat pitch. Roof features include a tower, and an arched wingwall over driveway. The property is generally flat and level and includes a detached two-car garage. Alterations include: driveway gate added, garage door replaced, non-original door, some replacement windows.

162. 5167 Angeles Vista Blvd Non-Contributor

This property is a single-family residence built in 1949. It is a Non-Contributor to the View Park Historic District because it has been altered. Alterations include: completely altered from its original appearance.

163. 5172 Angeles Vista Blvd Contributor

This is a one-story single-family residence constructed in 1933 in the Spanish Colonial Revival style. It is clad with textured stucco, and capped with a clay tile, cross-gable roof with a medium pitch. Roof features include exposed rafter tails, exposed purlins, and a tower. The property is generally flat and level and includes a detached garage and porte cochere. Alterations include: decorative elements added, driveway gate added, some replacement windows, windows resized, entry courtyard enclosed.

164. 5173 Angeles Vista Blvd Non-Contributor

This property is a single-family residence built in 1937. It is a Non-Contributor to the View Park Historic District because it has been altered. Alterations include: completely altered from its original appearance.

165. 5177 Angeles Vista Blvd

National Register of Historic Places Continuation Sheet

View Park Historic District
Name of Property
Los Angeles County, CA
County and State
Name of multiple listing (if applicable)

Section number ___7 Page _24__

This is a one-story single-family residence constructed in 1925 in the Spanish Colonial Revival style. It is clad with smooth stucco, and capped with a clay tile, cross-gable roof with a medium pitch. The property is moderately sloped and includes an integral one-car garage. Alterations include: driveway expanded, security window bars, some replacement windows.

166. 5178 Angeles Vista Blvd Non-Contributor

This property is a single-family residence built in 1947 in the Minimal Traditional style with Streamline Moderne elements. It is a Non-Contributor to the View Park Historic District because it has been altered. Alterations include: non-original door, security gate added to porch, skylight added, some replacement windows, stucco over original wall finish.

167. 5200 Angeles Vista Blvd Contributor

This is a one-story single-family residence constructed in 1926 in the Spanish Colonial Revival style. It is clad with textured stucco, and capped with a clay tile, cross-gable roof with a low pitch. The property is on a sloped corner and includes a detached two-car garage. Alterations include: garage door replaced, non-original door, replacement windows, walkway altered, windows resized.

168. 5201 Angeles Vista Blvd Contributor

This is a one-story single-family residence constructed in 1927 in the Tudor Revival style. It is clad with smooth stucco and brick, and capped with a composition shingle, cross-gable roof with a steep pitch. Roof features include rolled eaves. The property is moderately sloped and includes a detached two-car garage. Alterations include: brick veneer over original wall finish, driveway gate added, some replacement windows.

169. 5204 Angeles Vista Blvd Contributor

This is a one-story single-family residence constructed in 1926 in the Spanish Colonial Revival style. It is clad with textured stucco, and capped with a clay tile, cross-gable roof with a medium pitch. The property is generally flat and level and includes a detached two-car garage. Alterations include: garage door replaced, security door added, some replacement windows.

170. 5207 Angeles Vista Blvd Non-Contributor

This property is a single-family residence built in 1947 in the Minimal Ranch style. It is a Non-Contributor to the View Park Historic District because it has been altered. Alterations include: driveway gate added, non-original door, some replacement windows, stucco over original wall finish, pergola added to entry courtyard.

171. 5211 Angeles Vista Blvd Non-Contributor

This property is a single-family residence built in 1947 in the Minimal Traditional style. It is a Non-Contributor to the View Park Historic District because it has been altered. Alterations include: driveway gate added, replacement windows, windows resized, vinyl siding added.

172. 5212 Angeles Vista Blvd Non-Contributor

This property is a single-family residence built in 1928 in the Spanish Colonial Revival style. It is a Non-Contributor to the View Park Historic District because it has been altered. Alterations include: driveway gate added, incompatible roofing material, some replacement windows, stucco over original wall finish.

173. 5215 Angeles Vista Blvd Contributor

This is a one-story single-family residence constructed in 1925 in the Spanish Colonial Revival style. It is clad with smooth stucco, and capped with a clay tile and composition shingle, cross-gable roof with a low pitch. The property is generally flat and level and includes a detached two-car garage. Alterations include: garage door replaced, incompatible roofing material, security door added, some replacement windows.

National Register of Historic Places Continuation Sheet

View Park Historic District
Name of Property
Los Angeles County, CA
County and State
Name of multiple listing (if applicable)

Section number ___7 Page _25__

174. 5218 Angeles Vista Blvd Contributor

This is a one-story single-family residence constructed in 1935 in the Minimal Traditional style. It is clad with smooth stucco, wood vertical board, brick, and wood clapboard, and capped with a composition shingle, crossgable roof with a medium pitch. Roof features include exposed rafter tails. The property is generally flat and level and includes a detached two-car garage and porte cochere. Alterations include: driveway gate added, garage door replaced, non-original door, replacement windows.

175. 5221 Angeles Vista Blvd Contributor

This is a one-story single-family residence constructed in 1927 in the French Revival style. It is clad with smooth stucco, and capped with a composition shingle, cross-hipped roof with a steep pitch. Roof features include boxed eaves. The property is generally flat and level and includes a detached garage. Alterations include: replacement windows, security door added, security window bars.

176. 5225 Angeles Vista Blvd Contributor

This is a one-story single-family residence constructed in 1954 in the Minimal Ranch style. It is clad with smooth stucco, vinyl siding, flagstone, and wood vertical board, and capped with a composition shingle, cross-hipped roof with a low pitch. Roof features include boxed eaves. The property is generally flat and level and includes an integral two-car garage. Alterations include: non-original door, replacement windows, window surrounds added, vinyl siding added.

177. 5231 Angeles Vista Blvd Contributor

This is a one-story single-family residence constructed in 1951 in the Minimal Ranch style. It is clad with smooth stucco and brick, and capped with a composition shingle, cross-hipped roof with a low pitch. Roof features include boxed eaves. The property is generally flat and level and includes a detached two-car garage. Alterations include: security door added, some replacement windows.

178. 5234 Angeles Vista Blvd Contributor

This is a one-story single-family residence constructed in 1926 in the Spanish Colonial Revival style. It is clad with textured stucco, and capped with a clay tile, combination roof with a low and flat pitch. Roof features include a parapet wall. The property is on a corner and includes a detached two-car garage. Alterations include: garage door replaced, security door added, security window bars, some replacement windows, window surrounds added.

179. 5237 Angeles Vista Blvd Non-Contributor

This property is a single-family residence built in 1948. It is a Non-Contributor to the View Park Historic District because it has been altered. Alterations include: completely altered from its original appearance.

180. 5240 Angeles Vista Blvd Non-Contributor

This property is a single-family residence built in 1940 in the Minimal Traditional style. It is a Non-Contributor to the View Park Historic District because it has been altered. Alterations include: driveway gate added, entry steps tiled, garage door replaced, non-original door, perimeter fence added, porch rail added, replacement windows, window surrounds added, columns added.

181. 5241 Angeles Vista Blvd Non-Contributor

This property is a single-family residence built in 1951. It is a Non-Contributor to the View Park Historic District because it has been altered. Alterations include: garage door replaced, landscape/hardscape altered, non-original door, some replacement windows, stone veneer over original wall finish, decorative elements added, entry courtyard enclosure added.

182. 5247 Angeles Vista Blvd Contributor

This is a one-story single-family residence constructed in 1949 in the French Revival style. It is clad with textured

National Register of Historic Places Continuation Sheet

View Park Historic District
Name of Property
Los Angeles County, CA
County and State
Name of multiple listing (if applicable)

04:		7	D	00	
Section	number	- /	Page	20	

stucco, and capped with a composition shingle, cross-hipped roof with a medium pitch. Roof features include boxed eaves. The property is generally flat and level and includes an integral two-car garage. Alterations include: addition to rear, driveway expanded, garage door replaced, security door added, security gate added to porch, stucco over original wall finish.

183. 5253 Angeles Vista Blvd Contributor

This is a one-story single-family residence constructed in 1951 in the Mid-Century Modern style. It is clad with smooth stucco, flagstone and wood clapboard, and capped with a rock surface, shed roof with a low pitch. Roof features include boxed eaves, and fascia boards. The property is generally flat and level and includes an integral two-car garage. Alterations include: garage door replaced, security door added.

184. 5259 Angeles Vista Blvd Contributor

This is a one-story single-family residence constructed in 1949 in the Minimal Ranch style. It is clad with smooth stucco and flagstone, and capped with a composition shingle, cross-hipped roof with a low pitch. Roof features include boxed eaves. The property is generally flat and level and includes a detached garage. Alterations include: driveway gate added, non-original door, replacement windows.

185. 5271 Angeles Vista Blvd Contributor

This is a one-story single-family residence constructed in 1950 in the Mid-Century Modern style. It is clad with smooth stucco and wood vertical board, and capped with a rolled asphalt, shed roof with a low pitch. Roof features include wide, boxed eaves, and fascia boards. The property is on a sloped corner and includes a detached two-car garage. Alterations include: security door added, security window bars, some replacement windows.

186. 5303 Angeles Vista Blvd Contributor

This is a one-story single-family residence constructed in 1957 in the Mid-Century Modern style. It is clad with wood vertical board, fieldstone and textured stucco, and capped with a rolled asphalt, combination roof with a low and flat pitch. Roof features include exposed beams, canted fascia boards, and wide, boxed eaves. The property is on a sloped corner and includes a detached two-car garage. Alterations include: garage door replaced, perimeter fence added, security door added, security window bars.

187. 5311 Angeles Vista Blvd Contributor

This is a one-story single-family residence constructed in 1948 in the Minimal Traditional style. It is clad with textured stucco, fieldstone and flagstone, and capped with a composition shingle, combination gable and hipped roof with a medium pitch. Roof features include boxed eaves. The property is moderately sloped and includes a detached two-car garage. Alterations include: driveway gate added, entry steps tiled, replacement windows, security door added, security window bars.

National Register of Historic Places Continuation Sheet

View Park Historic District
Name of Property
Los Angeles County, CA
County and State
Name of multiple listing (if applicable)

Section number ___7 Page _27__

Athenian Way

188. 4040 Athenian Way

Contributor

This is a one-story single-family residence constructed in 1956 in the Traditional Ranch style. It is clad with board and batten, fieldstone and smooth stucco, and capped with a wood shake, side-gable roof with a medium pitch. Roof features include wall dormers. The property is moderately sloped and includes an integral two-car garage. Alterations include: some replacement windows.

189. 4046 Athenian Way

Contributor

This is a split level single-family residence constructed in 1954 in the Traditional Ranch style. It is clad with wood clapboard, fieldstone and smooth stucco, and capped with a wood shake, cross-gable roof with a medium pitch. Roof features include exposed rafter tails, and scalloped bargeboards. The property is moderately sloped and includes an integral two-car garage. Alterations include: no major alterations.

190. 4047 Athenian Way

Contributor

This is a one-story single-family residence constructed in 1956 in the Contemporary Ranch style. It is clad with smooth stucco, flagstone and wood vertical board, and capped with a composition shingle, cross-hipped roof with a medium pitch. Roof features include boxed eaves. The property is on a sloped corner and includes an integral two-car garage. Alterations include: garage door replaced, non-original door, replacement windows.

191. 4054 Athenian Way

Contributor

This is a split level single-family residence constructed in 1955 in the Traditional Ranch style. It is clad with wood clapboard, brick and smooth stucco, and capped with a composition shingle, cross-gable roof with a medium pitch. Roof features include scalloped bargeboards, and open eaves. The property is moderately sloped and includes an integral two-car garage. Alterations include: garage door replaced, non-original door, replacement windows, security gate added to porch, security window bars.

192. 4057 Athenian Way

Contributor

This is a one-story single-family residence constructed in 1956 in the Contemporary Ranch style. It is clad with textured stucco, smooth stucco and fieldstone, and capped with a composition shingle, cross-hipped roof with a medium pitch. Roof features include boxed eaves, and canted fascia boards. The property is moderately sloped and includes an integral three-car garage. Alterations include: garage door replaced, replacement windows.

193. 4064 Athenian Way

Contributor

This is a one-story single-family residence constructed in 1956 in the Traditional Ranch style. It is clad with board and batten, smooth stucco and brick, and capped with a composition shake, cross-gable roof with a medium pitch. Roof features include exposed purlins, a dovecote, and exposed rafter tails. The property is moderately sloped and includes an integral two-car garage. Alterations include: garage door replaced, replacement windows, security gate added to porch.

194. 4069 Athenian Way

Contributor

This is a one-story single-family residence constructed in 1954 in the Traditional Ranch style. It is clad with wood clapboard, board and batten and brick, and capped with a wood shake, cross-gable roof with a medium pitch. Roof features include exposed purlins, exposed rafter tails, and bargeboards. The property is moderately sloped and includes an integral two-car garage. Alterations include: no major alterations, decorative elements removed from garage door.

195. 4070 Athenian Way

Contributor

This is a one-story single-family residence constructed in 1955 in the Traditional Ranch style. It is clad with wood clapboard, flagstone and smooth stucco, and capped with a composition shingle, cross gable-on-hip roof with a

National Register of Historic Places Continuation Sheet

View Park Historic District
Name of Property
Los Angeles County, CA
County and State
Name of multiple listing (if applicable)

Section number ___7 Page _28__

medium pitch. Roof features include wide, boxed eaves. The property is moderately sloped and includes an integral two-car garage. Alterations include: garage door replaced.

196. 4079 Athenian Way Contributor

This is a one-story single-family residence constructed in 1954 in the American Colonial Ranch style. It is clad with board and batten, brick and smooth stucco, and capped with a composition shake, combination gable and hipped roof with a medium pitch. Roof features include boxed eaves, and a decorative roof vent. The property is generally flat and level and includes an integral two-car garage. Alterations include: garage door replaced, landscape/hardscape altered, non-original door, some replacement windows.

197. 4080 Athenian Way Contributor

This is a one-story single-family residence constructed in 1956 in the Contemporary Ranch style. It is clad with smooth stucco, and capped with a composition shingle, cross-hipped roof with a medium pitch. Roof features include wide, boxed eaves. The property is generally flat and level and includes an integral two-car garage. Alterations include: garage door replaced.

198. 4087 Athenian Way Contributor

This is a one-story single-family residence constructed in 1957 in the Oriental Ranch style. It is clad with smooth stucco and flagstone, and capped with a composition shingle, cross-hipped roof with a medium pitch. Roof features include wide, boxed eaves, and flared eaves. The property is moderately sloped and includes an integral three-car garage. Alterations include: garage door replaced, solar panels added.

199. 4088 Athenian Way Contributor

This is a one-story single-family residence constructed in 1956 in the Contemporary Ranch style. It is clad with board and batten, fieldstone and smooth stucco, and capped with a composition shingle, cross-hipped roof with a low pitch. Roof features include wide, boxed eaves, and canted fascia boards. The property is generally flat and level and includes an integral two-car garage. Alterations include: garage door replaced, non-original door.

200. 4094 Athenian Way Contributor

This is a one-story single-family residence constructed in 1956 in the Traditional Ranch style. It is clad with board and batten, smooth stucco, brick and wood clapboard, and capped with a composition shingle, cross gable-on-hip roof with a medium pitch. Roof features include wide, open eaves, and canted fascia boards. The property is generally flat and level and includes an integral two-car garage. Alterations include: garage door replaced.

201. 4095 Athenian Way Contributor

This is a one-story single-family residence constructed in 1956 in the Contemporary Ranch style. It is clad with board and batten and wood board, and capped with a wood shake, combination gable and hipped roof with a low pitch. Roof features include wide, boxed eaves, and canted fascia boards. The property is moderately sloped and includes an integral two-car garage. Alterations include: no major alterations.

202. 4104 Athenian Way Contributor

This is a one-story single-family residence constructed in 1955 in the Contemporary Ranch style. It is clad with board and batten, wood clapboard, brick and smooth stucco, and capped with a composition tile, gable-on-hip roof with a medium pitch. Roof features include canted fascia boards, and boxed eaves. The property is generally flat and level and includes an integral two-car garage. Alterations include: garage door replaced, incompatible roofing material, non-original door, security gate added to porch.

203. 4110 Athenian Way Non-Contributor

This property is a public utility site. It is a Non-Contributor to the View Park Historic District because it is a public

National Register of Historic Places Continuation Sheet

View Park Historic District
Name of Property
Los Angeles County, CA
County and State
Name of multiple listing (if applicable)

Section number <u>7</u>	Page <u>29</u>	
-------------------------	----------------	--

utility property.

204. 4110 Athenian Way

Contributor

This is a one-story single-family residence constructed in 1956 in the Contemporary Ranch style. It is clad with textured stucco and fieldstone, and capped with a composition shingle, cross gable-on-hip roof with a low pitch. Roof features include open eaves, and canted fascia boards. The property is generally flat and level and includes an integral two-car garage. Alterations include: garage door replaced, non-original door, some replacement windows.

205. 4116 Athenian Way

Non-Contributor

This property is a single-family residence built c. 2010s. It is a Non-Contributor to the View Park Historic District because it was constructed outside the period of significance.

National Register of Historic Places Continuation Sheet

View Park Historic District
Name of Property
Los Angeles County, CA
County and State
Name of multiple listing (if applicable)

Section number ___7 Page _30__

Aureola Boulevard

206. 3600 Aureola Blvd

Contributor

This is a two-story single-family residence constructed in 1935 in the Mediterranean Revival style. It is clad with smooth stucco, and capped with a clay tile, combination gable and hipped roof with a medium pitch. Roof features include exposed rafter tails, and exposed purlins. The property is on a steeply sloped corner and includes an integral two-car garage. Alterations include: garage door replaced, some replacement windows, exposed rafter tails removed over garage.

207. 3610 Aureola Blvd

Contributor

This is a two-story single-family residence constructed in 1939 in the Minimal Traditional style. It is clad with textured stucco, and capped with a clay tile, cross-hipped roof with a low pitch. Roof features include exposed rafter tails. The property is steeply sloped and includes an integral two-car garage. Alterations include: security door added, security window bars.

208. 3618 Aureola Blvd

Contributor

This is a two-story single-family residence constructed in 1932 in the Minimal Traditional style. It is clad with smooth stucco and wood vertical board, and capped with a composition shingle, combination roof with a low pitch. Roof features include exposed rafter tails. The property is steeply sloped and includes an integral two-car garage. Alterations include: cladding added to entry steps and porch.

209. 3627 Aureola Blvd

Contributor

This is a two-story single-family residence constructed in 1934 in the Spanish Colonial Revival style. It is clad with smooth stucco and wood vertical board, and capped with a clay tile, cross-hipped roof with a low pitch. Roof features include exposed rafter tails. The property is steeply sloped and includes an integral four-car garage. Alterations include: porch rail added.

210. 3628 Aureola Blvd

Contributor

This is a two-story single-family residence constructed in 1933 in the Minimal Traditional style. It is clad with smooth stucco and wood clapboard, and capped with a composition shingle, combination roof with a medium pitch. Roof features include exposed rafter tails. The property is steeply sloped and includes an integral two-car garage. Alterations include: garage door replaced, some replacement windows, window resized on secondary façade, window surrounds added, possible addition to rear.

211. 3632 Aureola Blvd

Contributor

This is a two-story single-family residence constructed in 1933 in the Spanish Colonial Revival style. It is clad with textured stucco, and capped with a clay tile, combination roof with a low pitch. The property is moderately sloped and includes a detached two-car garage. Alterations include: security window bars, metal canopy added to balcony.

212. 3635 Aureola Blvd

Contributor

This is a two-story single-family residence constructed in 1937 in the Minimal Traditional style. It is clad with textured stucco and wood clapboard, and capped with a composition shingle, cross-hipped roof with a low pitch. Roof features include exposed rafter tails. The property is moderately sloped and includes a detached garage. Alterations include: addition to rear, driveway gate added.

213. 3638 Aureola Blvd

Contributor

This is a two-story single-family residence constructed in 1930 in the Spanish Colonial Revival style. It is clad with smooth stucco and textured stucco, and capped with a clay tile, combination roof with a medium pitch. Roof features include exposed rafter tails. The property is moderately sloped and includes a detached two-car garage.

OMB No. 1024-0018

United States Department of the Interior National Park Service

National Register of Historic Places Continuation Sheet

View Park Historic District
Name of Property
Los Angeles County, CA
County and State
Name of multiple listing (if applicable)

Section number 7 Page 31

Alterations include: addition to rear, garage door replaced.

214. 3639 Aureola Blvd

Contributor

This is a two-story single-family residence constructed in 1935 in the Spanish Colonial Revival style. It is clad with textured stucco, and capped with a clay tile, combination roof with a low pitch. Roof features include exposed rafter tails. The property is moderately sloped and includes a detached two-car garage. Alterations include: addition to rear, driveway gate added, security door added.

215. 3644 Aureola Blvd

Contributor

This is a one-story single-family residence constructed in 1939 in the Minimal Traditional style. It is clad with textured stucco, and capped with a composition shingle, cross-hipped roof with a steep pitch. Roof features include dormers. The property is moderately sloped and includes an integral two-car garage. Alterations include: garage door replaced, non-original door.

216. 3647 Aureola Blvd

Contributor

This is a one-story single-family residence constructed in 1953 in the Contemporary Ranch style. It is clad with smooth stucco and stone, and capped with a composition shingle, side-gable roof with a low pitch. The property is moderately sloped and includes an integral two-car garage. Alterations include: garage door replaced, non-original door, perimeter fence added, decorative window surrounds added.

217. 3650 Aureola Blvd

Contributor

This is a two-story single-family residence constructed in 1935 in the Spanish Colonial Revival style. It is clad with smooth stucco, and capped with a clay tile, combination roof with a medium pitch. Roof features include exposed purlins and rafter tails, and scalloped bargeboards. The property is moderately sloped and includes an integral garage. Alterations include: security window bars.

218. 3653 Aureola Blvd

Contributor

This is a two-story single-family residence constructed in 1951 in the Contemporary Ranch style. It is clad with smooth stucco and brick, and capped with a composition shingle, combination roof with a medium pitch. Roof features include wide, boxed eaves, and a pierced roof at the entry. The property is moderately sloped and includes an integral two-car garage. Alterations include: garage door replaced, non-original door.

219. 3659 Aureola Blvd

Contributor

This is a two-story single-family residence constructed in 1935 in the Spanish Colonial Revival style. It is clad with textured stucco, and capped with a clay tile, combination roof with a low pitch. Roof features include exposed rafter tails, and a cupola. The property is moderately sloped and includes an integral two-car garage. Alterations include: gutters and decorative gutter brackets added.

220. 3660 Aureola Blvd

Contributor

This is a two-story single-family residence constructed in 1928 in the Spanish Colonial Revival style. It is clad with textured stucco, and capped with a clay tile, combination roof with a medium pitch. Roof features include a tower, and exposed rafter tails. The property is generally flat and level and includes a detached three-car garage. Alterations include: driveway gate added, security window bars, some replacement windows, replacement of a secondary door. The residence was constructed by builder John McLean and Son.

221. 3665 Aureola Blvd

Contributor

This is a two-story single-family residence constructed in 1936 in the Spanish Colonial Revival style. It is clad with textured stucco, and capped with a clay tile, cross-gable roof with a medium pitch. Roof features include clay tile coping. The property is moderately sloped and includes an integral two-car garage. Alterations include: garage door replaced, entry path re-clad.

National Register of Historic Places Continuation Sheet

View Park Historic District
Name of Property
Los Angeles County, CA
County and State
Name of multiple listing (if applicable)

Section number ___7 Page _32__

222. 3666 Aureola Blvd Contributor

This is a two-story single-family residence constructed in 1929 in the Spanish Colonial Revival style. It is clad with smooth stucco, and capped with a clay tile, cross-hipped roof with a low pitch. Roof features include a tower, and exposed rafter tails. The property is on a corner and includes an integral two-car garage. Alterations include: garage door replaced, some replacement windows, replacement of balcony balustrades, sleeping porch infilled during period of significance.

223. 3671 Aureola Blvd Contributor

This is a two-story single-family residence constructed in 1936 in the Spanish Colonial Revival style. It is clad with smooth stucco, and capped with a clay tile, cross-gable roof with a medium pitch. The property is generally flat and level and includes an integral two-car garage. Alterations include: no major alterations.

224. 3675 Aureola Blvd Contributor

This is a two-story single-family residence constructed in 1929 in the Spanish Colonial Revival style. It is clad with textured stucco, and capped with a clay tile, cross-gable roof with a medium pitch. Roof features include a tower, exposed rafter tails, and an arched wingwall over driveway. The property is generally flat and level with a garage at the rear. Alterations include: landscape/hardscape altered, screen door added.

225. 3683 Aureola Blvd Contributor

This is a two-story single-family residence constructed in 1939 in the Minimal Traditional style. It is clad with smooth stucco, wood channel drop siding and brick, and capped with a composition shingle, hipped roof with a low pitch. Roof features include boxed eaves. The property is generally flat and level and includes a detached garage. Alterations include: driveway gate added, some replacement windows.

226. 3691 Aureola Blvd Contributor

This is a two-story single-family residence constructed in 1937 in the Spanish Colonial Revival style. It is clad with textured stucco, and capped with a clay tile, cross-hipped roof with a medium pitch. Roof features include exposed rafter tails. The property is on a sloped corner and includes an integral two-car garage. Alterations include: decorative elements added, entry steps veneered with brick, garage door replaced, replacement windows, windows resized, railing added to walkway steps.

227. 3696 Aureola Blvd Contributor

This is a two-story single-family residence constructed in 1947 in the American Colonial Revival style. It is clad with smooth stucco, wood channel drop siding and brick, and capped with a composition shingle, cross-gable and flat roof with a medium pitch. Roof features include boxed eaves, and wall dormers. The property is on a moderately sloped corner and includes an integral two-car garage. Alterations include: garage door replaced, some replacement windows.

National Register of Historic Places Continuation Sheet

View Park Historic District
Name of Property
Los Angeles County, CA
County and State
Name of multiple listing (if applicable)

Section number ___7 Page _33__

Brynhurst Avenue

228. 4601 Brynhurst Ave

Contributor

This is a one-story single-family residence constructed in 1926 in the Tudor Revival style. It is clad with smooth stucco and brick, and capped with a composition shingle, cross clipped-gable roof with a steep pitch. The property is on a corner. Alterations include: addition to side elevation, driveway gate added, some replacement windows, garage converted.

229. 4605 Brynhurst Ave

Contributor

This is a one-story single-family residence constructed in 1926 in the Spanish Colonial Revival style. It is clad with smooth stucco, and capped with a clay tile, combination roof with a medium pitch. Roof features include a stepped parapet, and an arched wingwall over driveway. The property is generally flat and level and includes a detached two-car garage and porte cochere. Alterations include: driveway gate added.

230. 4611 Brynhurst Ave

Contributor

This is a one-story single-family residence constructed in 1925 in the Tudor Revival style. It is clad with textured stucco, and capped with a composition shingle, cross-gable roof with a steep pitch. Roof features include flared eaves. The property is generally flat and level and includes a detached two-car garage. Alterations include: awning added, driveway gate added, stucco over original wall finish.

231. 4614 Brynhurst Ave

Contributor

This is a one-story single-family residence constructed in 1926 in the Spanish Colonial Revival style. It is clad with textured stucco and flagstone, and capped with a clay tile, combination roof with a medium and flat pitch. Roof features include a tower. The property is generally flat and level and includes a detached two-car garage. Alterations include: awning added, driveway gate added, landscape/hardscape altered, some replacement windows.

232. 4615 Brynhurst Ave

Contributor

This is a one-story single-family residence constructed in 1927 in the Spanish Colonial Revival style. It is clad with textured stucco, and capped with a clay tile, combination roof with a medium pitch. The property is generally flat and level and includes a detached two-car garage. Alterations include: awning added, driveway gate added, security window bars.

233. 4620 Brynhurst Ave

Non-Contributor

This property is a single-family residence built in 1925. It is a Non-Contributor to the View Park Historic District because it has been altered. Alterations include: decorative elements added, driveway gate added, garage door replaced, modified porch, security door added, some replacement windows, second story porch enclosed on façade.

234. 4621 Brynhurst Ave

Contributor

This is a one-story single-family residence constructed in 1925 in the Spanish Colonial Revival style. It is clad with textured stucco, and capped with a clay tile, combination roof with a medium pitch. The property is generally flat and level and includes a detached two-car garage. Alterations include: decorative elements added, driveway gate added, garage door replaced, replacement windows, security door added, security window bars.

235. 4625 Brynhurst Ave

Contributor

This is a two-story single-family residence constructed in 1925 in the Spanish Colonial Revival style. It is clad with smooth stucco, and capped with a clay tile, combination roof with a medium pitch. Roof features include exposed rafter tails, and an arched wingwall over driveway. The property is generally flat and level and includes a detached two-car garage. Alterations include: driveway gate added, security window bars, second story addition dating to

National Register of Historic Places Continuation Sheet

View Park Historic District
Name of Property
Los Angeles County, CA
County and State
Name of multiple listing (if applicable)

Section number ___7 Page _34__

period of significance.

236. 4626 Brynhurst Ave

Non-Contributor

This property is a single-family residence built in 1925. It is a Non-Contributor to the View Park Historic District because it has been altered. Alterations include: addition to upper story, landscape/hardscape altered, modified porch, security door added, security window bars, some replacement windows.

237. 4630 Brynhurst Ave Non-Contributor

This property is a single-family residence built in 1925. It is a Non-Contributor to the View Park Historic District because it has been altered. Alterations include: addition to rear, addition to upper story, driveway gate added, modified porch, replacement windows, security door added, security window bars, windows resized.

238. 4631 Brynhurst Ave Non-Contributor

This property is a single-family residence built c1953. It is a Non-Contributor to the View Park Historic District because it has been altered. Alterations include: completely altered from its original appearance.

239. 4635 Brynhurst Ave Contributor

This is a one-story single-family residence constructed in 1930 in the Tudor Revival style. It is clad with smooth stucco, and capped with a composition shingle, cross-gable roof with a steep pitch. The property is moderately sloped and includes a detached two-car garage. Alterations include: garage door replaced, windows resized.

240. 4641 Brynhurst Ave Contributor

This is a one-story single-family residence constructed in 1925 in the Spanish Colonial Revival style. It is clad with textured stucco, and capped with a clay tile, combination roof with a medium pitch. The property is moderately sloped and includes a detached one-car garage. Alterations include: no major alterations.

241. 4700 Brynhurst Ave Non-Contributor

This property is a single-family residence built in 1925 in the French Revival style. It is a Non-Contributor to the View Park Historic District because it has been altered. Alterations include: driveway gate added, replacement windows, security door added, stucco over original wall finish, windows resized.

242. 4701 Brynhurst Ave Contributor

This is a one-story single-family residence constructed in 1925 in the Spanish Colonial Revival style. It is clad with textured stucco, and capped with a clay tile, combination roof with a medium pitch. The property is moderately sloped and includes a detached one-car garage. Alterations include: awning added, landscape/hardscape altered, non-original door, security window bars, some replacement windows, entry tiled, possible rear addition.

243. 4704 Brynhurst Ave Non-Contributor

This property is a single-family residence built in 1925. It is a Non-Contributor to the View Park Historic District because it has been altered. Alterations include: completely altered from its original appearance.

244. 4705 Brynhurst Ave Contributor

This is a one-story single-family residence constructed in 1925 in the Tudor Revival style. It is clad with textured stucco and half timbering, and capped with a composition shingle, cross-gable roof with a steep pitch. The property is moderately sloped and includes a detached one-car garage. Alterations include: some replacement windows, stucco over original wall finish.

245. 4710 Brynhurst Ave Non-Contributor

This property is a single-family residence built in 1925 in the Spanish Colonial Revival style. It is a Non-Contributor

National Register of Historic Places Continuation Sheet

View Park Historic District
Name of Property
Los Angeles County, CA
County and State
Name of multiple listing (if applicable)

Section number ___7 Page _35__

to the View Park Historic District because it has been altered. Alterations include: driveway gate added, nonoriginal door, porch rail added, replacement windows, roof tiles painted.

246. 4711 Brynhurst Ave Contributor

This is a one-story single-family residence constructed in 1925 in the Spanish Colonial Revival style. It is clad with textured stucco, and capped with a clay tile, combination roof with a medium pitch. The property is moderately sloped and includes a detached two-car garage. Alterations include: driveway gate added, security door added, security window bars, some replacement windows, addition to garage.

247. 4714 Brynhurst Ave Contributor

This is a one-story single-family residence constructed in 1925 in the Spanish Colonial Revival style. It is clad with textured stucco, and capped with a clay tile, combination roof with a medium and flat pitch. The property is generally flat and level and includes a detached two-car garage. Alterations include: awning added, driveway gate added, garage door replaced, security door added, security window bars, rail added to walkway.

248. 4715 Brynhurst Ave Contributor

This is a one-story single-family residence constructed in 1925 in the Spanish Colonial Revival style. It is clad with smooth stucco, and capped with a clay tile, combination roof with a medium pitch. The property is moderately sloped and includes an integral two-car garage. Alterations include: garage door replaced, security window bars, some window surrounds possibly altered.

249. 4720 Brynhurst Ave Contributor

This is a one-story single-family residence constructed in 1925 in the Tudor Revival style. It is clad with textured stucco, and capped with a composition shingle, combination roof with a steep and flat pitch. The property is generally flat and level and includes a detached two-car garage. Alterations include: addition to rear, driveway gate added.

250. 4721 Brynhurst Ave Contributor

This is a one-story single-family residence constructed in 1925 in the Tudor Revival style. It is clad with textured stucco, and capped with a composition shingle, combination roof with a medium pitch. The property is moderately sloped and includes an integral one-car garage. Alterations include: garage door replaced, security door added, security window bars.

251. 4725 Brynhurst Ave Contributor

This is a one-story single-family residence constructed in 1925 in the Spanish Colonial Revival style. It is clad with textured stucco, and capped with a clay tile, combination roof with a medium pitch. Roof features include exposed rafter tails. The property is moderately sloped and includes an integral two-car garage. Alterations include: garage door replaced, some replacement windows, second story porch enclosed on façade.

252. 4726 Brynhurst Ave Contributor

This is a one-story single-family residence constructed in 1928 in the Spanish Colonial Revival style. It is clad with smooth stucco, and capped with a clay tile, combination roof with a medium pitch. Roof features include a tower, and an arched wingwall over driveway. The property is generally flat and level. Alterations include: replacement windows, security door added, window surrounds added.

253. 4730 Brynhurst Ave Contributor

This is a one-story single-family residence constructed in 1925 in the Spanish Colonial Revival style. It is clad with smooth stucco, and capped with a clay tile, cross-hipped roof with a medium pitch. Roof features include boxed eaves. The property is on a corner and includes an integral two-car garage. Alterations include: security door added, some replacement windows.

National Register of Historic Places Continuation Sheet

View Park Historic District
Name of Property
Los Angeles County, CA
County and State
-
Name of multiple listing (if applicable)

	Section numb	er 7	Page	36
--	--------------	------	------	----

254. 4731 Brynhurst Ave Non-Contributor

This property is a single-family residence built in 1925. It is a Non-Contributor to the View Park Historic District because it has been altered. Alterations include: garage door replaced, landscape/hardscape altered, replacement windows, security door added, driveway repaved.

National Register of Historic Places Continuation Sheet

View Park Historic District
Name of Property
Los Angeles County, CA
County and State
Name of multiple listing (if applicable)

Section number ___7 Page _37__

Chanson Drive

255. 3804 Chanson Dr

Contributor

This is a one-story single-family residence constructed in 1947 in the Minimal Traditional style. It is clad with smooth stucco and wood channel drop siding, and capped with a composition shingle, cross-hipped roof with a medium pitch. Roof features include boxed eaves. The property is on a sloped corner and includes an integral two-car garage. Alterations include: garage door replaced, security door added, security window bars, entry tiled.

256. 3807 Chanson Dr

Contributor

This is a one-story single-family residence constructed in 1937 in the Minimal Traditional style. It is clad with smooth stucco, and capped with a composition shingle, cross-gable roof with a medium pitch. Roof features include exposed rafter tails. The property is moderately sloped and includes an integral two-car garage. Alterations include: garage door replaced, replacement windows, security door added, security window bars.

257. 3815 Chanson Dr

Non-Contributor

This property is a single-family residence built in 1949 in the Minimal Traditional style. It is a Non-Contributor to the View Park Historic District because it has been altered. Alterations include: decorative elements added, garage door replaced, replacement windows, stucco over original wall finish.

258. 3818 Chanson Dr

Contributor

This is a split level single-family residence constructed in 1936 in the Minimal Traditional style. It is clad with smooth stucco and board and batten, and capped with a wood shingle, combination gable and hipped roof with a low pitch. The property is moderately sloped and includes an integral two-car garage. Alterations include: no major alterations.

259, 3819 Chanson Dr

Contributor

This is a one-story single-family residence constructed in 1937 in the Minimal Traditional style. It is clad with textured stucco, and capped with a composition shingle, combination gable and hipped roof with a medium pitch. Roof features include exposed rafter tails. The property is steeply sloped and includes an integral two-car garage. Alterations include: garage door replaced, security door added, some replacement windows, rail added to walkway and porch.

260. 3824 Chanson Dr

Non-Contributor

This property is a single-family residence built in 1936 in the Minimal Traditional style. It is a Non-Contributor to the View Park Historic District because it has been altered. Alterations include: addition to side elevation, garage door replaced, landscape/hardscape altered, replacement windows.

261. 3832 Chanson Dr

Contributor

This is a two-story single-family residence constructed in 1937 in the Monterey Revival style. It is clad with textured stucco and brick, and capped with a clay tile, cross-hipped roof with a medium pitch. Roof features include exposed rafter tails. The property is moderately sloped and includes a detached two-car garage. Alterations include: brick veneer over original wall finish, driveway gate added, garage door replaced, security door added, security window bars, some replacement windows, balcony enclosed.

262. 3833 Chanson Dr

Non-Contributor

This property is a single-family residence built in 1939. It is a Non-Contributor to the View Park Historic District because it has been altered. Alterations include: completely altered from its original appearance.

263. 3838 Chanson Dr

Contributor

National Register of Historic Places Continuation Sheet

View Park Historic District
Name of Property
Los Angeles County, CA
County and State
Name of multiple listing (if applicable)

O		_	D	~~	
Section	number	- /	Page	38	

This is a two-story single-family residence constructed in 1937 in the Mediterranean Revival style. It is clad with smooth stucco, and capped with a clay tile, combination hipped and shed roof with a low pitch. Roof features include exposed rafter tails. The property is generally flat and level and includes an integral two-car garage. Alterations include: driveway expanded.

264. 3839 Chanson Dr Contributor

This is a one-story single-family residence constructed in 1935 in the Spanish Colonial Revival style. It is clad with textured stucco and flagstone, and capped with a clay tile, cross-gable roof with a medium pitch. Roof features include exposed rafter tails. The property is on a sloped corner and includes a detached two-car garage. Alterations include: garage door replaced, non-original door, replacement windows.

265. 3846 Chanson Dr Contributor

This is a two-story single-family residence constructed in 1937 in the Spanish Colonial Revival style. It is clad with textured stucco, and capped with a clay tile, cross-hipped roof with a low pitch. Roof features include exposed rafter tails. The property is moderately sloped and includes a detached two-car garage. Alterations include: garage door replaced.

266. 3852 Chanson Dr Contributor

This is a one-story single-family residence constructed in 1941 in the Minimal Traditional style. It is clad with textured stucco and flagstone, and capped with a composition shingle, cross-hipped roof with a low pitch. The property is moderately sloped and includes a detached two-car garage. Alterations include: security window bars, side porch enclosed during period of significance.

267. 3860 Chanson Dr Contributor

This is a one-story single-family residence constructed in 1948 in the Minimal Traditional style. It is clad with textured stucco and brick, and capped with a composition shingle, cross-hipped roof with a low pitch. Roof features include boxed eaves. The property is on a sloped corner. Alterations include: converted garage, security door added, security window bars, stucco over original wall finish.

National Register of Historic Places Continuation Sheet

View Park Historic District
Name of Property
Los Angeles County, CA
County and State
Name of multiple listing (if applicable)

Section number <u>7</u> Page <u>39</u>

Chesley Avenue

268. 4915 Chesley Ave

Non-Contributor

This property is a single-family residence built in 1950. It is a Non-Contributor to the View Park Historic District because it has been altered. Alterations include: garage door replaced, landscape/hardscape altered, non-original door, replacement windows.

269. 4921 Chesley Ave

Contributor

This is a one-story single-family residence constructed in 1950 in the Minimal Traditional style. It is clad with smooth stucco and flagstone, and capped with a composition shingle, cross-hipped roof with a low pitch. Roof features include boxed eaves. The property is generally flat and level and includes a detached two-car garage. Alterations include: driveway gate added, non-original door, some replacement windows.

270. 4925 Chesley Ave

Contributor

This is a one-story single-family residence constructed in 1925 in the Spanish Colonial Revival style. It is clad with smooth stucco, and capped with a composition shingle, combination roof with a medium pitch. Roof features include a tower. The property is generally flat and level and includes a detached three-car garage. Alterations include: security door added, security window bars, some replacement windows.

271. 4929 Chesley Ave

Contributor

This is a one-story single-family residence constructed in 1938 in the Spanish Colonial Revival style. It is clad with textured stucco, and capped with a composition shingle, combination roof with a medium pitch. Roof features include a tower. The property is moderately sloped. Alterations include: driveway gate added, garage door replaced, security door added, some replacement windows.

272. 4930 Chesley Ave

Contributor

This is a one-story single-family residence constructed in 1925 in the Spanish Colonial Revival style. It is clad with smooth stucco and fieldstone, and capped with a clay tile, flat roof with a flat pitch. The property is on a corner and includes a detached two-car garage. Alterations include: awning added, security door added, some replacement windows, stone veneer over original wall finish, walkway altered, security screens added, addition to garage, mechanical equipment on roof added.

273. 4935 Chesley Ave

Non-Contributor

This property is a single-family residence built in 1927. It is a Non-Contributor to the View Park Historic District because it has been altered. Alterations include: driveway gate added, non-original door, replacement windows, security door added, security window bars, stucco over original wall finish, addition to façade.

274. 5005 Chesley Ave

Non-Contributor

This property is a single-family residence built in 1926 in the Spanish Colonial Revival style. It is a Non-Contributor to the View Park Historic District because it has been altered. Alterations include: awning added, driveway gate added, garage door replaced, modified porch, replacement windows.

275. 5008 Chesley Ave

Contributor

This is a one-story single-family residence constructed in 1939 in the Minimal Traditional style. It is clad with textured stucco and brick, and capped with a composition shingle, combination gable and hipped roof with a medium pitch. Roof features include boxed eaves. The property is on a corner and includes an integral two-car garage. Alterations include: security window bars, security screens added.

National Register of Historic Places Continuation Sheet

View Park Historic District
Name of Property
Los Angeles County, CA
County and State
Name of multiple listing (if applicable)

0 1!		_	D	40	
Section	number	- /	Page	40	

This property is a single-family residence built in 1938. It is a Non-Contributor to the View Park Historic District because it has been altered. Alterations include: driveway gate added, garage door replaced, modified porch, replacement windows, security window bars, incompatible cladding above entry.

277. 5017 Chesley Ave Contributor

This is a two-story single-family residence constructed in 1929 in the Spanish Colonial Revival style. It is clad with textured stucco, and capped with a clay tile, cross-hipped roof with a low pitch. Roof features include exposed rafter tails. The property is generally flat and level and includes a detached two-car garage. Alterations include: driveway gate added, garage door replaced, security door added, security window bars, some replacement windows, second story porch enclosed on primary elevation.

278. 5023 Chesley Ave Contributor

This is a one-story single-family residence constructed in 1927 in the Tudor Revival style. It is clad with textured stucco, and capped with a composition shingle, cross-gable roof with a steep pitch. Roof features include flared and rounded eaves. The property is on a corner and includes a detached two-car garage. Alterations include: garage door replaced, some replacement windows.

279. 5103 Chesley Ave Contributor

This is a one-story single-family residence constructed in 1926 in the Spanish Colonial Revival style. It is clad with textured stucco, and capped with a clay tile, combination roof with a medium pitch. Roof features include towers, and a parapet wall. The property is on a corner and includes a detached two-car garage and porte cochere. Alterations include: awning added, garage door replaced, security window bars.

280. 5109 Chesley Ave Contributor

This is a one-story single-family residence constructed in 1925 in the Spanish Colonial Revival style. It is clad with textured stucco and flagstone, and capped with a composition shingle, cross-gable roof with a medium pitch. Roof features include bargeboards. The property is moderately sloped and includes a detached two-car garage and porte cochere. Alterations include: awning added, driveway gate added, incompatible roofing material, security door added, security window bars, some replacement windows, stone veneer added to porch wall.

National Register of Historic Places Continuation Sheet

View Park Historic District
Name of Property
Los Angeles County, CA
County and State
Name of multiple listing (if applicable)

Section number ___7 Page _41__

Circle View Boulevard

281. 4410 Circle View Blvd Contributor

This is a two-story single-family residence constructed in 1933 in the Spanish Colonial Revival style. It is clad with smooth stucco and stone, and capped with a clay tile, combination gable and hipped roof with a low pitch. Roof features include exposed rafter tails, and a tower. The property is on a steeply sloped corner and includes an integral two-car garage. Alterations include: garage door replaced, landscape/hardscape altered, stone veneer over original wall finish.

282. 4415 Circle View Blvd Contributor

This is a two-story single-family residence constructed in 1930 in the Spanish Colonial Revival style. It is clad with smooth stucco, and capped with a clay tile, cross-gable roof with a low pitch. Roof features include exposed rafter tails. The property is moderately sloped and includes a detached four-car garage and porte cochere. Alterations include: garage door replaced.

283. 4418 Circle View Blvd Contributor

This is a two-story single-family residence constructed in 1930s in the Tudor Revival style. It is clad with textured stucco and half timbering, and capped with a composition shingle, cross-hipped roof with a steep pitch. Roof features include a wall dormer. The property is generally flat and level and includes a porte cochere. Alterations include: driveway gate added.

284. 4423 Circle View Blvd Contributor

This is a two-story single-family residence constructed in 1941 in the Tudor Revival style. It is clad with wood vertical board, smooth stucco and brick, and capped with a composition shingle, combination gable and hipped roof with a steep pitch. Roof features include exposed rafter tails. The property is generally flat and level and includes an integral two-car garage. Alterations include: garage door replaced, some replacement windows.

285. 4428 Circle View Blvd Contributor

This is a two-story single-family residence constructed in 1939 in the American Colonial Revival style. It is clad with textured stucco, wood clapboard and brick, and capped with a composition shingle, cross-hipped roof with a medium pitch. Roof features include boxed eaves. The property is generally flat and level and includes an integral two-car garage. Alterations include: garage door replaced, stucco over original wall finish.

286. 4429 Circle View Blvd Contributor

This is a one-and-a-half-story single-family residence constructed in 1940 in the American Colonial Revival style. It is clad with wood clapboard, flagstone and smooth stucco, and capped with a composition shingle, side-gable roof with a steep pitch. The property is generally flat and level and includes an integral two-car garage. Alterations include: driveway expanded, garage door replaced, non-original door, security window bars, awning added over entry.

287. 4435 Circle View Blvd Contributor

This is a two-story single-family residence constructed in 1939 in the Tudor Revival style. It is clad with smooth stucco, half timbering, fieldstone, and wood clapboard, and capped with a composition shake, cross-gable roof with a steep pitch. Roof features include flared eaves, and exposed rafter tails. The property is generally flat and level and includes an integral two-car garage. Alterations include: no major alterations.

288. 4439 Circle View Blvd Contributor

This is a one-story single-family residence constructed in 1940 in the Minimal Traditional style with French Revival elements. It is clad with smooth stucco, flagstone and wood vertical board, and capped with a composition shingle, cross-hipped roof with a medium pitch. The property is generally flat and level and includes a detached two-car

National Register of Historic Places Continuation Sheet

View Park Historic District
Name of Property
Los Angeles County, CA
County and State
Name of multiple listing (if applicable)

Section number ___7 Page _42__

garage. Alterations include: garage door replaced, landscape/hardscape altered.

289. 4501 Circle View Blvd Contributor

This is a two-story single-family residence constructed in 1929 in the Spanish Colonial Revival style. It is clad with textured stucco, and capped with a clay tile, combination gable and hipped roof with a low pitch. Roof features include exposed rafter tails. The property is generally flat and level and includes a detached two-car garage. Alterations include: driveway gate added, garage door replaced, some replacement windows.

290. 4509 Circle View Blvd Non-Contributor

This property is a single-family residence built in 1951 in the Minimal Ranch style. It is a Non-Contributor to the View Park Historic District because it has been altered. Alterations include: non-original door, some replacement windows, windows resized.

291. 4517 Circle View Blvd Contributor

This is a two-story single-family residence constructed in 1939 in the American Colonial Revival style. It is clad with smooth stucco and flagstone, and capped with a composition shingle, cross-hipped roof with a low pitch. Roof features include boxed eaves. The property is generally flat and level and includes a detached garage. Alterations include: driveway gate added, garage door replaced, non-original door, some replacement windows.

292. 4522 Circle View Blvd Contributor

This is a two-story single-family residence constructed in 1928 in the Spanish Colonial Revival style. It is clad with smooth stucco, and capped with a clay tile, cross-gable and shed roof with a medium pitch. Roof features include exposed rafter tails. The property is generally flat and level and includes a detached two-car garage. Alterations include: no major alterations.

293. 4525 Circle View Blvd Contributor

This is a two-story single-family residence constructed in 1928 in the Spanish Colonial Revival style. It is clad with textured stucco, and capped with a clay tile, combination side-gable and shed roof with a medium pitch. Roof features include exposed rafter tails. The property is moderately sloped and includes an integral two-car garage. Alterations include: no major alterations.

294, 4530 Circle View Blvd Non-Contributor

This property is a single-family residence built in 1947. It is a Non-Contributor to the View Park Historic District because it has been altered. Alterations include: brick veneer over original wall finish, garage door replaced, landscape/hardscape altered, skylights added, some replacement windows.

295. 4531 Circle View Blvd Contributor

This is a one-story single-family residence constructed in 1928 in the Spanish Colonial Revival style. It is clad with textured stucco, and capped with a clay tile, cross-gable roof with a low pitch. Roof features include a tower, and exposed rafter tails. The property is moderately sloped and includes a detached two-car garage. Alterations include: driveway gate added, non-original secondary door.

296. 4535 Circle View Blvd Contributor

This is a one-story single-family residence constructed in 1941 in the Minimal Traditional style. It is clad with smooth stucco, wood vertical board and flagstone, and capped with a composition shingle, cross-hipped roof with a medium pitch. The property is moderately sloped and includes an integral two-car garage. Alterations include: skylights added.

297. 4545 Circle View Blvd Contributor

This is a one-story single-family residence constructed in 1949 in the Traditional Ranch style. It is clad with board

National Register of Historic Places Continuation Sheet

View Park Historic District
Name of Property
Los Angeles County, CA
County and State
Name of multiple listing (if applicable)

occion namber i age to	7 Page 43	7	number	Section
------------------------	-----------	---	--------	---------

and batten, wood clapboard and smooth stucco, and capped with a wood shake, cross gable-on-hip roof with a low pitch. Roof features include wide eaves, exposed rafter tails, and a dovecote. The property is generally flat and level and includes an integral two-car garage. Alterations include: no major alterations. The residence was constructed by builder R. L. Byrd.

298. 4546 Circle View Blvd Contributor

This is a two-story single-family residence constructed in 1935 in the Tudor Revival style. It is clad with textured stucco and half timbering, and capped with a wood shake, cross-hipped roof with a steep pitch. The property is generally flat and level. Alterations include: no major alterations. The residence was constructed by builder Walley A. Bailey.

299. 4549 Circle View Blvd Non-Contributor

This property is a single-family residence built in 1947. It is a Non-Contributor to the View Park Historic District because it is not visible.

300. 4554 Circle View Blvd Contributor

This is a two-story single-family residence constructed in 1951 in the Mid-Century Modern style. It is clad with smooth stucco and flagstone, and capped with a rolled asphalt, flat roof with a flat pitch. Roof features include wide, boxed eaves. The property is generally flat and level and includes an integral two-car garage. Alterations include: garage door replaced, landscape/hardscape altered, non-original door, replacement windows. The residence was designed by architect Leopold Fischer and constructed by Adolf Slechia.

301, 4555 Circle View Blvd Contributor

This is a two-story single-family residence constructed in 1930 in the Spanish Colonial Revival style. It is clad with textured stucco, and capped with a clay tile, combination roof with a low pitch. Roof features include exposed rafter tails. The property is generally flat and level and includes a detached two-car garage. Alterations include: driveway gate added.

National Register of Historic Places Continuation Sheet

View Park Historic District
Name of Property
Los Angeles County, CA
County and State
Name of multiple listing (if applicable)

Section number ___7 Page _44__

Crestway Drive

302. 3702 Crestway Dr

Contributor

This is a one-story single-family residence constructed in 1954 in the Minimal Ranch style. It is clad with textured stucco and brick, and capped with a composition shingle, combination gable and hipped roof with a low pitch. Roof features include boxed eaves. The property is steeply sloped and includes an integral two-car garage. Alterations include: security door added.

303. 3710 Crestway Dr

Contributor

This is a two-story single-family residence constructed in 1954 in the Contemporary Ranch style. It is clad with textured stucco and wood clapboard, and capped with a composition shingle, cross gable-on-hip roof with a medium pitch. Roof features include open eaves. The property is steeply sloped and includes an integral two-car garage. Alterations include: security door added.

304. 3721 Crestway Dr

Contributor

This is a one-story single-family residence constructed in 1950 in the Traditional Ranch style. It is clad with wood vertical board and fieldstone, and capped with a composition shingle, combination roof with a medium pitch. Roof features include a dovecote, and exposed rafter tails. The property is moderately sloped and includes an integral two-car garage. Alterations include: replacement windows, security door added, security window bars.

305. 3727 Crestway Dr

Contributor

This is a split level single-family residence constructed in 1948 in the Contemporary Ranch style. It is clad with smooth stucco, board and batten, flagstone, and wood channel drop siding, and capped with a rolled asphalt, flat roof with a flat pitch. Roof features include wide, boxed eaves. The property is moderately sloped and includes an integral two-car garage. Alterations include: security door added, security window bars.

306. 3735 Crestway Dr

Contributor

This is a one-story single-family residence constructed in 1949 in the Contemporary Ranch style. It is clad with smooth stucco, wood clapboard and brick, and capped with a rolled asphalt, combination shed and flat roof with a low and flat pitch. Roof features include a pierced roof, and wide, boxed eaves. The property is moderately sloped and includes an integral two-car garage. Alterations include: garage door replaced, security door added.

307. 3739 Crestway Dr

Non-Contributor

This property is a single-family residence built in 1948 in the Minimal Traditional style. It is a Non-Contributor to the View Park Historic District because it has been altered. Alterations include: addition to rear, entry modified, non-original door, replacement windows, security window bars.

308. 3747 Crestway Dr

Non-Contributor

This property is a single-family residence built in 1951. It is a Non-Contributor to the View Park Historic District because it has been altered. Alterations include: awnings added, garage door replaced, landscape/hardscape altered, non-original door, replacement windows, stone veneer over original wall finish, windows resized, window surrounds added.

309. 3750 Crestway Dr

Contributor

This is a two-story single-family residence constructed in 1937 in the Spanish Colonial Revival style. It is clad with textured stucco and flagstone, and capped with a clay tile, combination roof with a low pitch. Roof features include exposed rafter tails. The property is on a steeply sloped corner and includes an integral three-car garage. Alterations include: driveway gate added, shutters removed.

310. 3751 Crestway Dr

Contributor

National Register of Historic Places Continuation Sheet

View Park Historic District
Name of Property
Los Angeles County, CA
County and State
Name of multiple listing (if applicable)

Section number ___7 Page _45__

This is a two-story single-family residence constructed in 1953 in the Contemporary Ranch style. It is clad with board and batten, brick and smooth stucco, and capped with a wood shake, combination side-gable and shed roof with a low pitch. Roof features include open and boxed eaves, and skylights. The property is generally flat and level and includes an integral two-car garage. Alterations include: replacement windows.

311. 3766 Crestway Dr Contributor

This is a two-story single-family residence constructed in 1936 in the Spanish Colonial Revival style. It is clad with textured stucco, and capped with a clay tile, combination hipped and shed roof with a low pitch. Roof features include exposed rafter tails. The property is moderately sloped and includes a detached two-car garage. Alterations include: garage door replaced, some replacement windows, second story porch enclosed during period of significance.

312. 3767 Crestway Dr Non-Contributor

This property is a single-family residence built in 1942. It is a Non-Contributor to the View Park Historic District because it under construction.

313. 3805 Crestway Dr Non-Contributor

This property is a single-family residence built in 1942 in the Minimal Traditional style. It is a Non-Contributor to the View Park Historic District because it has been altered. Alterations include: garage door replaced, some replacement windows, windows resized, porch floor scored.

314. 3811 Crestway Dr Contributor

This is a split level single-family residence constructed in 1949 in the Traditional Ranch style. It is clad with textured stucco and board and batten, and capped with a wood shake, side-gable roof with a medium pitch. Roof features include exposed rafter tails. The property is moderately sloped and includes an integral two-car garage. Alterations include: non-original door, some replacement windows.

315. 3817 Crestway Dr Contributor

This is a split level single-family residence constructed in 1946 in the Minimal Traditional style. It is clad with smooth stucco, brick and wood clapboard, and capped with a composition shingle, side-gable roof with a medium pitch. Roof features include exposed rafter tails. The property is generally flat and level and includes an integral two-car garage. Alterations include: garage door replaced, security door added, security window bars, some replacement windows.

316. 3834 Crestway Dr Contributor

This is a two-story single-family residence constructed in 1938 in the American Colonial Revival style. It is clad with wood channel drop siding, brick and smooth stucco, and capped with a wood shingle, hipped roof with a low pitch. Roof features include wall dormers. The property is generally flat and level. Alterations include: replacement windows.

317. 3835 Crestway Dr Contributor

This is a one-story single-family residence constructed in 1951 in the Contemporary Ranch style. It is clad with smooth stucco, fieldstone and wood clapboard, and capped with a composition shingle, cross-hipped roof with a low pitch. Roof features include wide, boxed eaves. The property is generally flat and level and includes an integral two-car garage. Alterations include: garage door replaced, non-original secondary door, replacement windows.

318. 3842 Crestway Dr Contributor

This is a one-story single-family residence constructed in 1938 in the French Revival style. It is clad with wood vertical board, brick and textured stucco, and capped with a slate, cross-hipped roof with a steep pitch. Roof

National Register of Historic Places Continuation Sheet

View Park Historic District
Name of Property
Los Angeles County, CA
County and State
Name of multiple listing (if applicable)

	ection number	7 Page	46
--	---------------	--------	----

features include a dormer. The property is generally flat and level. Alterations include: no major alterations.

319. 3845 Crestway Dr

Contributor

This is a one-story single-family residence constructed in 1941 in the Minimal Traditional style. It is clad with textured stucco, and capped with a composition shake, cross-hipped roof with a steep pitch. Roof features include exposed rafter tails. The property is generally flat and level and includes an integral two-car garage. Alterations include: entry floor tiled, garage door replaced, incompatible roofing material, non-original door, perimeter fence added, replacement windows.

320. 3849 Crestway Dr

Non-Contributor

This property is a single-family residence built in 1940. It is a Non-Contributor to the View Park Historic District because it has been altered. Alterations include: entry steps veneered with stone, garage door replaced, landscape/hardscape altered, non-original door, porch rail added, some replacement windows, stucco over original wall finish, windows resized, possible addition.

321. 3850 Crestway Dr

Contributor

This is a two-story single-family residence constructed in 1938 in the Tudor Revival style. It is clad with wood vertical board, textured stucco, brick, and half timbering, and capped with a composition shingle, combination gable and hipped roof with a steep pitch. Roof features include exposed rafter tails. The property is on a corner and includes a detached two-car garage. Alterations include: garage door replaced.

322. 3855 Crestway Dr

Contributor

This is a two-story single-family residence constructed in 1936 in the Spanish Colonial Revival style. It is clad with smooth stucco and fieldstone, and capped with a clay tile, combination hipped and shed roof with a low pitch. Roof features include exposed rafter tails. The property is on a corner and includes an integral two-car garage. Alterations include: garage door replaced, security window bars, some replacement windows, window possibly filled in, railing added to entry path.

National Register of Historic Places Continuation Sheet

View Park Historic District
Name of Property
Los Angeles County, CA
County and State
Name of multiple listing (if applicable)

Section number ___7 Page _47__

Crestway Place

323. 3748 Crestway PI

Contributor

This is a two-story single-family residence constructed in 1936 in the Spanish Colonial Revival style. It is clad with textured stucco, and capped with a clay tile, combination gable and hipped roof with a medium pitch. Roof features include scalloped bargeboards, and exposed purlins and rafter tails. The property is on a sloped corner and includes an integral two-car garage. Alterations include: garage door replaced, security door added, some replacement windows.

324. 3752 Crestway PI

Contributor

This is a two-story single-family residence constructed in 1929 in the Spanish Colonial Revival style. It is clad with smooth stucco, and capped with a clay tile, combination roof with a medium pitch. Roof features include exposed rafter tails. The property is generally flat and level and includes an integral two-car garage. Alterations include: security door added, some replacement windows.

325. 3760 Crestway PI

Contributor

This is a one-story single-family residence constructed in 1949 in the Contemporary Ranch style. It is clad with smooth stucco, and capped with a rock surface, shed roof with a low pitch. Roof features include wide, boxed eaves. The property is generally flat and level and includes an integral two-car garage. Alterations include: garage door replaced, security door added.

326. 3766 Crestway PI

Non-Contributor

This property is a single-family residence built in 1955 in the Minimal Ranch style. It is a Non-Contributor to the View Park Historic District because it has been altered. Alterations include: garage door replaced, landscape/hardscape altered, non-original door, replacement windows.

327. 3772 Crestway PI

Contributor

This is a one-story single-family residence constructed in 1954 in the Traditional Ranch style. It is clad with textured stucco, and capped with a clay tile, combination gable and hipped roof with a medium pitch. The property is generally flat and level and includes an integral two-car garage. Alterations include: entry floor tiled, garage door replaced, incompatible roofing material, non-original door, stucco over original wall finish.

328. 3778 Crestway PI

Contributor

This is a one-story single-family residence constructed in 1948 in the Minimal Ranch style. It is clad with brick and textured stucco, and capped with a composition shingle, side-gable roof with a low pitch. The property is generally flat and level. Alterations include: brick veneer over original wall finish, non-original door, skylight added, some replacement windows.

329. 3802 Crestway PI

Contributor

This is a one-story single-family residence constructed in 1947 in the Minimal Ranch style. It is clad with textured stucco and wood clapboard, and capped with a composition shingle, cross gable-on-hip roof with a medium pitch. Roof features include exposed rafter tails. The property is generally flat and level and includes an integral two-car garage. Alterations include: garage door replaced, security window bars, some replacement windows, possible addition to porch during period of significance.

330. 3805 Crestway PI

Contributor

This is a two-story single-family residence constructed in 1937 in the Spanish Colonial Revival style. It is clad with textured stucco, and capped with a clay tile, combination gable and hipped roof with a low pitch. Roof features

include exposed rafter tails. The property is generally flat and level and includes an integral two-car garage.

National Register of Historic Places Continuation Sheet

View Park Historic District
Name of Property
Los Angeles County, CA
County and State
Name of multiple listing (if applicable)

Section number 7	Page	48
------------------	------	----

Alterations include: garage door replaced.

331. 3810 Crestway PI

Contributor

This is a one-story single-family residence constructed in 1950 in the Traditional Ranch style. It is clad with board and batten, wood clapboard, stucco, and fieldstone, and capped with a composition shingle, cross-gable roof with a medium pitch. Roof features include open eaves. The property is generally flat and level. Alterations include: no major alterations.

332. 3814 Crestway Pl

Contributor

This is a one-story single-family residence constructed in 1950 in the Cape Cod Ranch style. It is clad with wood shingle, brick and smooth stucco, and capped with a composition shingle, side-gable roof with a medium pitch. Roof features include exposed rafter tails, and dormers. The property is generally flat and level. Alterations include: no major alterations.

333. 3815 Crestway PI

Contributor

This is a two-story single-family residence constructed in 1937 in the French Revival style. It is clad with textured stucco, and capped with a composition shingle, cross-hipped roof with a steep pitch. Roof features include dormers. The property is moderately sloped and includes an integral two-car garage. Alterations include: decorative elements added, garage door replaced, some replacement windows, stucco over original wall finish, windows resized.

334. 3820 Crestway PI

Contributor

This is a one-story single-family residence constructed in 1950 in the Traditional Ranch style. It is clad with board and batten, brick and smooth stucco, and capped with a composition shingle, side-gable roof with a medium pitch. Roof features include dormers, a dovecote, and exposed rafter tails. The property is generally flat and level. Alterations include: non-original door, some replacement windows.

335. 3826 Crestway PI

Non-Contributor

This property is a single-family residence built in 1939. It is a Non-Contributor to the View Park Historic District because it has been altered. Alterations include: completely altered from its original appearance.

336. 3829 Crestway PI

Contributor

This is a two-story single-family residence constructed in 1948 in the Minimal Traditional style. It is clad with smooth stucco, and capped with a clay tile, cross-hipped roof with a low pitch. Roof features include boxed eaves. The property is on a sloped corner and includes an integral two-car garage. Alterations include: entry modified, garage door replaced, incompatible roofing material, non-original door, some replacement windows, driveway veneered with tile.

National Register of Historic Places Continuation Sheet

View Park Historic District
Name of Property
Los Angeles County, CA
County and State
Name of multiple listing (if applicable)

Section number ___7 Page _49__

Crestwold Avenue

337. 3450 Crestwold Ave

Contributor

This is a one-story single-family residence constructed in 1928 in the Spanish Colonial Revival style. It is clad with textured stucco, and capped with a clay tile, cross-gable roof with a medium pitch. Roof features include a tower. The property is on a corner and includes a detached two-car garage. Alterations include: awning added, security door added, security window bars, some replacement windows.

338. 3451 Crestwold Ave

Non-Contributor

This property is a single-family residence built in 1950 in the Minimal Traditional style. It is a Non-Contributor to the View Park Historic District because it has been altered. Alterations include: decorative elements added, garage door replaced, non-original door, replacement windows, quoins added, window surrounds added, entry altered, front walk tiled, possible rear addition, incompatible secondary door.

339. 3456 Crestwold Ave

Non-Contributor

This property is a single-family residence built in 1925 in the Tudor Revival style. It is a Non-Contributor to the View Park Historic District because it has been altered. Alterations include: addition to rear, addition to side elevation, driveway gate added, landscape/hardscape altered, security window bars, some replacement windows, roofline altered.

340. 3457 Crestwold Ave

Non-Contributor

This property is a single-family residence built in 1925. It is a Non-Contributor to the View Park Historic District because it has been altered. Alterations include: awning added, driveway gate added, garage door replaced, security door added, security window bars, some replacement windows, stucco over original wall finish, incompatible roof material, entry altered, possible addition to façade.

341. 3462 Crestwold Ave

Non-Contributor

This property is a single-family residence built in 1925. It is a Non-Contributor to the View Park Historic District because it has been altered. Alterations include: driveway gate added, replacement windows, security door added, skylights added, security gate added, windows possibly resized.

342, 3463 Crestwold Ave

Contributor

This is a one-story single-family residence constructed in 1935 in the Spanish Colonial Revival style. It is clad with textured stucco, and capped with a clay tile, cross-gable roof with a medium pitch. Roof features include a tower, and exposed rafter tails. The property is generally flat and level and includes a detached two-car garage and porte cochere. Alterations include: garage door replaced, porch rail added, security door added, security window bars, some replacement windows.

343. 3468 Crestwold Ave

Contributor

This is a one-story single-family residence constructed in 1939 in the Minimal Traditional style. It is clad with wood channel drop siding and brick, and capped with a composition shingle, cross clipped-gable roof with a medium pitch. The property is generally flat and level and includes a detached two-car garage. Alterations include: awning added, driveway gate added, landscape/hardscape altered.

344. 3469 Crestwold Ave

Contributor

This is a one-story single-family residence constructed in 1925 in the Spanish Colonial Revival style. It is clad with textured stucco, and capped with a clay tile, cross-gable roof with a medium pitch. The property is generally flat and level and includes a detached two-car garage. Alterations include: garage door replaced, replacement

windows, security door added, security window bars, stucco over original wall finish, driveway extended, some

National Register of Historic Places Continuation Sheet

View Park Historic District
Name of Property
Los Angeles County, CA
County and State
Name of multiple listing (if applicable)

Section number ___7 Page _50__

windows resized.

345. 3474 Crestwold Ave Contributor

This is a one-story single-family residence constructed in 1925 in the Tudor Revival style. It is clad with textured stucco and half timbering, and capped with a composition shingle, cross-gable roof with a steep pitch. Roof features include bargeboards, and exposed purlins. The property is generally flat and level and includes a detached two-car garage. Alterations include: driveway gate added, landscape/hardscape altered, porch rail added, security door added, security shutters added, addition above garage.

346. 3475 Crestwold Ave Contributor

This is a one-story single-family residence constructed in 1927 in the Spanish Colonial Revival style. It is clad with textured stucco, and capped with a clay tile, cross-gable roof with a medium pitch. Roof features include arched wingwall over driveway. The property is generally flat and level and includes a detached two-car garage and porte cochere. Alterations include: driveway gate added, security door added, some replacement windows, stucco over original wall finish, driveway extended, front porch roof added.

347. 3480 Crestwold Ave Contributor

This is a two-story single-family residence constructed in 1927 in the Tudor Revival style. It is clad with textured stucco, and capped with a composition shingle, cross-gable roof with a steep pitch. The property is generally flat and level and includes a detached two-car garage. Alterations include: driveway gate added, landscape/hardscape altered, security door added, security window bars.

348. 3481 Crestwold Ave Contributor

This is a one-story single-family residence constructed in 1926 in the Spanish Colonial Revival style. It is clad with textured stucco, and capped with a composition shingle, clipped-gable roof with a medium pitch. The property is generally flat and level. Alterations include: driveway gate added, security door added, some replacement windows, entry altered, incompatible roofing material, porch hand rail added.

349. 3503 Crestwold Ave Contributor

This is a one-story single-family residence constructed in 1926 in the Spanish Colonial Revival style. It is clad with textured stucco, and capped with a clay tile, combination roof with a medium pitch. The property is generally flat and level and includes a detached two-car garage. Alterations include: addition to side elevation, driveway gate added, some replacement windows.

350. 3504 Crestwold Ave Non-Contributor

This property is a single-family residence built in 1929. It is a Non-Contributor to the View Park Historic District because it has been altered. Alterations include: completely altered from its original appearance.

351. 3509 Crestwold Ave Non-Contributor

This property is a single-family residence built in 1929 in the Spanish Colonial Revival style. It is a Non-Contributor to the View Park Historic District because it has been altered. Alterations include: driveway gate added, incompatible roofing material, landscape/hardscape altered, non-original door, some replacement windows, entry railing added, window resized on façade.

352. 3510 Crestwold Ave Contributor

This is a one-story single-family residence constructed in 1925 in the Spanish Colonial Revival style. It is clad with smooth stucco, and capped with a clay tile, combination roof with a medium pitch. The property is generally flat

and level and includes a detached two-car garage. Alterations include: driveway gate added, garage door replaced, some replacement windows, hand rail added.

National Register of Historic Places Continuation Sheet

View Park Historic District
Name of Property
Los Angeles County, CA
County and State
Name of multiple listing (if applicable)

Section number ___7 Page _51__

353. 3515 Crestwold Ave Contributor

This is a one-story single-family residence constructed in 1925 in the Tudor Revival style. It is clad with smooth stucco and half timbering, and capped with a composition shingle, cross-gable roof with a steep pitch. The property is generally flat and level and includes a detached two-car garage. Alterations include: driveway gate added, security door added.

354. 3516 Crestwold Ave Non-Contributor

This property is a single-family residence built in 1926. It is a Non-Contributor to the View Park Historic District because it has been altered. Alterations include: brick veneer over original wall finish, decorative elements added, driveway gate added, landscape/hardscape altered, replacement windows, security window bars, handrail added.

355. 3520 Crestwold Ave Non-Contributor

This property is a single-family residence built in 1925 in the Spanish Colonial Revival style. It is a Non-Contributor to the View Park Historic District because it has been altered. Alterations include: driveway gate added, garage door replaced, landscape/hardscape altered, security door added, security window bars, some replacement windows, windows resized, handrails added, tile added over original wall finish.

356. 3521 Crestwold Ave Non-Contributor

This property is a single-family residence built in 1927 in the Spanish Colonial Revival style. It is a Non-Contributor to the View Park Historic District because it has been altered. Alterations include: driveway gate added, porch rail added, some replacement windows, stucco over original wall finish, walkway tiled, door surround tiled, window on façade filled in.

357, 3525 Crestwold Ave Contributor

This is a one-story single-family residence constructed in 1938 in the Minimal Traditional style with Spanish Colonial Revival elements. It is clad with smooth stucco, brick and wood channel drop siding, and capped with a clay tile, cross-gable roof with a medium pitch. Roof features include exposed rafter tails, and scalloped bargeboards. The property is generally flat and level and includes a detached two-car garage and porte cochere. Alterations include: garage door replaced, replacement windows, driveway expanded.

National Register of Historic Places Continuation Sheet

View Park Historic District
Name of Property
Los Angeles County, CA
County and State
Name of multiple listing (if applicable)

Section number ___7 Page _52_

Deane Avenue

358. 5106 Deane Ave

Contributor

This is a one-story single-family residence constructed in 1926 in the Spanish Colonial Revival style. It is clad with smooth stucco and flagstone, and capped with a clay tile, combination gable and flat roof with a medium and flat pitch. Roof features include a tower, and exposed rafter tails. The property is generally flat and level. Alterations include: decorative elements removed, driveway gate added, security door added, security window bars, stone veneer over original wall finish.

359. 5110 Deane Ave

Contributor

This is a two-story single-family residence constructed in 1925 in the Spanish Colonial Revival style. It is clad with smooth stucco, and capped with a clay tile, cross-gable and shed roof with a medium pitch. Roof features include exposed rafter tails. The property is generally flat and level. Alterations include: driveway gate added, replacement windows.

360. 5114 Deane Ave

Contributor

This is a one-story single-family residence constructed in 1925 in the Tudor Revival style. It is clad with smooth stucco, and capped with a composition shingle, cross clipped-gable roof with a steep pitch. The property is generally flat and level and includes a detached two-car garage. Alterations include: driveway gate added, entry steps veneered with brick, garage door replaced.

361. 5118 Deane Ave

Non-Contributor

This property is a single-family residence built in 1935 in the Minimal Ranch style. It is a Non-Contributor to the View Park Historic District because it has been altered. Alterations include: driveway expanded, driveway gate added, entry modified, landscape/hardscape altered, security door added, security window bars, some replacement windows, stucco over original wall finish, addition to façade, driveway replaced with pavers.

National Register of Historic Places Continuation Sheet

View Park Historic District
Name of Property
Los Angeles County, CA
County and State
Name of multiple listing (if applicable)

Section number ___7 Page _53__

Enoro Drive

362. 4207 Enoro Dr

Contributor

This is a two-story single-family residence constructed in 1964 in the American Colonial Revival style. It is clad with brick, wood vertical board and smooth stucco, and capped with a composition shake, cross gable-on-hip roof with a medium pitch. Roof features include wall dormers, and boxed eaves. The property is on a sloped corner and includes an integral three-car garage. Alterations include: no major alterations.

363. 4215 Enoro Dr

Contributor

This is a one-story single-family residence constructed in 1958 in the Contemporary Ranch style. It is clad with smooth stucco and fieldstone, and capped with a composition shake, cross gable-on-hip roof with a medium pitch. Roof features include wide, boxed eaves, and canted fascia boards. The property is generally flat and level and includes an integral three-car garage. Alterations include: garage door replaced, security window bars, driveway replaced with pavers.

364. 4216 Enoro Dr

Contributor

This is a one-story single-family residence constructed in 1960 in the Contemporary Ranch style. It is clad with smooth stucco, fieldstone and board and batten, and capped with a composition shingle, cross-hipped roof with a medium pitch. Roof features include wide, boxed eaves, and canted fascia boards. The property is generally flat and level and includes an integral two-car garage. Alterations include: security gate added to porch, security window bars.

365. 4225 Enoro Dr

Contributor

This is a one-story single-family residence constructed in 1957 in the Oriental Ranch style. It is clad with smooth stucco and fieldstone, and capped with a composition shingle, cross-hipped roof with a medium pitch. Roof features include wide, boxed eaves, and flared eaves. The property is on a corner and includes an integral three-car garage. Alterations include: garage door replaced, some replacement windows.

366. 4255 Enoro Dr

Contributor

This is a one-story single-family residence constructed in 1958 in the Mid-Century Modern style. It is clad with wood vertical board and travertine, and capped with a rock surface, hipped roof with a low pitch. Roof features include exposed beams. The property is generally flat and level and includes a detached garage. Alterations include: driveway gate added.

367. 4259 Enoro Dr

Non-Contributor

This property is a single-family residence built in 1975. It is a Non-Contributor to the View Park Historic District because it was constructed outside the period of significance.

368. 4271 Enoro Dr

Contributor

This is a one-story single-family residence constructed in 1957 in the Contemporary Ranch style. It is clad with textured stucco, fieldstone and board and batten, and capped with a composition shake, cross-hipped roof with a medium pitch. Roof features include wide, boxed eaves, and canted fascia boards. The property is on a corner and includes an integral two-car garage. Alterations include: non-original door, some replacement windows.

369. 4272 Enoro Dr

Contributor

This is a one-story single-family residence constructed in 1958 in the Contemporary Ranch style. It is clad with smooth stucco and fieldstone, and capped with a wood shake, cross-hipped roof with a medium pitch. Roof features include wide, boxed eaves, and canted fascia boards. The property is generally flat and level and includes an integral three-car garage. Alterations include: no major alterations.

370. 4285 Enoro Dr

Contributor

National Register of Historic Places Continuation Sheet

View Park Historic District
Name of Property
Los Angeles County, CA
County and State
Name of multiple listing (if applicable)

Section number ___7 Page _54__

This is a one-story single-family residence constructed in 1956 in the Traditional Ranch style. It is clad with flagstone and wood clapboard, and capped with a wood shake, cross gable-on-hip roof with a medium pitch. Roof features include wide, boxed eaves, and canted fascia boards. The property is generally flat and level and includes an integral two-car garage. Alterations include: driveway gate added, garage door replaced, landscape/hardscape altered, non-original door, perimeter fence added, some replacement windows, entry and driveway clad with pavers.

371. 4292 Enoro Dr Contributor

This is a one-story single-family residence constructed in 1960 in the Contemporary Ranch style. It is clad with textured stucco and fieldstone, and capped with a clay tile, hipped roof with a steep pitch. Roof features include wide, boxed eaves. The property is moderately sloped and includes an integral three-car garage. Alterations include: garage door replaced, incompatible roofing material, non-original door, security gate added to porch, some replacement windows, solar panels added.

372. 4295 Enoro Dr Contributor

This is a one-story single-family residence constructed in 1964 in the Mid-Century Modern style. It is clad with smooth stucco, and capped with a rolled asphalt, flat roof with a flat pitch. Roof features include fascia boards. The property is generally flat and level and includes an integral three-car garage. Alterations include: garage door replaced, driveway replaced with pavers, solar panels added.

373. 4304 Enoro Dr Contributor

This is a one-story single-family residence constructed in 1957 in the Contemporary Ranch style. It is clad with board and batten and fieldstone, and capped with a composition shake, cross-hipped roof with a steep pitch. Roof features include wide, boxed eaves, and canted fascia boards. The property is generally flat and level and includes an integral three-car garage. Alterations include: garage door replaced, driveway surface stained.

374. 4305 Enoro Dr Non-Contributor

This property is a single-family residence built in 1963. It is a Non-Contributor to the View Park Historic District because it has been altered. Alterations include: addition to upper story, garage door replaced, security window bars.

375. 4315 Enoro Dr Contributor

This is a one-story single-family residence constructed in 1962 in the Contemporary Ranch style. It is clad with smooth stucco and fieldstone, and capped with a composition shake, hipped roof with a medium pitch. Roof features include wide, boxed eaves. The property is generally flat and level and includes an integral two-car garage. Alterations include: addition over garage possibly dating to period of significance.

376. 4320 Enoro Dr Contributor

This is a one-story single-family residence constructed in 1961 in the Oriental Ranch style. It is clad with fieldstone, pecky cedar board and smooth stucco, and capped with a composition shingle, cross gable-on-hip roof with a steep pitch. Roof features include wide, boxed eaves, canted fascia boards, and a skylight. The property is generally flat and level and includes an integral two-car garage. Alterations include: garage door replaced, non-original door.

377. 4325 Enoro Dr Contributor

This is a one-story single-family residence constructed in 1961 in the Traditional Ranch style. It is clad with wood clapboard, fieldstone and smooth stucco, and capped with a composition shake, cross gable-on-hip roof with a medium pitch. Roof features include wide, open eaves. The property is generally flat and level and includes an integral three-car garage. Alterations include: garage door replaced.

National Register of Historic Places Continuation Sheet

View Park Historic District
Name of Property
Los Angeles County, CA
County and State
Name of multiple listing (if applicable)

Section number ___7 Page _55_

378. 4326 Enoro Dr Contributor

This is a two-story single-family residence constructed in 1956 in the Traditional Ranch style. It is clad with wood clapboard, brick, smooth stucco and wood vertical board, and capped with a composition shake, side-gable roof with a steep pitch. Roof features include fascia boards, and open eaves. The property is generally flat and level and includes an integral two-car garage. Alterations include: driveway expanded, replacement windows, security door added, sunroom added to side.

379. 4333 Enoro Dr Non-Contributor

This property is a single-family residence built in 1961 in the Contemporary Ranch style. It is a Non-Contributor to the View Park Historic District because it has been altered. Alterations include: garage door replaced, gable added to flat roof.

380. 4338 Enoro Dr Contributor

This is a one-story single-family residence constructed in 1959 in the Contemporary Ranch style. It is clad with smooth stucco, fieldstone and board and batten, and capped with a composition shingle, cross-hipped roof with a steep pitch. Roof features include canted fascia boards, and wide, boxed eaves. The property is generally flat and level and includes an integral two-car garage. Alterations include: garage door replaced.

381. 4345 Enoro Dr Non-Contributor

This property is a single-family residence built in 1975. It is a Non-Contributor to the View Park Historic District because it was constructed outside the period of significance.

382. 4350 Enoro Dr Contributor

This is a one-story single-family residence constructed in 1957 in the Oriental Ranch style. It is clad with wood clapboard, fieldstone and smooth stucco, and capped with a composition shake, cross gable-on-hip roof with a medium pitch. Roof features include wide, boxed eaves, flared eaves, and a decorative roof vent. The property is on a corner and includes an integral three-car garage. Alterations include: no major alterations.

383. 4353 Enoro Dr Contributor

This is a one-story single-family residence constructed in 1962 in the Mid-Century Modern style. It is clad with smooth stucco, and capped with a rolled asphalt, flat roof with a flat pitch. Roof features include wide, boxed eaves, and fascia boards. The property is generally flat and level and includes an integral three-car garage. Alterations include: security window bars.

National Register of Historic Places Continuation Sheet

View Park Historic District
Name of Property
Los Angeles County, CA
County and State
Name of multiple listing (if applicable)

Section number ___7 Page _56__

Escalon Ave

384. 4809 Escalon Ave

Non-Contributor

This property is a single-family residence built in 1938 in the Minimal Traditional style. It is a Non-Contributor to the View Park Historic District because it has been altered. Alterations include: driveway gate added, non-original door, replacement windows, windows resized, entry clad with stone.

385. 4814 Escalon Ave

Contributor

This is a two-story single-family residence constructed in 1940 in the Minimal Traditional style. It is clad with textured stucco, wood shingle and wood vertical board, and capped with a composition shingle, side-gable roof with a medium pitch. Roof features include exposed rafter tails, and wall dormers. The property is moderately sloped and includes an integral two-car garage. Alterations include: no major alterations.

386. 4815 Escalon Ave

Contributor

This is a one-story single-family residence constructed in 1949 in the Traditional Ranch style. It is clad with wood clapboard and textured stucco, and capped with a composition shingle, cross-gable roof with a steep pitch. Roof features include open eaves. The property is generally flat and level and includes an integral two-car garage. Alterations include: garage door replaced, non-original door, replacement windows.

387, 4820 Escalon Ave

Contributor

This is a two-story single-family residence constructed in 1939 in the Minimal Traditional style. It is clad with textured stucco and wood channel drop siding, and capped with a composition shingle, cross-gable roof with a medium pitch. Roof features include exposed rafter tails. The property is generally flat and level and includes an integral two-car garage. Alterations include: garage door replaced, skylight added.

388. 4821 Escalon Ave

Contributor

This is a one-story single-family residence constructed in 1950 in the Minimal Traditional style. It is clad with textured stucco and flagstone, and capped with a composition shingle, cross-hipped roof with a medium pitch. Roof features include open eaves. The property is moderately sloped and includes an integral two-car garage. Alterations include: garage door replaced, non-original door.

389, 4826 Escalon Ave

Contributor

This is a two-story single-family residence constructed in 1949 in the Minimal Traditional style. It is clad with brick, wood clapboard and textured stucco, and capped with a composition shingle, hipped roof with a medium pitch. Roof features include boxed eaves. The property is moderately sloped and includes an integral two-car garage. Alterations include: some replacement windows.

390. 4827 Escalon Ave

Contributor

This is a one-story single-family residence constructed in 1950 in the Traditional Ranch style. It is clad with wood shingle, textured stucco and permastone, and capped with a composition shingle, combination side-gable and shed roof with a medium pitch. Roof features include exposed rafter tails. The property is moderately sloped and includes an integral two-car garage. Alterations include: garage door replaced, replacement windows.

391. 4832 Escalon Ave

Non-Contributor

This property is a single-family residence built in 1949. It is a Non-Contributor to the View Park Historic District because it has been altered. Alterations include: garage door replaced, non-original door, porch rail added, some replacement windows, wood cladding added.

National Register of Historic Places Continuation Sheet

View Park Historic District
Name of Property
Los Angeles County, CA
County and State
Name of multiple listing (if applicable)

Section number ___7 Page _57__

This is a one-and-a-half-story single-family residence constructed in 1948 in the American Colonial Revival style. It is clad with brick, wood clapboard and textured stucco, and capped with a composition shingle, cross-gable on hip roof with a medium pitch. Roof features include dormers, and open eaves. The property is moderately sloped and includes an integral two-car garage. Alterations include: no major alterations.

393. 4838 Escalon Ave Contributor

This is a one-story single-family residence constructed in 1951 in the Minimal Traditional style. It is clad with textured stucco, and capped with a composition shingle, side-gable roof with a medium pitch. The property is moderately sloped and includes an integral two-car garage. Alterations include: garage door replaced, stucco over original wall finish.

394. 4843 Escalon Ave Contributor

This is a one-and-a-half-story single-family residence constructed in 1947 in the Minimal Traditional style. It is clad with textured stucco and flagstone, and capped with a composition shingle, cross-hipped roof with a medium pitch. Roof features include open eaves. The property is on a sloped corner and includes an integral two-car garage. Alterations include: awning added, replacement windows, security door added.

395. 4844 Escalon Ave Non-Contributor

This property is a single-family residence built in 1951. It is a Non-Contributor to the View Park Historic District because it has been altered. Alterations include: completely altered from its original appearance.

396. 4902 Escalon Ave Contributor

This is a one-story single-family residence constructed in 1940 in the Traditional Ranch style. It is clad with textured stucco and flagstone, and capped with a composition shingle, cross-gable roof with a steep pitch. Roof features include exposed rafter tails. The property is generally flat and level and includes an integral two-car garage. Alterations include: garage door replaced, some replacement windows, stucco over original wall finish.

397. 4905 Escalon Ave Contributor

This is a one-story single-family residence constructed in 1946 in the Minimal Traditional style. It is clad with textured stucco, and capped with a composition shingle, cross-hipped roof with a medium pitch. Roof features include open eaves. The property is on a sloped corner and includes an integral two-car garage. Alterations include: some replacement windows.

398. 4911 Escalon Ave Contributor

This is a one-story single-family residence constructed in 1946 in the Minimal Traditional style. It is clad with textured stucco and flagstone, and capped with a composition shake, cross-hipped roof with a medium pitch. Roof features include open eaves. The property is generally flat and level and includes an integral two-car garage. Alterations include: security door added.

399. 4912 Escalon Ave Contributor

This is a one-story single-family residence constructed in 1947 in the Traditional Ranch style. It is clad with textured stucco and wood channel drop siding, and capped with a composition shingle, gable-on-hip roof with a medium pitch. Roof features include exposed rafter tails. The property is generally flat and level and includes an integral two-car garage. Alterations include: some replacement windows, entry and retaining wall clad with stone.

400. 4920 Escalon Ave Contributor

This is a one-story single-family residence constructed in 1947 in the Traditional Ranch style. It is clad with smooth stucco and flagstone, and capped with a composition shingle, cross-gable on hip roof with a steep pitch. Roof features include open eaves. The property is generally flat and level and includes an integral two-car garage. Alterations include: security door added.

National Register of Historic Places Continuation Sheet

View Park Historic District
Name of Property
Los Angeles County, CA
County and State
Name of multiple listing (if applicable)

Section number ___7 Page _58_

401. 4921 Escalon Ave

Contributor

This is a one-story single-family residence constructed in 1939 in the American Colonial Revival Ranch style. It is clad with wood clapboard, and capped with a composition shake, side-gable roof with a medium pitch. Roof features include boxed eaves. The property is generally flat and level and includes an integral two-car garage. Alterations include: replacement windows, security door added.

402. 4926 Escalon Ave

Contributor

This is a two-story single-family residence constructed in 1946 in the Traditional Ranch style. It is clad with textured stucco, wood clapboard and flagstone, and capped with a composition shingle, gable-on-hip roof with a medium pitch. Roof features include exposed rafter tails. The property is generally flat and level and includes an integral two-car garage. Alterations include: some replacement windows, windows resized.

403. 4929 Escalon Ave

Contributor

This is a one-story single-family residence constructed in 1941 in the Tudor Revival style. It is clad with smooth stucco, composition siding and fieldstone, and capped with a composition shingle, cross-gable roof with a medium pitch. Roof features include exposed rafter tails, and dovecotes. The property is generally flat and level and includes an integral two-car garage. Alterations include: addition to side elevation, some replacement windows.

404. 4934 Escalon Ave

Contributor

This is a two-story single-family residence constructed in 1948 in the Traditional Ranch style. It is clad with textured stucco, and capped with a composition shingle, cross-hipped roof with a low pitch. Roof features include boxed eaves. The property is generally flat and level and includes an integral two-car garage. Alterations include: garage door replaced.

405. 4937 Escalon Ave

Contributor

This is a split level single-family residence constructed in 1948 in the Traditional Ranch style. It is clad with smooth stucco, wood vertical board and board and batten, and capped with a composition shingle, combination gable and hipped roof with a medium pitch. Roof features include a dovecote, scalloped bargeboards, and exposed rafter tails. The property is generally flat and level and includes an integral two-car garage. Alterations include: garage door replaced, window boarded over, screen door added to balcony door.

406. 4942 Escalon Ave

Contributor

This is a one-story single-family residence constructed in 1948 in the Minimal Traditional style. It is clad with wood channel drop siding and textured stucco, and capped with a composition shingle, cross-hipped roof with a low pitch. Roof features include open eaves. The property is moderately sloped and includes an integral two-car garage. Alterations include: garage door replaced, security door added, some replacement windows.

407. 4943 Escalon Ave

Contributor

This is a one-story single-family residence constructed in 1947 in the Minimal Traditional style. It is clad with textured stucco and flagstone, and capped with a composition shingle, cross-hipped roof with a medium pitch. Roof features include exposed rafter tails. The property is generally flat and level and includes an integral two-car garage. Alterations include: garage door replaced.

408. 4949 Escalon Ave

Non-Contributor

This property is a single-family residence built in 1946. It is a Non-Contributor to the View Park Historic District because it has been altered. Alterations include: garage door replaced, non-original door, replacement windows,

National Register of Historic Places Continuation Sheet

View Park Historic District
Name of Property
Los Angeles County, CA
County and State
Name of multiple listing (if applicable)

Section number ___7 Page _59__

stucco over original wall finish.

409. 4954 Escalon Ave

Contributor

This is a one-story single-family residence constructed in 1939 in the Minimal Traditional style. It is clad with textured stucco, wood clapboard and brick, and capped with a composition shingle, cross-hipped roof with a medium pitch. Roof features include boxed eaves. The property is moderately sloped and includes an integral two-car garage. Alterations include: no major alterations.

410. 4957 Escalon Ave

Contributor

This is a one-story single-family residence constructed in 1939 in the Minimal Traditional style. It is clad with wood clapboard and textured stucco, and capped with a composition shake, cross-hipped roof with a medium pitch. Roof features include boxed eaves. The property is generally flat and level and includes an integral two-car garage. Alterations include: garage door replaced, incompatible roofing material.

411. 5004 Escalon Ave

Contributor

This is a one-story single-family residence constructed in 1946 in the Minimal Traditional style. It is clad with wood vertical board, brick and textured stucco, and capped with a composition shingle, cross-gable roof with a medium pitch. Roof features include boxed eaves. The property is moderately sloped and includes an integral two-car garage. Alterations include: no major alterations.

412. 5007 Escalon Ave

Non-Contributor

This property is a single-family residence built in 1947 in the Minimal Ranch style. It is a Non-Contributor to the View Park Historic District because it has been altered. Alterations include: garage door replaced, non-original door, replacement windows, security window bars, windows resized.

413. 5008 Escalon Ave

Non-Contributor

This property is a single-family residence built in 1947 in the Minimal Ranch style. It is a Non-Contributor to the View Park Historic District because it has been altered. Alterations include: security door added, security window bars, stone veneer over original wall finish, eaves boxed with vinyl, vinyl siding added.

414. 5013 Escalon Ave

Contributor

This is a one-story single-family residence constructed in 1947 in the Minimal Traditional style. It is clad with textured stucco and wood channel drop siding, and capped with a composition shingle, cross-gable on hip roof with a medium pitch. Roof features include open eaves. The property is generally flat and level and includes an integral two-car garage. Alterations include: garage door replaced.

415. 5018 Escalon Ave

Non-Contributor

This property is a single-family residence built in 1948. It is a Non-Contributor to the View Park Historic District because it has been altered. Alterations include: garage door replaced, non-original door, replacement windows, stucco over original wall finish, windows resized.

416. 5021 Escalon Ave

Contributor

This is a one-story single-family residence constructed in 1939 in the Minimal Traditional style. It is clad with wood clapboard, and capped with a composition shingle, side-gable roof with a medium pitch. Roof features include exposed rafter tails. The property is generally flat and level and includes an integral two-car garage. Alterations

include: entry steps veneered with brick, garage door replaced, perimeter fence added, replacement windows, security door added, driveway paved.

417. 5026 Escalon Ave

Contributor

National Register of Historic Places Continuation Sheet

View Park Historic District
Name of Property
Los Angeles County, CA
County and State
Name of multiple listing (if applicable)

Section number ___7 Page 60__

This is a one-story single-family residence constructed in 1948 in the Minimal Traditional style. It is clad with textured stucco and wood clapboard, and capped with a composition shingle, cross-hipped roof with a medium pitch. Roof features include boxed eaves. The property is generally flat and level and includes an integral two-car garage. Alterations include: garage door replaced, security door added, some replacement windows, stucco over original wall finish, solar panels added.

418. 5029 Escalon Ave Non-Contributor

This property is a single-family residence built in 1941. It is a Non-Contributor to the View Park Historic District because it has been altered. Alterations include: completely altered from its original appearance.

419. 5039 Escalon Ave Contributor

This is a one-story single-family residence constructed in 1947 in the Minimal Traditional style. It is clad with textured stucco, wood channel drop siding and flagstone, and capped with a composition shingle, cross-hipped roof with a medium pitch. Roof features include open eaves. The property is generally flat and level and includes an integral two-car garage. Alterations include: garage door replaced.

420. 5105 Escalon Ave Non-Contributor

This property is a single-family residence built in 1947. It is a Non-Contributor to the View Park Historic District because it has been altered. Alterations include: addition to upper story, driveway expanded, garage door replaced, non-original door, some replacement windows.

421. 5111 Escalon Ave Contributor

This is a one-story single-family residence constructed in 1941 in the Minimal Traditional style. It is clad with smooth stucco, wood vertical board and flagstone, and capped with a composition shingle, cross-hipped roof with a medium pitch. Roof features include boxed eaves. The property is moderately sloped and includes an integral two-car garage. Alterations include: no major alterations.

422. 5115 Escalon Ave Contributor

This is a two-story single-family residence constructed in 1940 in the American Colonial Revival style. It is clad with smooth stucco, and capped with a composition shingle, side-gable roof with a medium pitch. Roof features include exposed rafter tails. The property is generally flat and level and includes a detached two-car garage. Alterations include: driveway gate added, non-original door, some replacement windows.

423. 5118 Escalon Ave Contributor

This is a one-story single-family residence constructed in 1941 in the Minimal Traditional style. It is clad with textured stucco, and capped with a composition shingle, cross-hipped roof with a medium pitch. Roof features include exposed rafter tails. The property is moderately sloped and includes an integral two-car garage. Alterations include: walkway, driveway, and porch floor and steps clad with stone.

424. 5125 Escalon Ave Contributor

This is a one-story single-family residence constructed in 1939 in the Minimal Traditional style. It is clad with smooth stucco and wood channel drop siding, and capped with a composition shingle, cross-hipped roof with a low pitch. Roof features include exposed rafter tails. The property is generally flat and level and includes a detached two-car garage. Alterations include: driveway gate added, garage door replaced, security door added, some replacement windows.

425. 5128 Escalon Ave Non-Contributor

This property is a single-family residence built in 1941 in the Minimal Traditional style. It is a Non-Contributor to the View Park Historic District because it has been altered. Alterations include: driveway gate added, entry floor tiled, garage door replaced, non-original door, replacement windows, stucco over original wall finish, windows resized, driveway and walkway replaced with pavers.

National Register of Historic Places Continuation Sheet

View Park Historic District
Name of Property
Los Angeles County, CA
County and State
Name of multiple listing (if applicable)

Section number ___7 Page _61__

426. 5129 Escalon Ave

Contributor

This is a one-story single-family residence constructed in 1938 in the Minimal Traditional style. It is clad with smooth stucco, wood channel drop siding, flagstone, and wood vertical board, and capped with a composition shingle, cross-hipped roof with a low pitch. Roof features include exposed rafter tails. The property is generally flat and level and includes a detached two-car garage and porte cochere. Alterations include: driveway gate added, security door added, security window bars, some replacement windows.

427. 5136 Escalon Ave

Non-Contributor

This property is a single-family residence built in 1949. It is a Non-Contributor to the View Park Historic District because it has been altered. Alterations include: security door added, some replacement windows, stucco over original wall finish, windows filled in, entry floor and steps tiled, window trim removed.

428. 5137 Escalon Ave

Contributor

This is a one-story single-family residence constructed in 1940 in the Minimal Traditional style. It is clad with textured stucco, wood clapboard and flagstone, and capped with a composition shingle, combination gable and hipped roof with a low pitch. Roof features include exposed rafter tails. The property is generally flat and level and includes an integral two-car garage. Alterations include: driveway expanded, garage door replaced, security window bars.

429. 5142 Escalon Ave

Contributor

This is a one-story single-family residence constructed in 1940 in the Minimal Traditional style. It is clad with smooth stucco, wood clapboard and wood vertical board, and capped with a composition shingle, cross-hipped roof with a medium pitch. Roof features include exposed rafter tails. The property is moderately sloped and includes an integral two-car garage. Alterations include: garage door replaced, security door added.

430. 5143 Escalon Ave

Non-Contributor

This property is a single-family residence built in 1941 in the Tudor Revival style. It is a Non-Contributor to the View Park Historic District because it has been altered. Alterations include: driveway gate added, incompatible roofing material, perimeter fence added, security door added, security window bars, quoins added, window surrounds added.

431. 5154 Escalon Ave

Contributor

This is a one-story single-family residence constructed in 1949 in the Minimal Traditional style. It is clad with textured stucco and fieldstone, and capped with a composition shingle, cross-hipped roof with a medium pitch. Roof features include boxed eaves. The property is on a corner and includes an integral two-car garage. Alterations include: garage door replaced, security door added, security window bars, some replacement windows.

National Register of Historic Places Continuation Sheet

View Park Historic District
Name of Property
Los Angeles County, CA
County and State
Name of multiple listing (if applicable)

Section number ___7 Page _62_

Fairland Boulevard

432. 3650 Fairland Blvd

Contributor

This is a two-story single-family residence constructed in 1947 in the Contemporary Ranch style. It is clad with smooth stucco and brick, and capped with a rolled asphalt, shed roof with a low pitch. Roof features include wide, open eaves and boxed eaves, and a pierced roof. The property is moderately sloped and includes an integral two-car garage. Alterations include: garage door replaced, non-original door, some replacement windows.

433. 3658 Fairland Blvd

Contributor

This is a two-story single-family residence constructed in 1935 in the Mediterranean Revival style. It is clad with textured stucco, and capped with a clay tile, combination gable and hipped roof with a medium pitch. Roof features include exposed rafter tails. The property is generally flat and level and includes an integral two-car garage. Alterations include: security door added, some replacement windows.

434. 3664 Fairland Blvd

Contributor

This is a one-story single-family residence constructed in 1932 in the Spanish Colonial Revival style. It is clad with smooth stucco, and capped with a composition shake, cross-gable roof with a medium pitch. Roof features include exposed rafter tails. Alterations include: driveway gate added, incompatible roofing material, landscape/hardscape altered, non-original door, replacement windows.

435. 3675 Fairland Blvd

Contributor

This is a one-and-a-half-story single-family residence constructed in 1956 in the Oriental Ranch style. It is clad with smooth stucco, and capped with a gable-on-hip roof with a medium pitch. Alterations include: security door added.

436. 3678 Fairland Blvd

Contributor

This is a two-story single-family residence constructed in 1935 in the Spanish Colonial Revival style. It is clad with smooth stucco, and capped with a clay tile, cross-gable and shed roof with a medium pitch. The property is moderately sloped and includes an integral two-car garage. Alterations include: garage door replaced.

437. 3681 Fairland Blvd

Contributor

This is a two-story single-family residence constructed in 1932 in the Spanish Colonial Revival style. It is clad with smooth stucco, and capped with a clay tile, combination roof with a low pitch. Roof features include exposed rafter tails. The property is steeply sloped and includes an integral two-car garage. Alterations include: garage door replaced, landscape/hardscape altered, security gate added to porch, ironwork added.

438. 3682 Fairland Blvd

Contributor

This is a two-story single-family residence constructed in 1933 in the Mediterranean Revival style. It is clad with smooth stucco, and capped with a clay tile, combination gable and hipped roof with a low pitch. Roof features include exposed rafter tails. The property is generally flat and level. Alterations include: driveway gate added, security window bars.

439. 3688 Fairland Blvd

Contributor

This is a two-story single-family residence constructed in 1930 in the Spanish Colonial Revival style. It is clad with smooth stucco, and capped with a clay tile, cross-gable roof with a medium pitch. Roof features include exposed rafter tails. The property is generally flat and level. Alterations include: landscape/hardscape altered.

National Register of Historic Places Continuation Sheet

View Park Historic District
Name of Property
Los Angeles County, CA
County and State
Name of multiple listing (if applicable)

Section number ___7 Page _63__

Fairway Boulevard

440. 3600 Fairway Blvd

Contributor

This is a three-story single-family residence constructed in 1935 in the Mediterranean Revival style. It is clad with textured stucco, and capped with a clay tile, combination gable and hipped roof with a low pitch. Roof features include exposed rafter tails. The property is on a sloped corner. Alterations include: landscape/hardscape altered, security window bars, some replacement windows.

441. 3610 Fairway Blvd

Contributor

This is a two-story single-family residence constructed in 1930 in the Spanish Colonial Revival style. It is clad with smooth stucco and wood vertical board, and capped with a clay tile, combination roof with a low pitch. Roof features include exposed rafter tails. The property is generally flat and level and includes an integral two-car garage. Alterations include: some replacement windows, windows possibly filled in.

442. 3614 Fairway Blvd

Contributor

This is a one-story single-family residence constructed in 1929 in the Spanish Colonial Revival style. It is clad with textured stucco, and capped with a clay tile, combination roof with a medium and flat pitch. Roof features include a tower, exposed rafter tails, and scalloped stucco under eaves. The property is generally flat and level and includes an integral two-car garage and porte cochere. Alterations include: driveway gate added, non-original door, some replacement windows, walkway veneered with stone, window filled in.

443. 3620 Fairway Blvd

Contributor

This is a one-story single-family residence constructed in 1965 in the Contemporary Ranch style. It is clad with textured stucco and pecky cedar, and capped with a rock surface and composition shingle, front-gable and flat roof with a low pitch. Roof features include fascia boards, boxed eaves, and exposed beams. The property is moderately sloped and includes an integral two-car garage. Alterations include: entry floor tiled, non-original doors, entry modified.

444. 3624 Fairway Blvd

Contributor

This is a two-story single-family residence constructed in 1932 in the Monterey Revival style. It is clad with textured stucco and wood vertical board, and capped with a composition shingle, cross-gable roof with a medium pitch. Roof features include exposed rafter tails. The property is moderately sloped and includes an integral two-car garage. Alterations include: garage door replaced, non-original door, replacement windows.

445. 3625 Fairway Blvd

Contributor

This is a one-story single-family residence constructed in 1938 in the Minimal Traditional style. It is clad with wood clapboard and smooth stucco, and capped with a composition shingle, cross-hipped roof with a medium pitch. The property is on a steeply sloped corner and includes an integral two-car garage. Alterations include: garage door replaced, non-original door.

446. 3632 Fairway Blvd

Contributor

This is a two-story single-family residence constructed in 1935 in the Mediterranean Revival style. It is clad with textured stucco, and capped with a clay tile, combination gable and hipped roof with a low pitch. Roof features include exposed rafter tails. The property is moderately sloped and includes a detached garage. Alterations include: driveway gate added, garage door replaced, security door added.

447. 3635 Fairway Blvd

Contributor

This is a two-story single-family residence constructed in 1934 in the Spanish Colonial Revival style. It is clad with smooth stucco, and capped with a clay tile, combination gable and hipped roof with a low pitch. Roof features include exposed rafter tails. The property is steeply sloped and includes an integral two-car garage. Alterations

National Register of Historic Places Continuation Sheet

View Park Historic District
Name of Property
Los Angeles County, CA
County and State
Name of multiple listing (if applicable)

Section number 7 Page 64

include: some replacement windows, driveway paved.

448. 3636 Fairway Blvd

Non-Contributor

This property is a single-family residence built in 1951. It is a Non-Contributor to the View Park Historic District because it has been altered. Alterations include: garage door replaced, non-original door, primary façade over garage modified.

449. 3639 Fairway Blvd

Contributor

This is a one-story single-family residence constructed in 1938 in the French Revival style. It is clad with smooth stucco and brick, and capped with a composition shingle, cross-hipped roof with a steep pitch. Roof features include dormer vents. The property is moderately sloped and includes an integral two-car garage. Alterations include: security door added, security window bars.

450. 3644 Fairway Blvd

Non-Contributor

This property is a single-family residence built in 1930. It is a Non-Contributor to the View Park Historic District because it has been altered. Alterations include: completely altered from its original appearance.

451. 3649 Fairway Blvd

Contributor

This is a two-story single-family residence constructed in 1934 in the Spanish Colonial Revival style. It is clad with textured stucco, and capped with a clay tile, combination gable and hipped roof with a low pitch. Roof features include exposed rafter tails. The property is moderately sloped and includes a detached garage and porte cochere. Alterations include: driveway gate added, stucco over original wall finish, second story porch enclosed. The residence was constructed by builders George A. Bissel and L. B. Hamilton.

452. 3651 Fairway Blvd

Contributor

This is a two-story single-family residence constructed in 1930 in the Spanish Colonial Revival style. It is clad with textured stucco, and capped with a clay tile, cross-gable roof with a low pitch. Roof features include exposed rafter tails. The property is moderately sloped and includes an integral one-car garage and a detached garage. Alterations include: porte cochere enclosed with garage door.

453. 3659 Fairway Blvd

Contributor

This is a two-story single-family residence constructed in 1936 in the Mediterranean Revival style. It is clad with smooth stucco, and capped with a clay tile, cross-hipped roof with a low pitch. Roof features include exposed rafter tails. The property is moderately sloped and includes an integral two-car garage. Alterations include: no major alterations.

454. 3662 Fairway Blvd

Contributor

This is a two-story single-family residence constructed in 1928 in the Spanish Colonial Revival style. It is clad with smooth stucco, and capped with a clay tile, combination roof with a medium pitch. Roof features include exposed rafter tails. The property is on a sloped corner and includes an integral four-car garage. Alterations include: awning added, decorative elements added, garage door replaced, some replacement windows, second story porch enclosed.

455. 3667 Fairway Blvd

Contributor

This is a two-story single-family residence constructed in 1941 in the French Revival style. It is clad with smooth stucco, wood vertical board and wood clapboard, and capped with a composition shingle, combination gable and hipped roof with a steep pitch. Roof features include a wall dormer. The property is moderately sloped and

includes an integral two-car garage. Alterations include: garage door replaced, security gate added to entry porch.

National Register of Historic Places Continuation Sheet

View Park Historic District
Name of Property
Los Angeles County, CA
County and State
Name of multiple listing (if applicable)

Section number ___7 Page _65_

456. 3670 Fairway Blvd

Contributor

This is a one-story single-family residence constructed in 1956 in the Contemporary Ranch style. It is clad with pecky cedar vertical board, fieldstone and smooth stucco, and capped with a composition shake, gable-on-hip roof with a medium pitch. Roof features include exposed rafter tails. The property is generally flat and level and includes an integral two-car garage. Alterations include: no major alterations.

457. 3673 Fairway Blvd

Contributor

This is a two-story single-family residence constructed in 1941 in the American Colonial Revival style. It is clad with smooth stucco, and capped with a composition shingle, cross-gable roof with a medium pitch. The property is moderately sloped and includes an integral two-car garage. Alterations include: no major alterations.

458. 3676 Fairway Blvd

Contributor

This is a two-story single-family residence constructed in 1938 in the American Colonial Revival style. It is clad with smooth stucco and wood channel drop siding, and capped with a composition shingle, side-gable roof with a medium pitch. Roof features include wall dormers, and a decorative roof vent. The property is moderately sloped and includes an integral two-car garage. Alterations include: garage door replaced, some replacement windows.

459. 3679 Fairway Blvd

Contributor

This is a one-story single-family residence constructed in 1939 in the French Revival style. It is clad with textured stucco and fieldstone, and capped with a composition shingle, hipped roof with a steep pitch. Roof features include finials. The property is moderately sloped and includes an integral two-car garage. Alterations include: garage door replaced.

460. 3680 Fairway Blvd

Contributor

This is a two-story single-family residence constructed in 1932 in the Spanish Colonial Revival style. It is clad with smooth stucco, and capped with a clay tile, combination roof with a low pitch. Roof features include exposed rafter tails. The property is on a sloped corner and includes a detached three-car garage. Alterations include: driveway gate added, security window bars.

461. 3685 Fairway Blvd

Contributor

This is a two-story single-family residence constructed in 1940 in the American Colonial Revival style. It is clad with brick, wood vertical board and wood clapboard, and capped with a composition shingle, cross-gable roof with a steep pitch. Roof features include dormers. The property is generally flat and level and includes an integral two-car garage. Alterations include: some replacement windows, entry gate added.

462, 3689 Fairway Blvd

Contributor

This is a two-story single-family residence constructed in 1936 in the Minimal Traditional style with French Revival elements. It is clad with textured stucco and wood channel drop siding, and capped with a composition shingle, cross-hipped roof with a steep pitch. Roof features include dormers, and flared eaves. The property is generally flat and level and includes an integral two-car garage. Alterations include: garage door replaced.

463. 3695 Fairway Blvd

Contributor

This is a two-story single-family residence constructed in 1935 in the American Colonial Revival style. It is clad with textured stucco and wood channel drop siding, and capped with a composition shingle, combination gable and hipped roof with a medium pitch. Roof features include exposed rafter tails, and wall dormers. The property is

generally flat and level and includes a detached two-car garage and porte cochere. Alterations include: driveway gate added.

464. 3704 Fairway Blvd

Contributor

National Register of Historic Places Continuation Sheet

View Park Historic District
Name of Property
Los Angeles County, CA
County and State
Name of multiple listing (if applicable)

Section number ___7 Page _66__

This is a one-story single-family residence constructed in 1938 in the Minimal Traditional style. It is clad with textured stucco, wood channel drop siding and brick, and capped with a composition shingle, cross-gable roof with a medium pitch. Roof features include exposed rafter tails. The property is moderately sloped and includes an integral two-car garage. Alterations include: no major alterations.

465. 3710 Fairway Blvd Contributor

This is a one-story single-family residence constructed in 1940 in the Minimal Traditional style. It is clad with smooth stucco and wood shingle, and capped with a composition shingle, cross-hipped roof with a steep pitch. Roof features include boxed eaves, and a wall dormer. The property is moderately sloped and includes an integral two-car garage. Alterations include: garage door replaced, security gate added to porch.

466. 3716 Fairway Blvd Contributor

This is a two-story single-family residence constructed in 1939 in the American Colonial Revival style. It is clad with textured stucco and wood clapboard, and capped with a composition shingle, cross-gable roof with a medium pitch. Roof features include wall dormers. The property is moderately sloped and includes an integral two-car garage. Alterations include: stucco over original wall finish.

467. 3719 Fairway Blvd Contributor

This is a one-story single-family residence constructed in 1940 in the Minimal Traditional style. It is clad with textured stucco and brick, and capped with a composition shingle, cross-hipped roof with a steep pitch. The property is moderately sloped and includes a detached two-car garage. Alterations include: driveway gate added, garage door replaced.

468. 3722 Fairway Blvd Contributor

This is a one-story single-family residence constructed in 1950 in the Minimal Ranch style. It is clad with smooth stucco and wood clapboard, and capped with a composition shingle, combination side-gable and shed roof with a medium pitch. Roof features include a decorative roof vent. The property is moderately sloped and includes an integral two-car garage. Alterations include: driveway expanded, garage door replaced, non-original door, replacement windows, window surrounds altered.

469. 3725 Fairway Blvd Contributor

This is a one-story single-family residence constructed in 1949 in the Minimal Traditional style. It is clad with textured stucco and flagstone, and capped with a composition shingle, cross gable-on-hip roof with a medium pitch. Roof features include boxed eaves. The property is moderately sloped and includes a detached two-car garage. Alterations include: driveway gate added, non-original door, security gate added to entry porch.

470. 3800 Fairway Blvd Contributor

This is a one-story single-family residence constructed in 1933 in the Spanish Colonial Revival style. It is clad with textured stucco, and capped with a composition shingle, combination gable and hipped roof with a low pitch. Roof features include exposed rafter tails. The property is moderately sloped and includes a detached two-car garage. Alterations include: incompatible roofing material, security window bars, some replacement windows, tower roof possibly modified.

471. 3801 Fairway Blvd Contributor

This is a two-story single-family residence constructed in 1958 in the Minimal Ranch style. It is clad with brick and smooth stucco, and capped with a composition shingle, hipped roof with a medium pitch. Alterations include: brick veneer over original wall finish, non-original door, replacement windows.

National Register of Historic Places Continuation Sheet

View Park Historic District
Name of Property
Los Angeles County, CA
County and State
Name of multiple listing (if applicable)

Section number ___7 Page _67__

472. 3809 Fairway Blvd

Non-Contributor

This property is a single-family residence built in 1938. It is a Non-Contributor to the View Park Historic District because it has been altered. Alterations include: addition to rear, non-original door, stone veneer over original wall finish, entry steps veneered.

473. 3810 Fairway Blvd

Contributor

This is a two-story single-family residence constructed in 1937 in the American Colonial Revival style. It is clad with wood clapboard, and capped with a composition shingle, cross-hipped roof with a medium pitch. Roof features include boxed eaves, and wall dormers. The property is moderately sloped and includes an integral two-car garage. Alterations include: garage door replaced, security door added, security window bars.

474. 3813 Fairway Blvd

Non-Contributor

This property is a single-family residence built in 1931. It is a Non-Contributor to the View Park Historic District because it has been altered. Alterations include: garage door replaced, incompatible roofing material, non-original door, replacement windows, columns added to second story porch.

475. 3814 Fairway Blvd

Contributor

This is a one-story single-family residence constructed in 1930 in the Spanish Colonial Revival style. It is clad with smooth stucco, and capped with a composition shingle, combination side-gable and shed roof with a low pitch. Roof features include exposed rafter tails. The property is generally flat and level and includes an integral two-car garage. Alterations include: no major alterations.

476. 3821 Fairway Blvd

Contributor

This is a one-story single-family residence constructed in 1949 in the Minimal Traditional style. It is clad with wood clapboard and brick, and capped with a composition shingle, side-gable roof with a medium pitch. Roof features include a wall dormer. The property is moderately sloped and includes an integral two-car garage. Alterations include: garage door replaced.

477. 3825 Fairway Blvd

Non-Contributor

This property is a single-family residence built in 1930 in the Spanish Colonial Revival style. It is a Non-Contributor to the View Park Historic District because it has been altered. Alterations include: garage door replaced, incompatible roofing material, non-original door, replacement windows, stucco over original wall finish, windows resized.

478. 3826 Fairway Blvd

Contributor

This is a one-story single-family residence constructed in 1936 in the Minimal Traditional style. It is clad with wood vertical board, smooth stucco and wood channel drop siding, and capped with a composition shingle, cross-gable roof with a low pitch. Roof features include exposed rafter tails. The property is generally flat and level and includes an integral two-car garage. Alterations include: security door added.

479. 3832 Fairway Blvd

Contributor

This is a one-story single-family residence constructed in 1936 in the Spanish Colonial Revival style. It is clad with textured stucco and flagstone, and capped with a clay tile, side-gable roof with a low pitch. Roof features include exposed rafter tails. The property is moderately sloped and includes an integral two-car garage. Alterations include: garage door replaced, landscape/hardscape altered, replacement windows, security gate added to porch, stone veneer on chimney, brick surround added to entry.

480. 3837 Fairway Blvd

Contributor

This is a one-story single-family residence constructed in 1935 in the Spanish Colonial Revival style with Minimal Traditional elements. It is clad with smooth stucco and flagstone, and capped with a clay tile, cross-gable roof with

National Register of Historic Places Continuation Sheet

View Park Historic District
Name of Property
Los Angeles County, CA
County and State
Name of multiple listing (if applicable)

Section number 7 Page 68

a low pitch. Roof features include exposed purlins and rafter tails. The property is moderately sloped and includes a detached two-car garage. Alterations include: no major alterations.

481. 3838 Fairway Blvd

Contributor

This is a one-story single-family residence constructed in 1939 in the Minimal Traditional style. It is clad with textured stucco and wood clapboard, and capped with a composition shingle, cross-hipped and shed roof with a medium pitch. The property is generally flat and level and includes an integral two-car garage. Alterations include: non-original door, skylights added, some replacement windows, stucco over original wall finish.

482. 3841 Fairway Blvd

Contributor

This is a one-story single-family residence constructed in 1930 in the Storybook style. It is clad with smooth stucco and wood clapboard, and capped with a composition shingle, cross clipped-gable roof with a steep pitch. Roof features include rolled and flared eaves, and a tower. The property is moderately sloped and includes a detached two-car garage. Alterations include: garage door replaced.

483. 3848 Fairway Blvd

Contributor

This is a split level single-family residence constructed in 1938 in the Minimal Traditional style. It is clad with textured stucco and wood channel drop siding, and capped with a composition shingle, cross-gable roof with a low pitch. The property is generally flat and level and includes an integral two-car garage. Alterations include: garage door replaced, non-original door, replacement windows, texture coating on wood clapboard.

484. 3849 Fairway Blvd

Contributor

This is a one-story single-family residence constructed in 1928 in the Spanish Colonial Revival style. It is clad with textured stucco, and capped with a clay tile, hipped roof with a low pitch. Roof features include a turret. The property is generally flat and level and includes an integral two-car garage. Alterations include: garage door replaced, some replacement windows.

485. 3857 Fairway Blvd

Contributor

This is a one-story single-family residence constructed in 1932 in the Spanish Colonial Revival style. It is clad with textured stucco, and capped with a clay tile, combination gable and hipped roof with a medium pitch. Roof features include exposed rafter tails. The property is generally flat and level and includes an integral two-car garage. Alterations include: landscape/hardscape altered, replacement windows, security door added, windows resized.

486. 3860 Fairway Blvd

Contributor

This is a one-story single-family residence constructed in 1938 in the Minimal Traditional style. It is clad with smooth stucco and wood channel drop siding, and capped with a composition shingle, combination gable and hipped roof with a low pitch. Roof features include boxed eaves. The property is generally flat and level and includes an integral two-car garage. Alterations include: security door added, security window bars.

487. 3865 Fairway Blvd

Contributor

This is a one-story single-family residence constructed in 1935 in the Spanish Colonial Revival style. It is clad with textured stucco, and capped with a clay tile, combination roof with a low pitch. Roof features include exposed rafter tails. The property is moderately sloped and includes a detached two-car garage. Alterations include: garage door replaced.

488. 3866 Fairway Blvd

Non-Contributor

This property is a single-family residence built in 1938 in the Minimal Traditional style. It is a Non-Contributor to the View Park Historic District because it has been altered. Alterations include: decorative elements removed, non-original door, replacement windows, security window bars, screen door added.

National Register of Historic Places Continuation Sheet

View Park Historic District
Name of Property
Los Angeles County, CA
County and State
Name of multiple listing (if applicable)

Section number ___7 Page _69__

489. 3876 Fairway Blvd

Contributor

This is a one-story single-family residence constructed in 1938 in the Minimal Traditional style. It is clad with wood channel drop siding and smooth stucco, and capped with a composition shingle, cross-hipped roof with a low pitch. Roof features include boxed eaves. The property is moderately sloped and includes an integral two-car garage. Alterations include: garage door replaced, security window bars.

490. 3877 Fairway Blvd

Contributor

This is a one-story single-family residence constructed in 1936 in the Minimal Traditional style. It is clad with textured stucco and wood vertical board, and capped with a composition shingle, side-gable roof with a medium pitch. Roof features include exposed rafter tails. The property is moderately sloped and includes an integral two-car garage. Alterations include: no major alterations.

491. 3880 Fairway Blvd

Contributor

This is a one-story single-family residence constructed in 1939 in the Minimal Traditional style. It is clad with wood channel drop siding, flagstone and wood vertical board, and capped with a composition shingle, side-gable roof with a low pitch. Roof features include exposed rafter tails. The property is moderately sloped and includes an integral two-car garage. Alterations include: garage door replaced, porch rail added.

492. 3883 Fairway Blvd

Non-Contributor

This property is a single-family residence built in 1947. It is a Non-Contributor to the View Park Historic District because it has been altered. Alterations include: completely altered from its original appearance.

493. 3904 Fairway Blvd

Contributor

This is a one-story single-family residence constructed in 1952 in the Minimal Traditional style. It is clad with smooth stucco, brick and wood vertical board, and capped with a composition shingle, cross-gable roof with a medium pitch. The property is generally flat and level and includes an integral two-car garage. Alterations include: non-original door.

494. 3905 Fairway Blvd

Non-Contributor

This property is a single-family residence built in 1952. It is a Non-Contributor to the View Park Historic District because it has been altered. Alterations include: brick veneer over original wall finish, decorative elements added, entry steps tiled, garage door replaced, non-original door, porch rail added, some replacement windows.

495. 3912 Fairway Blvd

Contributor

This is a two-story single-family residence constructed in 1950 in the American Colonial Revival style. It is clad with wood clapboard and wood shingle, and capped with a composition shingle, side-gable roof with a medium pitch. Roof features include wall dormers. The property is generally flat and level and includes an integral two-car garage. Alterations include: security door added, security window bars.

496. 3915 Fairway Blvd

Non-Contributor

This property is a single-family residence built in 1950. It is a Non-Contributor to the View Park Historic District because it has been altered. Alterations include: security door added, security window bars, windows filled in, vinyl siding added.

497. 3920 Fairway Blvd

Contributor

This is a two-story single-family residence constructed in 1951 in the Traditional Ranch style. It is clad with textured stucco, brick and wood vertical board, and capped with a composition shingle, cross-hipped roof with a low pitch. Roof features include open eaves. The property is on a sloped corner and includes an integral two-car garage. Alterations include: security door added, security window bars, shutters removed.

National Register of Historic Places Continuation Sheet

View Park Historic District
Name of Property
Los Angeles County, CA
County and State
Name of multiple listing (if applicable)

Section number ___7 Page _70__

498. 3946 Fairway Blvd

Contributor

This is a one-story single-family residence constructed in 1953 in the Traditional Ranch style. It is clad with wood channel drop siding, wood vertical board and smooth stucco, and capped with a composition shingle, combination roof with a medium pitch. Roof features include exposed rafter tails, and dovecotes. The property is generally flat and level and includes an integral two-car garage. Alterations include: garage door replaced, replacement windows.

499. 3954 Fairway Blvd

Contributor

This is a one-story single-family residence constructed in 1953 in the Traditional Ranch style. It is clad with board and batten, brick and textured stucco, and capped with a composition shingle, side-gable roof with a medium pitch. Roof features include exposed rafter tails. The property is generally flat and level and includes an integral two-car garage. Alterations include: garage door replaced, security door added, security gate added to porch.

500. 3957 Fairway Blvd

Non-Contributor

This property is a single-family residence built in 1951 in the Minimal Ranch style. It is a Non-Contributor to the View Park Historic District because it has been altered. Alterations include: security door added, security gate added to porch, security window bars, some replacement windows, stucco over original wall finish, windows resized.

501. 3964 Fairway Blvd

Non-Contributor

This property is a single-family residence built in 1953. It is a Non-Contributor to the View Park Historic District because it has been altered. Alterations include: entry steps veneered with stone, garage door replaced, non-original door, porch modified, windows resized, windows added.

502. 3965 Fairway Blvd

Contributor

This is a one-story single-family residence constructed in 1951 in the Traditional Ranch style. It is clad with board and batten, smooth stucco and wood clapboard, and capped with a composition shingle, cross-gable roof with a medium pitch. Roof features include a dovecote. The property is generally flat and level and includes an integral two-car garage. Alterations include: garage door replaced, screen door added.

503. 4003 Fairway Blvd

Contributor

This is a one-story single-family residence constructed in 1951 in the Minimal Ranch style. It is clad with smooth stucco and brick, and capped with a composition shingle, cross-hipped roof with a medium pitch. Roof features include boxed eaves. The property is generally flat and level and includes an integral two-car garage. Alterations include: garage door replaced, security door added, some replacement windows.

504. 4004 Fairway Blvd

Contributor

This is a one-story single-family residence constructed in 1952 in the Contemporary Ranch style. It is clad with smooth stucco and flagstone, and capped with a composition shingle, cross-hipped roof with a low pitch. Roof features include wide, boxed eaves. The property is generally flat and level and includes an integral two-car garage. Alterations include: garage door replaced, security door added, security window bars, entry tiled, handrail added to walkway.

505. 4012 Fairway Blvd

Contributor

This is a one-story single-family residence constructed in 1952 in the Minimal Ranch style. It is clad with smooth stucco and brick, and capped with a composition shingle, cross-hipped roof with a low pitch. Roof features include wide, boxed eaves. The property is generally flat and level and includes an integral two-car garage. Alterations include: security door added.

506. 4015 Fairway Blvd

Contributor

National Register of Historic Places Continuation Sheet

	View Park Historic District
	Name of Property
	Los Angeles County, CA
	County and State
l	
	Name of multiple listing (if applicable)

Section number ___7 Page _71__

This is a two-story single-family residence constructed in 1952 in the Contemporary Ranch style. It is clad with smooth stucco, wood clapboard and flagstone, and capped with a composition shingle and rock surface, cross-hipped roof with a low pitch. Roof features include wide, boxed eaves. The property is generally flat and level and includes an integral two-car garage. Alterations include: garage door replaced, replacement windows, security window bars.

507. 4020 Fairway Blvd Contributor

This is a two-story single-family residence constructed in 1953 in the Minimal Ranch style. It is clad with smooth stucco and wood clapboard, and capped with a composition shingle, cross-hipped roof with a medium pitch. Roof features include wide, boxed eaves. The property is generally flat and level and includes an integral two-car garage. Alterations include: garage door replaced, security door added, security window bars.

508. 4023 Fairway Blvd Contributor

This is a two-story single-family residence constructed in 1953 in the Minimal Ranch style. It is clad with wood channel drop siding, smooth stucco and flagstone, and capped with a composition shingle, side-gable roof with a medium pitch. Roof features include boxed eaves. The property is generally flat and level and includes an integral two-car garage. Alterations include: garage door replaced, security door added, some replacement windows.

509. 4028 Fairway Blvd Contributor

This is a one-story single-family residence constructed in 1952 in the Traditional Ranch style. It is clad with textured stucco and wood clapboard, and capped with a composition shingle, cross-gable roof with a medium pitch. Roof features include exposed rafter tails, and bargeboards. The property is moderately sloped and includes a detached two-car garage. Alterations include: garage door replaced, security door added, some replacement windows.

510. 4031 Fairway Blvd Contributor

This is a two-story single-family residence constructed in 1953 in the Contemporary Ranch style. It is clad with smooth stucco, and capped with a composition shingle, hipped roof with a medium pitch. Roof features include boxed eaves. The property is generally flat and level and includes an integral two-car garage. Alterations include: garage door replaced, security door added, some replacement windows.

522. 4036 Fairway Blvd Non-Contributor

This property is a single-family residence built in 1952. It is a Non-Contributor to the View Park Historic District because it has been altered. Alterations include: completely altered from its original appearance.

512. 4039 Fairway Blvd Contributor

This is a two-story single-family residence constructed in 1955 in the American Colonial Revival Ranch style. It is clad with smooth stucco, wood clapboard and brick, and capped with a composition shingle, side-gable roof with a medium pitch. Roof features include exposed rafter tails. The property is generally flat and level and includes an integral two-car garage. Alterations include: garage door replaced, security door added.

513. 4044 Fairway Blvd Contributor

This is a two-story single-family residence constructed in 1953 in the Contemporary Ranch style. It is clad with textured stucco, and capped with a wood shingle, cross-hipped roof with a low pitch. Roof features include boxed eaves. The property is moderately sloped and includes an integral two-car garage. Alterations include: garage door replaced, non-original secondary door, replacement windows.

514. 4049 Fairway Blvd Contributor

This is a one-story single-family residence constructed in 1956 in the Minimal Ranch style. It is clad with wood vertical board, smooth stucco and flagstone, and capped with a composition shingle, cross gable-on-hip roof with

National Register of Historic Places Continuation Sheet

View Park Historic District
Name of Property
Los Angeles County, CA
County and State
Name of multiple listing (if applicable)

Section number ___7 Page _72__

a medium pitch. Roof features include open eaves. The property is generally flat and level and includes an integral two-car garage. Alterations include: garage door replaced, non-original door, porch rail added, replacement windows, walkway altered, solar panels added.

515. 4052 Fairway Blvd Contributor

This is a two-story single-family residence constructed in 1953 in the Contemporary Ranch style. It is clad with textured stucco, and capped with a composition shingle, cross-hipped roof with a low pitch. Roof features include boxed eaves. The property is moderately sloped and includes an integral two-car garage. Alterations include: some replacement windows, screen door added.

516. 4057 Fairway Blvd Contributor

This is a one-story single-family residence constructed in 1952 in the Traditional Ranch style. It is clad with board and batten, wood clapboard and brick, and capped with a composition shingle, cross gable-on-hip roof with a medium pitch. Roof features include dovecotes. The property is generally flat and level and includes an integral two-car garage. Alterations include: garage door replaced.

517. 4060 Fairway Blvd Contributor

This is a one-story single-family residence constructed in 1960 in the Contemporary Ranch style. It is clad with textured stucco and wood vertical board, and capped with a composition shingle, side-gable roof with a low pitch. Roof features include open eaves. The property is moderately sloped and includes an integral two-car garage. Alterations include: non-original door, replacement windows.

518. 4065 Fairway Blvd Contributor

This is a one-story single-family residence constructed in 1952 in the Traditional Ranch style. It is clad with board and batten, wood clapboard and brick, and capped with a composition shingle, cross-gable roof with a medium pitch. Roof features include a dovecote. The property is generally flat and level and includes an integral two-car garage. Alterations include: garage door replaced, some replacement windows.

519. 4068 Fairway Blvd Contributor

This is a two-story single-family residence constructed in 1952 in the Contemporary Ranch style. It is clad with textured stucco and wood clapboard, and capped with a composition shingle, cross-hipped roof with a medium pitch. Roof features include wide, boxed eaves. The property is moderately sloped and includes an integral two-car garage. Alterations include: security door added, security window bars.

520. 4073 Fairway Blvd Contributor

This is a one-story single-family residence constructed in 1952 in the Traditional Ranch style. It is clad with board and batten, wood vertical board, brick, and smooth stucco, and capped with a composition shingle, side-gable roof with a steep pitch. Roof features include a dormer, and open eaves. The property is generally flat and level and includes an integral two-car garage. Alterations include: garage door replaced, non-original door, replacement windows.

521. 4074 Fairway Blvd Contributor

This is a two-story single-family residence constructed in 1952 in the Contemporary Ranch style. It is clad with smooth stucco, wood channel drop siding and flagstone, and capped with a rock surface, cross-hipped roof with a low pitch. Roof features include wide, boxed eaves, and canted fascia boards. The property is moderately sloped and includes an integral two-car garage. Alterations include: security window bars.

522. 4101 Fairway Blvd Contributor

This is a two-story single-family residence constructed in 1953 in the Minimal Ranch style. It is clad with wood channel drop siding, smooth stucco, flagstone, and wood vertical board, and capped with a composition shingle,

National Register of Historic Places Continuation Sheet

View Park Historic District
Name of Property
Los Angeles County, CA
County and State
Name of multiple listing (if applicable)

Section number ___7 Page _73__

gable-on-hip roof with a medium pitch. Roof features include boxed eaves. The property is generally flat and level and includes an integral two-car garage. Alterations include: garage door replaced, non-original door.

523. 4106 Fairway Blvd

Non-Contributor

This property is a single-family residence built in 1951 in the Minimal Ranch style. It is a Non-Contributor to the View Park Historic District because it has been altered. Alterations include: decorative elements added, garage door replaced, non-original door, some replacement windows, stucco over original wall finish.

524. 4111 Fairway Blvd

Contributor

This is a two-story single-family residence constructed in 1952 in the Minimal Ranch style. It is clad with wood channel drop siding and smooth stucco, and capped with a composition shingle, side-gable roof with a medium pitch. Roof features include boxed eaves. The property is generally flat and level and includes an integral two-car garage. Alterations include: garage door replaced, non-original door, some replacement windows.

525. 4116 Fairway Blvd

Contributor

This is a one-story single-family residence constructed in 1951 in the Minimal Ranch style. It is clad with smooth stucco and brick, and capped with a composition shingle, cross-hipped roof with a low pitch. Roof features include open eaves. The property is moderately sloped and includes an integral three-car garage. Alterations include: security door added.

526. 4119 Fairway Blvd

Contributor

This is a two-story single-family residence constructed in 1951 in the Contemporary Ranch style. It is clad with textured stucco, wood channel drop siding and brick, and capped with a composition shingle, hipped roof with a low pitch. Roof features include wide, boxed eaves, and fascia boards. The property is generally flat and level and includes an integral two-car garage. Alterations include: garage door replaced, security door added.

527. 4125 Fairway Blvd

Contributor

This is a two-story single-family residence constructed in 1951 in the Minimal Ranch style. It is clad with smooth stucco and wood clapboard, and capped with a composition shingle, hipped roof with a steep pitch. Roof features include boxed eaves. The property is generally flat and level and includes an integral two-car garage. Alterations include: security door added, security window bars.

528. 4130 Fairway Blvd

Contributor

This is a one-story single-family residence constructed in 1950 in the Minimal Ranch style. It is clad with smooth stucco and brick, and capped with a composition shingle, hipped roof with a medium pitch. Roof features include

open eaves. The property is moderately sloped and includes an integral two-car garage. Alterations include: garage door replaced, non-original door, some replacement windows.

529. 4132 Fairway Blvd

Contributor

This is a one-story single-family residence constructed in 1950 in the American Colonial Ranch style. It is clad with wood channel drop siding, brick and smooth stucco, and capped with a composition shingle, cross-gable roof with a medium pitch. Roof features include open eaves, and a cupola. The property is moderately sloped and includes an integral two-car garage. Alterations include: security door added, some replacement windows.

530. 4135 Fairway Blvd

Contributor

This is a two-story single-family residence constructed in 1951 in the Minimal Traditional style with American Colonial Revival elements. It is clad with smooth stucco, wood clapboard and brick, and capped with a composition shingle, gable-on-hip roof with a medium pitch. Roof features include boxed eaves. The property is generally flat and level and includes an integral three-car garage. Alterations include: replacement windows,

National Register of Historic Places Continuation Sheet

View Park Historic District
Name of Property
Los Angeles County, CA
County and State
Name of multiple listing (if applicable)

Section number ___7 Page _74__

security door added, window resized.

531. 4140 Fairway Blvd

Contributor

This is a one-story single-family residence constructed in 1950 in the Contemporary Ranch style. It is clad with smooth stucco and flagstone, and capped with a rock surface, hipped roof with a low pitch. Roof features include wide, boxed eaves. The property is generally flat and level and includes an integral two-car garage. Alterations include: garage door replaced, non-original door.

532. 4143 Fairway Blvd

Contributor

This is a one-story single-family residence constructed in 1951 in the Minimal Ranch style. It is clad with smooth stucco and flagstone, and capped with a composition shingle, cross-hipped roof with a medium pitch. Roof features include boxed eaves. The property is generally flat and level and includes an integral two-car garage. Alterations include: replacement windows, security door added.

533. 4149 Fairway Blvd

Contributor

This is a split level single-family residence constructed in 1951 in the Contemporary Ranch style. It is clad with smooth stucco and brick, and capped with a composition shingle, cross-hipped roof with a medium pitch. Roof features include boxed eaves. The property is generally flat and level and includes an integral two-car garage. Alterations include: non-original door.

534. 4150 Fairway Blvd

Contributor

This is a one-story single-family residence constructed in 1949 in the American Colonial Ranch style. It is clad with smooth stucco, wood channel drop siding and brick, and capped with a composition shingle, cross gable-on-hip roof with a medium pitch. Roof features include dormers, and boxed eaves. The property is generally flat and level and includes an integral two-car garage. Alterations include: garage door replaced, non-original door.

535. 4159 Fairway Blvd

Non-Contributor

This property is a single-family residence built in 1951. It is a Non-Contributor to the View Park Historic District because it has been altered. Alterations include: completely altered from its original appearance.

536. 4160 Fairway Blvd

Contributor

This is a one-story single-family residence constructed in 1949 in the Traditional Ranch style. It is clad with smooth stucco, wood clapboard and flagstone, and capped with a composition shingle, cross-gable roof with a medium pitch. Roof features include exposed rafter tails. The property is generally flat and level and includes an integral two-car garage. Alterations include: garage door replaced.

537. 4165 Fairway Blvd

Contributor

This is a two-story single-family residence constructed in 1950 in the Minimal Ranch style. It is clad with wood channel drop siding, brick and textured stucco, and capped with a composition shingle, hipped roof with a medium pitch. The property is on a corner and includes an integral three-car garage. Alterations include: addition to upper story, awning added, non-original door, replacement windows, security gate added to porch, security window bars. The residence was constructed by builder Homer C. Valentine.

538. 4166 Fairway Blvd

Contributor

This is a two-story single-family residence constructed in 1951 in the Minimal Ranch style. It is clad with wood channel drop siding, stucco, flagstone and fieldstone, and capped with a composition shingle, cross-hipped roof with a medium pitch. Roof features include boxed eaves. The property is on a sloped corner and includes an integral two-car garage. Alterations include: garage door replaced, non-original door, security gate added to porch, security window bars, stone veneer over original wall finish.

539. 4205 Fairway Blvd

Contributor

National Register of Historic Places Continuation Sheet

View Park Historic District
Name of Property
Los Angeles County, CA
County and State
Name of multiple listing (if applicable)

Section number ___7 Page _75__

This is a one-story single-family residence constructed in 1957 in the Contemporary Ranch style. It is clad with smooth stucco and fieldstone, and capped with a composition shingle, cross-hipped roof with a steep pitch. Roof features include wide, boxed eaves, and canted fascia boards. The property is on a corner and includes an integral two-car garage. Alterations include: garage door replaced, some replacement windows.

540. 4206 Fairway Blvd Contributor

This is a one-story single-family residence constructed in 1957 in the Traditional Ranch style. It is clad with board and batten, brick, smooth stucco, and wood clapboard, and capped with a composition shingle, cross gable-on-hip roof with a medium pitch. Roof features include exposed rafter tails, wide eaves, and bargeboards. The property is on a sloped corner and includes an integral three-car garage. Alterations include: no major alterations.

541. 4211 Fairway Blvd Contributor

This is a one-story single-family residence constructed in 1961 in the Contemporary Ranch style. It is clad with fieldstone and textured stucco, and capped with a composition shingle, cross-hipped roof with a medium pitch. Roof features include wide, boxed eaves, and canted fascia boards. The property is generally flat and level and includes an integral two-car garage. Alterations include: security gate added to porch.

542. 4212 Fairway Blvd Contributor

This is a one-story single-family residence constructed in 1957 in the Contemporary Ranch style. It is clad with smooth stucco and fieldstone, and capped with a composition shingle, cross-hipped roof with a medium pitch. Roof features include wide, boxed eaves, and canted fascia boards. The property is generally flat and level and includes an integral two-car garage. Alterations include: garage door replaced, non-original door, some replacement windows.

543. 4221 Fairway Blvd Contributor

This is a one-story single-family residence constructed in 1961 in the Oriental Ranch style. It is clad with wood vertical board and textured stucco, and capped with a composition shingle, cross-hipped roof with a medium pitch. Roof features include wide, boxed eaves. The property is generally flat and level and includes an integral two-car garage. Alterations include: garage door replaced.

544. 4222 Fairway Blvd Contributor

This is a one-story single-family residence constructed in 1960 in the Contemporary Ranch style. It is clad with smooth stucco, and capped with a composition shingle, cross-hipped roof with a medium pitch. Roof features

include wide, boxed eaves. The property is generally flat and level and includes an integral two-car garage. Alterations include: garage door replaced, landscape/hardscape altered.

545. 4228 Fairway Blvd Contributor

This is a one-story single-family residence constructed in 1959 in the Oriental Ranch style. It is clad with smooth stucco and fieldstone, and capped with a clay tile, cross-hipped roof with a steep pitch. Roof features include wide, boxed eaves. The property is generally flat and level and includes an integral two-car garage. Alterations include: incompatible roofing material, some replacement windows.

546. 4229 Fairway Blvd Non-Contributor

This property is a single-family residence built in 1959 in the Contemporary Ranch style. It is a Non-Contributor to the View Park Historic District because it has been altered. Alterations include: garage door replaced, landscape/hardscape altered, non-original door, replacement windows, skylight added, shutters added, entry tiled, driveway replaced with pavers.

National Register of Historic Places Continuation Sheet

View Park Historic District
Name of Property
Los Angeles County, CA
County and State
Name of multiple listing (if applicable)

Section number ___7 Page _76__

This is a two-story single-family residence constructed in 1963 in the Contemporary Ranch style. It is clad with textured stucco, fieldstone and wood vertical board, and capped with a composition shingle, combination sidegable and shed roof with a steep and low pitch. Roof features include wide, boxed eaves, and fascia boards. The property is generally flat and level and includes an integral two-car garage. Alterations include: no major alterations.

548. 4236 Fairway Blvd Contributor

This is a one-story single-family residence constructed in 1957 in the Oriental Ranch style. It is clad with smooth stucco and fieldstone, and capped with a composition shake, cross-hipped roof with a medium pitch. Roof features include flared eaves, wide, boxed eaves, and canted fascia boards. The property is generally flat and level and includes an integral two-car garage. Alterations include: garage door replaced, non-original door, some replacement windows, driveway replaced with pavers.

549. 4242 Fairway Blvd Contributor

This is a split level single-family residence constructed in 1957 in the Contemporary Ranch style. It is clad with smooth stucco, board on board and flagstone, and capped with a composition shake, cross-hipped roof with a low pitch. Roof features include wide, boxed eaves, and canted fascia boards. The property is moderately sloped and includes an integral two-car garage. Alterations include: non-original door.

550. 4245 Fairway Blvd Contributor

This is a one-story single-family residence constructed in 1957 in the Oriental Ranch style. It is clad with smooth stucco and fieldstone, and capped with a composition shake, cross-hipped roof with a medium pitch. Roof features include wide, boxed eaves, and canted fascia boards. The property is moderately sloped and includes an integral three-car garage. Alterations include: garage door replaced, non-original door.

551. 4250 Fairway Blvd Contributor

This is a one-story single-family residence constructed in 1957 in the Oriental Ranch style. It is clad with board and batten and fieldstone, and capped with a composition tile, cross-hipped roof with a medium pitch. Roof features include wide, boxed eaves, and canted fascia boards. The property is generally flat and level and includes an integral two-car garage. Alterations include: garage door replaced.

552. 4257 Fairway Blvd Contributor

This is a one-story single-family residence constructed in 1959 in the Contemporary Ranch style. It is clad with textured stucco, smooth stucco and fieldstone, and capped with a rock surface, cross-hipped roof with a low pitch. Roof features include wide, boxed eaves, and canted fascia boards. The property is generally flat and level and includes an integral two-car garage. Alterations include: garage door replaced, non-original door, entry and driveway clad with brick.

553. 4258 Fairway Blvd Contributor

This is a one-story single-family residence constructed in 1960 in the Oriental Ranch style. It is clad with wood clapboard, brick and smooth stucco, and capped with a composition tile, cross gable-on-hip roof with a medium pitch. Roof features include boxed eaves, exposed purlins, and canted fascia boards. The property is moderately sloped and includes an integral two-car garage. Alterations include: garage door replaced, some replacement windows.

554. 4266 Fairway Blvd Contributor

This is a one-story single-family residence constructed in 1957 in the Contemporary Ranch style. It is clad with smooth stucco and fieldstone, and capped with a composition shingle, cross-hipped roof with a steep pitch. Roof features include wide, boxed eaves, and canted fascia boards. The property is moderately sloped and includes an

i	NIDO E		10-900-a	/D	0/0000
	INPO F	-01111	10-900-a	rkev.	0/20021

OMB No. 1024-0018

United States Department of the Interior National Park Service

National Register of Historic Places Continuation Sheet

View Park Historic District
Name of Property
Los Angeles County, CA
County and State
Name of multiple listing (if applicable)

Section number7	Page <u>77</u>	
-----------------	----------------	--

integral two-car garage. Alterations include: landscape/hardscape altered.

National Register of Historic Places Continuation Sheet

View Park Historic District
Name of Property
Los Angeles County, CA
County and State
Name of multiple listing (if applicable)

Section number ___7 Page _78__

Floresta Avenue

555. 3452 Floresta Ave

Contributor

This is a two-story single-family residence constructed in 1932 in the Spanish Colonial Revival style. It is clad with fieldstone, brick and smooth stucco, and capped with a clay tile, combination roof with a low pitch. Roof features include exposed rafter tails. The property is on a corner and includes a detached two-car garage. Alterations include: garage door replaced, landscape/hardscape altered, replacement windows, stone veneer over original wall finish.

556. 3453 Floresta Ave

Contributor

This is a one-story single-family residence constructed in 1939 in the Minimal Traditional style with French Revival elements. It is clad with smooth stucco, and capped with a composition shingle, cross-hipped roof with a medium pitch. Roof features include a dormer. The property is on a corner and includes an integral two-car garage. Alterations include: addition to rear, replacement windows.

557. 3456 Floresta Ave

Non-Contributor

This property is a single-family residence built in 1929 in the Spanish Colonial Revival style. It is a Non-Contributor to the View Park Historic District because it has been altered. Alterations include: awning added, driveway gate added, landscape/hardscape altered, security door added, security window bars, some replacement windows, rear roof deck added.

558. 3457 Floresta Ave

Non-Contributor

This property is a single-family residence built in 1954. It is a Non-Contributor to the View Park Historic District because it has been altered. Alterations include: completely altered from its original appearance, non-original doors, replacement windows, addition to façade, perimeter fence added, front yard paved.

559. 3462 Floresta Ave

Contributor

This is a one-story single-family residence constructed in 1932 in the Spanish Colonial Revival style. It is clad with textured stucco, and capped with a clay tile, combination gable and flat roof with a medium and flat pitch. Roof features include a tower. The property is generally flat and level and includes a detached two-car garage. Alterations include: driveway expanded, garage door replaced, security door added, security window bars, some replacement windows.

560. 3463 Floresta Ave

Contributor

This is a one-story single-family residence constructed in 1927 in the Spanish Colonial Revival style. It is clad with smooth stucco, and capped with a clay tile, cross-gable roof with a medium pitch. The property is generally flat and level and includes a detached two-car garage. Alterations include: driveway gate added, landscape/hardscape altered.

561. 3466 Floresta Ave

Contributor

This is a two-story single-family residence constructed in 1928 in the Spanish Colonial Revival style. It is clad with smooth stucco, and capped with a clay tile, combination gable and flat roof with a medium and flat pitch. Roof features include a tower. The property is generally flat and level and includes a detached two-car garage. Alterations include: driveway gate added, non-original door, some replacement windows.

562. 3467 Floresta Ave

Non-Contributor

This property is a single-family residence built in 1938 in the Minimal Traditional style. It is a Non-Contributor to the View Park Historic District because it has been altered. Alterations include: addition to rear, garage door replaced, security door added, security window bars, porte cochere added.

563. 3473 Floresta Ave

Contributor

OMB No. 1024-0018

United States Department of the InteriorNational Park Service

National Register of Historic Places Continuation Sheet

View Park Historic District
Name of Property
Los Angeles County, CA
County and State
Name of multiple listing (if applicable)

Section number ___7 Page _79__

This is a one-story single-family residence constructed in 1939 in the Minimal Traditional style. It is clad with smooth stucco, and capped with a composition shingle, cross-hipped roof with a medium pitch. Roof features include open eaves. The property is generally flat and level and includes a detached two-car garage and porte cohere. Alterations include: garage door replaced, non-original door, some replacement windows, porch railing added, front steps tiled, driveway gate added.

564. 3474 Floresta Ave Non-Contributor

This property is a single-family residence built in 1926. It is a Non-Contributor to the View Park Historic District because it has been altered. Alterations include: addition to rear, brick veneer over original wall finish, garage door replaced, replacement windows, security door added, stucco over original wall finish, decorative surrounds.

565. 3477 Floresta Ave Contributor

This is a one-story single-family residence constructed in 1926 in the Spanish Colonial Revival style. It is clad with textured stucco, and capped with a clay tile, combination roof with a medium pitch. The property is generally flat and level and includes a detached two-car garage and porte cochere. Alterations include: some replacement windows, stucco over original wall finish, screen door, window on façade resized.

566. 3501 Floresta Ave Contributor

This is a one-story single-family residence constructed in 1939 in the Minimal Traditional style. It is clad with smooth stucco and flagstone, and capped with a composition shingle, combination roof with a medium pitch. Roof features include exposed rafter tails. The property is generally flat and level and includes a detached two-car garage. Alterations include: driveway gate added, garage door replaced, security door added, security window bars, some replacement windows, entry modified.

567, 3502 Floresta Ave Contributor

This is a one-story single-family residence constructed in 1927 in the Tudor Revival style. It is clad with smooth stucco, and capped with a composition shingle, cross-gable roof with a steep pitch. The property is on a corner and includes a detached two-car garage. Alterations include: replacement windows, security door added.

568. 3507 Floresta Ave Non-Contributor

This property is a single-family residence built in 1926. It is a Non-Contributor to the View Park Historic District because it has been altered. Alterations include: addition to rear, addition to upper story, completely altered from its original appearance, decorative elements added, garage door replaced, modified porch, non-original door, replacement windows, stucco over original wall finish, addition to façade, quoi.

569. 3508 Floresta Ave Contributor

This is a one-story single-family residence constructed in 1949 in the Minimal Ranch style. It is clad with wood clapboard and smooth stucco, and capped with a composition shingle, cross-hipped roof with a medium pitch. Roof features include boxed eaves. The property is moderately sloped and includes a detached two-car garage with attached carport. Alterations include: driveway gate added, non-original door, replacement windows, walkway re-clad, retaining wall added.

570. 3511 Floresta Ave Contributor

This is a one-story single-family residence constructed in 1949 in the Minimal Traditional style. It is clad with smooth stucco and flagstone, and capped with a composition shingle, cross-hipped roof with a medium pitch. Roof features include exposed rafter tails. The property is generally flat and level and includes a detached two-car garage. Alterations include: awning added, driveway gate added, security door added, security window bars.

571. 3512 Floresta Ave Non-Contributor

This property is a single-family residence built in 1927 in the Spanish Colonial Revival style. It is a Non-Contributor

National Register of Historic Places Continuation Sheet

View Park Historic District
Name of Property
Los Angeles County, CA
County and State
Name of multiple listing (if applicable)

Section number ___7 Page _80__

to the View Park Historic District because it has been altered. Alterations include: addition to upper story, garage door replaced, security door added, security window bars, some replacement windows.

572. 3515 Floresta Ave Contributor

This is a one-story single-family residence constructed in 1939 in the Minimal Traditional style. It is clad with smooth stucco, and capped with a composition shingle, cross-hipped roof with a medium pitch. The property is generally flat and level and includes a detached two-car garage. Alterations include: awning added, driveway gate added, garage door replaced, non-original door, replacement windows.

573. 3518 Floresta Ave Contributor

This is a one-story single-family residence constructed in 1930 in the Tudor Revival style. It is clad with textured stucco, and capped with a composition shingle, combination roof with a steep pitch. The property is moderately sloped and includes a detached two-car garage. Alterations include: addition to rear, enclosed porch, security door added, security window bars, stucco over original wall finish, rail added to entry steps.

574. 3519 Floresta Ave Contributor

This is a two-story single-family residence constructed in 1931 in the Spanish Colonial Revival style. It is clad with smooth stucco, and capped with a clay tile, cross-gable roof with a medium pitch. The property is generally flat and level and includes a detached two-car garage and porte cochere. Alterations include: some replacement windows, porch enclosed, skylights added.

575. 3524 Floresta Ave Contributor

This is a one-story single-family residence constructed in 1931 in the Spanish Colonial Revival style. It is clad with smooth stucco, and capped with a clay tile, combination roof with a medium pitch. Roof features include a tower. The property is on a corner and includes a detached two-car garage. Alterations include: garage door replaced, stucco over original wall finish.

576. 3527 Floresta Ave Contributor

This is a one-story single-family residence constructed in 1949 in the Minimal Traditional style. It is clad with smooth stucco, and capped with a composition shingle, cross-gable roof with a medium pitch. The property is generally flat and level and includes a detached two-car garage. Alterations include: garage door replaced, perimeter wall added, security window bars, stucco over original wall finish, entry path clad with brick.

577. 3556 Floresta Ave Non-Contributor

This property is a single-family residence built in 1951. It is a Non-Contributor to the View Park Historic District because it has been altered. Alterations include: landscape/hardscape altered, non-original door, replacement windows, windows possibly resized.

Floresta Way

578. 3711 Floresta Way Contributor

This is a one-story single-family residence constructed in 1931 in the Spanish Colonial Revival style. It is clad with smooth stucco and brick, and capped with a clay tile, combination roof with a medium pitch. Roof features include a tower, and exposed rafter tails. The property is on a corner and includes a detached two-car garage. Alterations include: security gate added to porch, security window bars, walkway veneered with brick, perimeter wall added.

579. 3714 Floresta Way Contributor

This is a split level single-family residence constructed in 1937 in the Minimal Traditional style. It is clad with wood clapboard, and capped with a composition shingle, cross-gable roof with a medium pitch. Roof features include

National Register of Historic Places Continuation Sheet

View Park Historic District
Name of Property
Los Angeles County, CA
County and State
Name of multiple listing (if applicable)

Section	number	7	Page	81	

exposed rafter tails. The property is on a sloped corner and includes an integral two-car garage. Alterations include: no major alterations.

580. 3717 Floresta Way Contributor

This is a two-story single-family residence constructed in 1931 in the Spanish Colonial Revival style. It is clad with smooth stucco, and capped with a clay tile, combination roof with a medium pitch. Roof features include a tower, and exposed rafter tails. The property is moderately sloped and includes an integral two-car garage. Alterations include: awnings added, replacement windows, security door added, security gate added to porch, security window bars, addition over garage during period of significance, window possibly resized.

581. 3720 Floresta Way Contributor

This is a two-story single-family residence constructed in 1940 in the Cape Cod Ranch style. It is clad with wood shingle and brick, and capped with a composition shingle, cross-gable roof with a steep pitch. Roof features include boxed eaves, a dormer, and bargeboards. The property is moderately sloped and includes an integral two-car garage. Alterations include: garage door replaced.

582. 3725 Floresta Way Contributor

This is a one-story single-family residence constructed in 1937 in the Spanish Colonial Revival style with Minimal Traditional elements. It is clad with smooth stucco and wood clapboard, and capped with a clay tile, cross-gable roof with a medium pitch. Roof features include exposed rafter tails. The property is moderately sloped and includes an integral two-car garage. Alterations include: garage door replaced, replacement windows.

583. 3730 Floresta Way Contributor

This is a two-story single-family residence constructed in 1937 in the Minimal Traditional style with American Colonial Revival elements. It is clad with textured stucco, wood clapboard and wood vertical board, and capped with a composition shingle, combination gable and hipped roof with a medium pitch. Roof features include a decorative roof vent. The property is moderately sloped and includes an integral two-car garage. Alterations include: no major alterations.

584. 3733 Floresta Way Contributor

This is a two-story single-family residence constructed in 1930 in the Spanish Colonial Revival style. It is clad with smooth stucco and wood vertical board, and capped with a clay tile, cross-gable roof with a medium pitch. Roof features include a tower, and exposed rafter tails. The property is moderately sloped and includes an integral two-car garage. Alterations include: some replacement windows, walkway tiled, second story porch enclosed during period of significance.

585. 3736 Floresta Way Contributor

This is a two-story single-family residence constructed in 1931 in the Spanish Colonial Revival style. It is clad with textured stucco, and capped with a clay tile, combination roof with a low pitch. Roof features include exposed rafter tails. The property is moderately sloped and includes a detached two-car garage. Alterations include: driveway gate added, security door added, security window bars.

586. 3741 Floresta Way Contributor

This is a split level single-family residence constructed in 1939 in the Minimal Traditional style. It is clad with smooth stucco, and capped with a composition shingle, cross-hipped roof with a low pitch. Roof features include

exposed rafter tails. The property is moderately sloped and includes an integral two-car garage. Alterations include: garage door replaced.

587. 3742 Floresta Way

Contributor

National Register of Historic Places Continuation Sheet

View Park Historic District
Name of Property
Los Angeles County, CA
County and State
Name of multiple listing (if applicable)

Section number ___7 Page _82__

This is a split level single-family residence constructed in 1948 in the Minimal Ranch style. It is clad with textured stucco and wood clapboard, and capped with a composition shingle, cross-gable roof with a medium pitch. Roof features include a wall dormer. The property is moderately sloped and includes an integral two-car garage. Alterations include: garage door replaced, replacement windows, security door added.

588. 3748 Floresta Way Contributor

This is a one-story single-family residence constructed in 1947 in the Contemporary Ranch style. It is clad with textured stucco and flagstone, and capped with a composition shingle, hipped roof with a medium pitch. Roof features include boxed eaves. The property is generally flat and level and includes an integral two-car garage. Alterations include: garage door replaced.

589. 3751 Floresta Way Contributor

This is a two-story single-family residence constructed in 1936 in the Minimal Traditional style. It is clad with smooth stucco, aluminum siding, flagstone, and wood vertical board, and capped with a composition shingle, cross-hipped and shed roof with a medium pitch. Alterations include: non-original door, replacement windows, aluminum siding added.

590. 3754 Floresta Way Non-Contributor

This property is a single-family residence built in 1947 in the Traditional Ranch style. It is a Non-Contributor to the View Park Historic District because it has been altered. Alterations include: addition to upper story, brick veneer over original wall finish, landscape/hardscape altered, replacement windows, security door added.

591. 3755 Floresta Way Contributor

This is a one-story single-family residence constructed in 1937 in the Minimal Traditional style. It is clad with textured stucco, brick and wood clapboard, and capped with a composition shingle, cross-gable roof with a steep pitch. The property is generally flat and level. Alterations include: no major alterations.

592. 3760 Floresta Way Contributor

This is a two-story single-family residence constructed in 1947 in the American Colonial Revival style. It is clad with wood clapboard and textured stucco, and capped with a composition shingle, cross-gable roof with a medium pitch. Roof features include a dormer. The property is generally flat and level. Alterations include: landscape/hardscape altered, security door added, security window bars, some replacement windows.

593. 3763 Floresta Way Contributor

This is a two-story single-family residence constructed in 1937 in the Mediterranean Revival style. It is clad with textured stucco, and capped with a clay tile, combination roof with a low pitch. Roof features include exposed rafter tails. The property is generally flat and level and includes an integral two-car garage. Alterations include: awnings added, security door added, security window bars, some replacement windows, stucco over original wall finish.

594. 3768 Floresta Way Contributor

This is a one-story single-family residence constructed in 1950 in the Traditional Ranch style. It is clad with board and batten, wood clapboard, brick, and narrow wood clapboard, and capped with a composition shingle, cross gable-on-hip roof with a medium pitch. Roof features include open eaves. The property is generally flat and level

and includes an integral two-car garage. Alterations include: non-original door, security window bars, texture coating on wood clapboard and board and batten, entry porch enclosed.

595. 3801 Floresta Way Contributor

This is a two-story single-family residence constructed in 1932 in the Spanish Colonial Revival style. It is clad with

OMB No. 1024-0018

United States Department of the Interior National Park Service

National Register of Historic Places Continuation Sheet

View Park Historic District
Name of Property
Los Angeles County, CA
County and State
Name of multiple listing (if applicable)

Castian	10 1 100 h 0 11	7	Dogo	00	
Section	number	- 1	Page	ဝ၁	

smooth stucco, and capped with a composition shingle, combination gable and hipped roof with a low pitch. Roof features include exposed rafter tails. The property is generally flat and level. Alterations include: security door added, security window bars, some replacement windows, tile surround added to entry porch and window.

596. 3804 Floresta Way Contributor

This is a one-story single-family residence constructed in 1949 in the Traditional Ranch style. It is clad with board and batten, wood clapboard, textured stucco, and brick, and capped with a composition shingle, cross-gable roof with a medium pitch. Roof features include boxed eaves. The property is generally flat and level. Alterations include: landscape/hardscape altered, security gate added to porch.

597. 3807 Floresta Way Contributor

This is a one-story single-family residence constructed in 1932 in the Minimal Traditional style. It is clad with smooth stucco and wood vertical board, and capped with a composition shingle, combination roof with a medium pitch. Roof features include exposed rafter tails. The property is generally flat and level. Alterations include: security door added, security window bars, some replacement windows, addition to entry porch during period of significance, entry path and porch tiled.

598. 3810 Floresta Way Contributor

This is a one-story single-family residence constructed in 1939 in the Minimal Traditional style with French Revival elements. It is clad with textured stucco, and capped with a composition shingle, hipped roof with a steep pitch. The property is generally flat and level. Alterations include: security door added, some replacement windows.

599. 3815 Floresta Way Contributor

This is a one-story single-family residence constructed in 1948 in the Minimal Ranch style. It is clad with smooth stucco and flagstone, and capped with a composition shingle, cross-hipped roof with a low pitch. Roof features include boxed eaves. The property is generally flat and level. Alterations include: security gate added to porch, security window bars.

600. 3821 Floresta Way Contributor

This is a one-story single-family residence constructed in 1932 in the Spanish Colonial Revival style. It is clad with smooth stucco, and capped with a clay tile, cross-gable roof with a low pitch. Roof features include exposed rafter tails. The property is generally flat and level and includes an integral two-car garage. Alterations include: no major alterations.

601. 3825 Floresta Way Contributor

This is a two-story single-family residence constructed in 1931 in the Spanish Colonial Revival style. It is clad with smooth stucco and brick veneer, and capped with a clay tile, cross-gable and shed roof with a medium pitch. Roof features include exposed rafter tails. The property is on a corner and includes an integral two-car garage. Alterations include: brick veneer over original wall finish, garage door replaced, security gate added to porch.

National Register of Historic Places Continuation Sheet

View Park Historic District
Name of Property
Los Angeles County, CA
County and State
Name of multiple listing (if applicable)

Section number ___7 Page _84__

Hillcrest Drive

602. 4914 Hillcrest Dr

Contributor

This is a one-story single-family residence constructed in 1926 in the Tudor Revival style. It is clad with textured stucco and half timbering, and capped with a composition shingle, cross-hipped roof with a steep pitch. The property is generally flat and level and includes a detached garage. Alterations include: driveway gate added, replacement windows, security door added, security window bars.

603. 4915 Hillcrest Dr

Non-Contributor

This property is a single-family residence built c1925 in the Spanish Colonial Revival style. It is a Non-Contributor to the View Park Historic District because it has been altered. Alterations include: addition to rear, driveway gate added, landscape/hardscape altered, porch rail added, replacement windows, windows resized, addition over garage.

604. 4919 Hillcrest Dr

Contributor

This is a one-story single-family residence constructed in 1938 in the Minimal Traditional style. It is clad with permastone and textured stucco, and capped with a cross-gable roof with a low pitch. The property is generally flat and level. Alterations include: driveway gate added, landscape/hardscape altered, non-original door, replacement windows, stone veneer added.

605. 4920 Hillcrest Dr

Non-Contributor

This property is a single-family residence built in 1926 in the Spanish Colonial Revival style. It is a Non-Contributor to the View Park Historic District because it has been altered. Alterations include: garage door replaced, landscape/hardscape altered, addition to façade, stone cladding added, possible addition to front and rear.

606. 4924 Hillcrest Dr

Contributor

This is a one-story single-family residence constructed in 1925 in the Spanish Colonial Revival style. It is clad with textured stucco, and capped with a clay tile, combination roof with a medium pitch. The property is generally flat and level and includes a detached two-car garage. Alterations include: driveway gate added, some replacement windows.

607, 4929 Hillcrest Dr

Contributor

This is a split level single-family residence constructed in 1951 in the Minimal Traditional style. It is clad with textured stucco, brick and wood vertical board, and capped with a composition shingle, cross-hipped roof with a low pitch. Roof features include boxed eaves. The property is moderately sloped and includes an integral two-car garage. Alterations include: garage door replaced, security door added, some replacement windows.

608. 4930 Hillcrest Dr

Contributor

This is a one-story single-family residence constructed in 1926 in the Spanish Colonial Revival style. It is clad with smooth stucco, and capped with a clay tile, combination roof with a medium pitch. Roof features include a tower. The property is generally flat and level and includes a detached two-car garage. Alterations include: garage door replaced, security window bars, some replacement windows.

609. 4934 Hillcrest Dr

Contributor

This is a one-story single-family residence constructed in 1927 in the Spanish Colonial Revival style. It is clad with textured stucco and fieldstone, and capped with a clay tile, combination roof with a medium pitch. The property is generally flat and level and includes a detached garage. Alterations include: driveway gate added, landscape/hardscape altered, porch rail added, replacement windows, security door added, stone veneer added.

610. 4937 Hillcrest Dr Contributor

This is a split level single-family residence constructed in 1958 in the Mid-Century Modern style. It is clad with

National Register of Historic Places Continuation Sheet

View Park Historic District
Name of Property
Los Angeles County, CA
County and State
Name of multiple listing (if applicable)

Section number ___7 Page _85__

smooth stucco, wood vertical board and brick, and capped with a rolled asphalt, flat roof with a flat pitch. Roof features include wide, open eaves. The property is moderately sloped and includes an integral two-car garage. Alterations include: garage door replaced, some replacement windows.

611. 5100 Hillcrest Dr Non-Contributor

This property is a single-family residence built in 1939. It is a Non-Contributor to the View Park Historic District because it has been altered. Alterations include: decorative elements added, driveway gate added, garage door replaced, incompatible roofing material, landscape/hardscape altered, modified porch, non-original door, porch rail added, replacement windows, perimeter fence added.

612. 5101 Hillcrest Dr Contributor

This is a one-story single-family residence constructed in 1939 in the Minimal Traditional style. It is clad with textured stucco and wood channel drop siding, and capped with a composition shingle, cross-hipped roof with a medium pitch. The property is steeply sloped and includes a detached two-car garage. Alterations include: garage door replaced, security door added.

613. 5106 Hillcrest Dr Contributor

This is a two-story single-family residence constructed in 1939 in the American Colonial Revival style. It is clad with smooth stucco, flagstone and vinyl siding, and capped with a composition shingle, side-gable roof with a steep pitch. Roof features include dormers. The property is generally flat and level and includes an integral two-car garage. Alterations include: garage door replaced, landscape/hardscape altered, replacement windows.

614, 5109 Hillcrest Dr Non-Contributor

This property is a single-family residence built in 1932 in the Spanish Colonial Revival style. It is a Non-Contributor to the View Park Historic District because it has been altered. Alterations include: addition to upper story, brick veneer over original wall finish, driveway gate added, landscape/hardscape altered, replacement windows, security door added.

Homeland Drive

615. 3516 Homeland Dr Contributor

This is a one-story multi-family residence (three detached units) constructed in 1938 in the Minimal Traditional style. It is clad with smooth stucco and brick, and capped with a composition shingle, cross-hipped roof with a medium pitch. Roof features include open eaves. The property is on a corner and includes an integral three-car garage. Alterations include: security door added, some replacement windows.

616. 3568 Homeland Dr Contributor

This is a two-story single-family residence constructed in 1941 in the Minimal Traditional style with Streamline Moderne elements. It is clad with smooth stucco and textured stucco, and capped with a clay tile, cross-hipped roof with a low pitch. Roof features include boxed eaves. The property is on a sloped corner and includes an integral two-car garage. Alterations include: garage door replaced, security door added.

617. 3571 Homeland Dr Contributor

This is a two-story single-family residence constructed in 1939 in the Minimal Traditional style. It is clad with textured stucco, wood channel drop siding and brick, and capped with a composition shingle, cross-hipped roof with a low pitch. Roof features include exposed rafter tails. The property is on a sloped corner and includes an integral two-car garage. Alterations include: garage door replaced, stucco over original wall finish.

618. 3602 Homeland Dr Contributor

This is a two-story single-family residence constructed in 1938 in the Streamline Moderne style. It is clad with smooth stucco, and capped with a composition shingle, cross-hipped roof with a low pitch. The property is on a

National Register of Historic Places Continuation Sheet

View Park Historic District
Name of Property
Los Angeles County, CA
County and State
Name of multiple listing (if applicable)

Section number 7 Page 86

sloped corner and includes an integral three-car garage. Alterations include: no major alterations.

619. 3611 Homeland Dr Contributor

This is a split level single-family residence constructed in 1953 in the Minimal Ranch style. It is clad with textured stucco, and capped with a composition shingle, cross-gable roof with a medium pitch. The property is steeply sloped and includes an integral two-car garage. Alterations include: replacement windows, security door added.

620. 3612 Homeland Dr Contributor

This is a one-story single-family residence constructed in 1941 in the Minimal Traditional style. It is clad with smooth stucco, and capped with a composition shingle, cross-hipped roof with a low pitch. Roof features include exposed rafter tails. The property is steeply sloped and includes an integral two-car garage. Alterations include: garage door replaced.

621. 3618 Homeland Dr Non-Contributor

This property is a single-family residence built in 1933. It is a Non-Contributor to the View Park Historic District because it has been altered. Alterations include: completely altered from its original appearance.

622. 3624 Homeland Dr Non-Contributor

This property is a single-family residence built in 1938. It is a Non-Contributor to the View Park Historic District because it has been altered. Alterations include: completely altered from its original appearance.

623. 3628 Homeland Dr Contributor

This is a two-story single-family residence constructed in 1930 in the Spanish Colonial Revival style. It is clad with textured stucco, and capped with a clay tile, cross-gable roof with a medium pitch. Roof features include exposed rafter tails. The property is moderately sloped and includes an integral two-car garage. Alterations include: awning added, garage door replaced.

624. 3634 Homeland Dr Contributor

This is a two-story single-family residence constructed in 1941 in the Spanish Colonial Revival style. It is clad with smooth stucco, and capped with a clay tile, combination roof with a medium pitch. Roof features include exposed rafter tails. The property is moderately sloped and includes an integral two-car garage. Alterations include: garage door replaced.

625. 3635 Homeland Dr Contributor

This is a one-story single-family residence constructed in 1949 in the Minimal Ranch style. It is clad with smooth stucco and fieldstone, and capped with a composition shingle, cross-hipped roof with a low pitch. Roof features include open eaves. The property is on a corner and includes an integral two-car garage. Alterations include: garage door replaced, replacement windows, stucco over original wall finish.

626. 3639 Homeland Dr Contributor

This is a one-story single-family residence constructed in 1929 in the Tudor Revival style. It is clad with smooth stucco, brick and wood clapboard, and capped with a composition shingle, cross-gable roof with a steep pitch. Roof features include exposed rafter tails. The property is steeply sloped and includes an integral two-car garage. Alterations include: addition to rear, garage door replaced, landscape/hardscape altered, security window bars, some replacement windows.

627. 3640 Homeland Dr Contributor

This is a two-story single-family residence constructed in 1936 in the Monterey Revival style. It is clad with smooth stucco and wood channel drop siding, and capped with a composition shingle, cross-gable roof with a medium pitch. Roof features include exposed rafter tails. The property is moderately sloped and includes an integral two-

National Register of Historic Places Continuation Sheet

View Park Historic District
Name of Property
Los Angeles County, CA
County and State
Name of multiple listing (if applicable)

Section number 7 Page 87

car garage. Alterations include: garage door replaced, second story porch modified.

628. 3646 Homeland Dr

Contributor

This is a one-story single-family residence constructed in 1950 in the Minimal Traditional style. It is clad with smooth stucco and wood clapboard, and capped with a composition shingle, cross-gable roof with a medium pitch. Roof features include boxed eaves. The property is moderately sloped and includes an integral two-car garage. Alterations include: no major alterations.

629. 3649 Homeland Dr

Contributor

Contributor

Contributor

This is a two-story single-family residence constructed in 1937 in the Monterey Revival style. It is clad with smooth stucco, brick and wood channel drop siding, and capped with a composition shingle, combination roof with a low pitch. The property is steeply sloped and includes a detached two-car garage. Alterations include: landscape/hardscape altered, non-original door, some replacement windows.

630. 3650 Homeland Dr

This is a two-story single-family residence constructed in 1929 in the Spanish Colonial Revival style. It is clad with textured stucco, and capped with a clay tile, combination roof with a medium pitch. Roof features include exposed rafter tails. The property is moderately sloped and includes an integral two-car garage. Alterations include: garage door replaced, security window bars, some replacement windows.

631. 3656 Homeland Dr

This is a two-story single-family residence constructed in 1950 in the American Colonial Revival style. It is clad with brick and wood clapboard, and capped with a composition shingle, side-gable roof with a medium pitch. Roof features include dormer vents. The property is moderately sloped and includes a detached two-car garage. Alterations include: driveway gate added, security window bars.

632. 3657 Homeland Dr Contributor

This is a one-story single-family residence constructed in 1949 in the Tudor Revival style. It is clad with textured stucco, half timbering and wood clapboard, and capped with a composition shingle, combination gable and hipped roof with a steep pitch. Roof features include exposed rafter tails. The property is steeply sloped and includes an integral two-car garage. Alterations include: garage door replaced, security door added, security window bars, balcony railing altered.

633. 3663 Homeland Dr Contributor

This is a two-story single-family residence constructed in 1938 in the American Colonial Revival style. It is clad with smooth stucco, wood channel drop siding and brick, and capped with a composition shingle, cross-gable roof with a medium pitch. The property is steeply sloped and includes an integral two-car garage. Alterations include: replacement windows.

634. 3664 Homeland Dr Contributor

This is a two-story single-family residence constructed in 1939 in the Minimal Traditional style with Streamline Moderne elements. It is clad with smooth stucco, wood vertical board and brick, and capped with a composition shingle, cross-hipped roof with a low pitch. The property is generally flat and level and includes an integral two-car garage. Alterations include: no major alterations.

635. 3667 Homeland Dr Non-Contributor

This property is a public utility site (Homeland Reservoir Facility) built in 1930. It is a Non-Contributor to the View Park Historic District because it is a public utility property.

636. 3670 Homeland Dr Contributor

National Register of Historic Places Continuation Sheet

View Park Historic District
Name of Property
Los Angeles County, CA
County and State
Name of multiple listing (if applicable)

Section number ___7 Page _88__

This is a split level single-family residence constructed in 1950 in the Minimal Traditional style. It is clad with textured stucco, wood clapboard and wood vertical board and brick, and capped with a composition shingle, crossgable roof with a medium pitch. Roof features include a dovecote, and exposed rafter tails. The property is moderately sloped and includes an integral two-car garage. Alterations include: garage door replaced, some replacement windows.

637, 3701 Homeland Dr Non-Contributor

This property is a single-family residence built c2000s. It is a Non-Contributor to the View Park Historic District because it was constructed outside the period of significance.

638. 3702 Homeland Dr Contributor

This is a two-story single-family residence constructed in 1950 in the American Colonial Revival Ranch style. It is clad with brick and composition siding, and capped with a composition shingle, side-gable roof with a steep pitch. Roof features include exposed rafter tails. The property is moderately sloped and includes an integral two-car garage. Alterations include: garage door replaced, some replacement windows.

639. 3703 Homeland Dr Contributor

This is a two-story single-family residence constructed in 1936 in the Minimal Traditional style. It is clad with textured stucco and wood clapboard, and capped with a wood shingle, cross-hipped roof with a low pitch. Roof features include exposed rafter tails. The property is steeply sloped and includes an integral two-car garage. Alterations include: entry steps tiled, security window bars, some replacement windows, stucco over original wall finish.

640. 3709 Homeland Dr Contributor

This is a split level single-family residence constructed in 1935 in the Spanish Colonial Revival style. It is clad with textured stucco and smooth stucco, and capped with a clay tile, cross-gable and shed roof with a low pitch. Roof features include exposed rafter tails. The property is steeply sloped and includes an integral two-car garage. Alterations include: garage door replaced, landscape/hardscape altered, security door added, stucco over original wall finish.

641. 3710 Homeland Dr Contributor

This is a two-story single-family residence constructed in 1930 in the Spanish Colonial Revival style. It is clad with textured stucco, and capped with a clay tile, combination gable and shed roof with a medium pitch. The property is moderately sloped and includes an integral two-car garage. Alterations include: garage door replaced, some replacement windows, windows filled in, windows resized, balcony enclosed.

642. 3714 Homeland Dr Non-Contributor

This property is a single-family residence built in 1929. It is a Non-Contributor to the View Park Historic District because it has been altered. Alterations include: completely altered from its original appearance.

643. 3715 Homeland Dr Contributor

This is a split level single-family residence constructed in 1936 in the Spanish Colonial Revival style. It is clad with smooth stucco and wood clapboard, and capped with a clay tile, cross-hipped and shed roof with a medium pitch.

Roof features include exposed rafter tails. The property is moderately sloped and includes an integral two-car garage. Alterations include: replacement windows, windows resized, balcony rail added.

644. 3720 Homeland Dr Contributor

This is a one-story single-family residence constructed in 1938 in the Minimal Ranch style. It is clad with textured stucco, and capped with a composition shingle, cross-hipped roof with a low pitch. Roof features include exposed

National Register of Historic Places Continuation Sheet

View Park Historic District
Name of Property
Los Angeles County, CA
County and State
Name of multiple listing (if applicable)

Section number ___7 Page _89__

rafter tails. The property is moderately sloped and includes an integral two-car garage. Alterations include: security door added, security window bars.

645. 3725 Homeland Dr Contributor

This is a two-story single-family residence constructed in 1936 in the Minimal Traditional style. It is clad with smooth stucco, wood channel drop siding and wood vertical board, and capped with a composition shingle, crossgable and shed roof with a medium pitch. The property is moderately sloped and includes an integral two-car garage. Alterations include: awning added, garage door replaced, security window bars.

646. 3729 Homeland Dr Contributor

This is a one-story single-family residence constructed in 1937 in the Spanish Colonial Revival style. It is clad with smooth stucco and fieldstone, and capped with a composition shingle, cross-gable roof with a medium pitch. Roof features include exposed rafter tails. The property is moderately sloped and includes a porte cochere. Alterations include: driveway gate added.

647. 3736 Homeland Dr Contributor

This is a two-story single-family residence constructed in 1937 in the Tudor Revival style. It is clad with smooth stucco, half timbering and flagstone, and capped with a composition shingle, cross-hipped roof with a steep pitch. Roof features include a tower, exposed rafter tails, and scalloped stucco under eaves. The property is on a sloped corner and includes an integral two-car garage. Alterations include: no major alterations.

648. 3737 Homeland Dr Contributor

This is a one-story single-family residence constructed in 1938 in the Minimal Traditional style. It is clad with smooth stucco and wood channel drop siding, and capped with a composition shingle, combination gable and hipped roof with a medium pitch. Roof features include open eaves. The property is on a corner and includes an integral two-car garage. Alterations include: decorative elements added, garage door replaced, landscape/hardscape altered, non-original door, replacement windows.

Homeway Drive

649. 3603 Homeway Dr Contributor

This is a split level single-family residence constructed in 1954 in the Mid-Century Modern style. It is clad with board and batten, smooth stucco and fieldstone, and capped with a rolled asphalt, flat roof with a low pitch. Roof features include a pierced roof, wide eaves, and wide fascia boards. The property is on a steeply sloped corner and includes an integral two-car garage. Alterations include: garage door replaced, some replacement windows, solar panels added.

650. 3611 Homeway Dr Non-Contributor

This property is a single-family residence built in 1973. It is a Non-Contributor to the View Park Historic District because it was constructed outside the period of significance.

651. 3614 Homeway Dr Contributor

This is a two-story single-family residence constructed in 1934 in the Spanish Colonial Revival style. It is clad with textured stucco, and capped with a clay tile, combination gable and hipped roof with a medium pitch. Roof features include exposed rafter tails. The property is on a steeply sloped corner and includes a detached two-car garage and carport. Alterations include: no major alterations.

652. 3617 Homeway Dr Contributor

This is a two-story single-family residence constructed in 1936 in the Minimal Traditional style. It is clad with smooth stucco and wood clapboard, and capped with a composition shingle, cross-hipped roof with a low pitch.

National Register of Historic Places Continuation Sheet

View Park Historic District
Name of Property
Los Angeles County, CA
County and State
Name of multiple listing (if applicable)

Section number 7 Page 90

Roof features include exposed rafter tails. The property is steeply sloped and includes an integral two-car garage. Alterations include: garage door replaced.

653. 3620 Homeway Dr

Contributor

This is a two-story single-family residence constructed in 1929 in the Spanish Colonial Revival style. It is clad with smooth stucco, and capped with a clay tile, combination gable and hipped roof with a low pitch. Roof features include exposed rafter tails. The property is moderately sloped and includes an integral two-car garage. Alterations include: porch modified, some replacement windows.

654. 3621 Homeway Dr

Contributor

This is a two-story single-family residence constructed in 1929 in the Spanish Colonial Revival style. It is clad with textured stucco, and capped with a clay tile, cross-gable roof with a medium pitch. Roof features include a tower. The property is steeply sloped and includes an integral two-car garage. Alterations include: garage door replaced, security window bars, security gate / wall added.

655. 3629 Homeway Dr

Contributor

This is a one-story single-family residence constructed in 1949 in the Minimal Ranch style. It is clad with smooth stucco and fieldstone, and capped with a composition shingle, cross-hipped roof with a low pitch. Roof features include boxed eaves. The property is steeply sloped and includes an integral two-car garage. Alterations include: no major alterations.

656. 3634 Homeway Dr

Non-Contributor

This property is a single-family residence built in 1950 in the French Revival style. It is a Non-Contributor to the View Park Historic District because it has been altered. Alterations include: security door added, some replacement windows, windows resized, tile veneer added, secondary doors added, shutters removed.

657. 3635 Homeway Dr

Contributor

This is a two-story single-family residence constructed in 1930 in the Spanish Colonial Revival style. It is clad with smooth stucco, and capped with a clay tile, cross-hipped roof with a low pitch. Roof features include exposed rafter tails. The property is steeply sloped and includes an integral two-car garage. Alterations include: window surrounds possibly modified, non-original secondary doors.

658. 3640 Homeway Dr

Contributor

This is a one-story single-family residence constructed in 1950 in the Tudor Revival style. It is clad with smooth stucco, half timbering and brick, and capped with a composition shingle, combination gable and hipped roof with a steep pitch. Roof features include a dovecote. The property is moderately sloped and includes an integral two-car garage. Alterations include: security door added, security window bars.

659. 3641 Homeway Dr

Contributor

This is a three-and-one-half story single-family residence constructed in 1932 in the Spanish Colonial Revival style. It is clad with smooth stucco and stone, and capped with a clay tile, combination gable, shed and hipped

roof with a medium pitch. Roof features include a tower, and exposed rafter tails. The property is steeply sloped. Alterations include: decorative elements added, landscape/hardscape altered, security window bars.

660. 3646 Homeway Dr

Non-Contributor

This property is a single-family residence built in 1951. It is a Non-Contributor to the View Park Historic District because it has been altered. Alterations include: completely altered from its original appearance.

661. 3648 Homeway Dr

Contributor

National Register of Historic Places Continuation Sheet

View Park Historic District
Name of Property
Los Angeles County, CA
County and State
Name of multiple listing (if applicable)

Section number 7 Page	ge	91	
-----------------------	----	----	--

This is a two-story single-family residence constructed in 1929 in the Mediterranean Revival style. It is clad with textured stucco, and capped with a clay tile, combination gable and shed roof with a medium pitch. Roof features include exposed rafter tails. The property is generally flat and level. Alterations include: driveway gate added, some replacement windows, security gate added to entry porch.

662. 3649 Homeway Dr Contributor

This is a two-story single-family residence constructed in 1940 in the American Colonial Revival style. It is clad with smooth stucco and brick, and capped with a composition shingle, combination gable and flat roof with a low pitch. The property is generally flat and level and includes an integral two-car garage. Alterations include: perimeter fence added, security door added, skylights added, some replacement windows, solar panels added.

663. 3655 Homeway Dr Contributor

This is a one-story single-family residence constructed in 1957 in the Contemporary Ranch style. It is clad with smooth stucco, staggered wood vertical board and fieldstone, and capped with a rolled asphalt, shed roof with a low pitch. Roof features include wide eaves, and a pierced roof. The property is generally flat and level and includes an integral three-car garage. Alterations include: garage door replaced, security window bars, some replacement windows.

664. 3656 Homeway Dr Non-Contributor

This property is a single-family residence built in 1941. It is a Non-Contributor to the View Park Historic District because it has been altered. Alterations include: completely altered from its original appearance.

665. 3661 Homeway Dr Non-Contributor

This property is a single-family residence built in 1933. It is a Non-Contributor to the View Park Historic District because it has been altered. Alterations include: completely altered from its original appearance.

666. 3664 Homeway Dr Contributor

This is a two-story single-family residence constructed in 1946 in the American Colonial Revival style. It is clad with smooth stucco and wood clapboard, and capped with a wood shake, combination gable and hipped roof with a medium pitch. Roof features include boxed eaves. The property is generally flat and level and includes an integral two-car garage. Alterations include: no major alterations.

667. 3669 Homeway Dr Contributor

This is a two-story single-family residence constructed in 1938 in the Tudor Revival style. It is clad with smooth stucco, half timbering, flagstone and brick, and capped with a composition slate, cross-gable roof with a steep pitch. Roof features include a dormer. The property is on a steeply sloped corner and includes an integral two-car garage. Alterations include: some replacement windows, security gate added to entry.

Inadale Avenue

668. 4804 Inadale Ave Contributor

This is a one-story single-family residence constructed in 1960 in the Contemporary Ranch style. It is clad with smooth stucco and fieldstone, and capped with a composition shingle, gable-on-hip roof with a medium pitch. Roof features include wide, boxed eaves, and canted fascia boards. The property is on a corner and includes an integral two-car garage. Alterations include: security gate added to porch, security window bars.

669. 4805 Inadale Ave

Contributor

National Register of Historic Places Continuation Sheet

View Park Historic District
Name of Property
Los Angeles County, CA
County and State
Name of multiple listing (if applicable)

Section number ___7 Page _92__

This is a two-story single-family residence constructed in 1970 in the Contemporary Ranch style. It is clad with textured stucco and wood vertical board, and capped with a rolled asphalt, flat roof with a flat pitch. Roof features include wide, boxed eaves, and pierced roof. The property is on a corner and includes an integral two-car garage. Alterations include: garage door replaced, security gate added to porch, security window bars.

670. 4812 Inadale Ave Contributor

This is a one-story single-family residence constructed in 1969 in the Contemporary Ranch style. It is clad with smooth stucco, and capped with a composition shingle, side-gable roof with a medium pitch. Roof features include wide, open eaves, and exposed purlins. The property is generally flat and level and includes an integral two-car garage. Alterations include: security gate added to porch, solar panels added.

671. 4815 Inadale Ave Contributor

This is a one-story single-family residence constructed in 1960 in the Mid-Century Modern style. It is clad with wood vertical board, brick and smooth stucco, and capped with a rolled asphalt, flat roof with a flat pitch. Roof features include wide, boxed eaves, fascia boards, and a pierced roof. The property is moderately sloped and includes an integral three-car garage. Alterations include: garage door replaced, security door added, security window bars.

672, 4820 Inadale Ave Contributor

This is a two-story single-family residence constructed in 1965 in the Oriental Ranch style. It is clad with board and batten, wood clapboard, fieldstone and smooth stucco, and capped with a composition shake, cross gable-on-hip roof with a medium pitch. Roof features include canted fascia boards, and wide, open eaves. The property is generally flat and level and includes an integral three-car garage. Alterations include: garage door replaced, security door added, some replacement windows.

673. 4830 Inadale Ave Contributor

This is a one-story single-family residence constructed in 1959 in the Contemporary Ranch style. It is clad with smooth stucco and fieldstone, and capped with a composition shake, cross-hipped roof with a medium pitch. Roof features include canted fascia boards, and wide, boxed eaves. The property is generally flat and level and includes an integral two-car garage. Alterations include: driveway and entry clad with stone.

674. 4838 Inadale Ave Contributor

This is a one-story single-family residence constructed in 1959 in the Contemporary Ranch style. It is clad with brick, river rock, stucco and wood vertical board, and capped with a composition shingle, front-gable roof with a medium pitch. Roof features include wide, boxed eaves, exposed purlins, and fascia boards. The property is generally flat and level and includes an integral two-car garage. Alterations include: non-original doors, security gate added to porch, security window bars, driveway clad with stone.

675. 4843 Inadale Ave Contributor

This is a two-story single-family residence constructed in 1965 in the Mid-Century Modern style. It is clad with smooth stucco, and capped with a rolled asphalt, flat roof with a flat pitch. Roof features include wide, boxed eaves. The property is generally flat and level and includes an integral two-car garage. Alterations include: garage door replaced, fence added to porch.

676. 4848 Inadale Ave Contributor

This is a one-story single-family residence constructed in 1959 in the Hollywood Regency style. It is clad with smooth stucco and wood vertical board, and capped with a rolled asphalt, flat roof with a flat pitch. Roof features include fascia boards, and boxed eaves. The property is generally flat and level and includes an integral three-car

National Register of Historic Places Continuation Sheet

View Park Historic District
Name of Property
Los Angeles County, CA
County and State
Name of multiple listing (if applicable)

Section number 7 Page 93

garage. Alterations include: no major alterations.

677. 4851 Inadale Ave

Non-Contributor

This property is a single-family residence built in 1963 in the Contemporary Ranch style. It is a Non-Contributor to the View Park Historic District because it has been altered. Alterations include: driveway expanded, garage door replaced, incompatible roofing material, replacement windows, stone veneer over original wall finish, driveway replaced with pavers, pillars appear to have been altered.

678. 4854 Inadale Ave

Contributor

This is a one-story single-family residence constructed in 1958 in the Traditional Ranch style. It is clad with board and batten, fieldstone and smooth stucco, and capped with a clay tile, cross gable-on-hip roof with a medium pitch. Roof features include exposed rafter tails. The property is generally flat and level and includes an integral three-car garage. Alterations include: garage door replaced, incompatible roofing material, some replacement windows, driveway replaced with pavers.

679. 4859 Inadale Ave

Contributor

This is a one-story single-family residence constructed in 1959 in the Contemporary Ranch style. It is clad with smooth stucco and fieldstone, and capped with a composition shingle, cross-hipped roof with a medium pitch. Roof features include wide, boxed eaves, and canted fascia boards. The property is moderately sloped and includes an integral two-car garage. Alterations include: security window bars.

680. 4860 Inadale Ave

Contributor

This is a one-story single-family residence constructed in 1959 in the Traditional Ranch style. It is clad with board and batten, brick and wood clapboard, and capped with a composition shingle, cross-gable roof with a medium pitch. Roof features include exposed rafter tails, and wide eaves. The property is generally flat and level and includes an integral three-car garage. Alterations include: garage door replaced, security door added.

681. 4904 Inadale Ave

Contributor

This is a one-story single-family residence constructed in 1959 in the Contemporary Ranch style. It is clad with board and batten, fieldstone and smooth stucco, and capped with a composition shingle, cross-hipped roof with a medium pitch. Roof features include wide, boxed eaves. The property is moderately sloped and includes an integral three-car garage. Alterations include: garage door replaced, some replacement windows.

682. 4905 Inadale Ave

Non-Contributor

This property is a single-family residence built in 1972. It is a Non-Contributor to the View Park Historic District because it was constructed outside the period of significance.

683. 4911 Inadale Ave

Contributor

This is a one-story single-family residence constructed in 1962 in the Contemporary Ranch style. It is clad with smooth stucco and fieldstone, and capped with a composition shingle, cross-hipped roof with a medium pitch. Roof features include wide, boxed eaves. The property is moderately sloped and includes an integral three-car garage. Alterations include: garage door replaced, security window bars.

684. 4914 Inadale Ave

Non-Contributor

This property is a single-family residence built in 1964 in the Contemporary Ranch style. It is a Non-Contributor to the View Park Historic District because it has been altered. Alterations include: entry modified, garage door replaced, incompatible roofing material, landscape/hardscape altered, non-original doors, addition to façade, incompatible glass block added.

National Register of Historic Places Continuation Sheet

View Park Historic District
Name of Property
Los Angeles County, CA
County and State
Name of multiple listing (if applicable)

Section number 7 Page 94

685. 4921 Inadale Ave

Contributor

This is a one-story single-family residence constructed in 1963 in the Contemporary Ranch style. It is clad with pecky cedar vertical board, smooth stucco and fieldstone, and capped with a composition shake, cross-hipped roof with a medium pitch. Roof features include wide, open eaves. The property is moderately sloped and includes an integral two-car garage. Alterations include: security window bars.

686. 4924 Inadale Ave

Non-Contributor

This property is a single-family residence built in 1963. It is a Non-Contributor to the View Park Historic District because it has been altered. Alterations include: completely altered from its original appearance.

687. 4930 Inadale Ave

Non-Contributor

This property is a single-family residence built in 1970. It is a Non-Contributor to the View Park Historic District because it has been altered. Alterations include: driveway expanded, garage door replaced, replacement windows, retaining wall added, security door added, security window bars, windows resized, driveway clad with pavers.

688. 4931 Inadale Ave

Contributor

This is a two-story single-family residence constructed in 1964 in the Contemporary Ranch style. It is clad with textured stucco and fieldstone, and capped with a composition shingle, cross-hipped roof with a low pitch. Roof features include wide, boxed eaves. The property is moderately sloped and includes an integral two-car garage. Alterations include: garage door replaced, non-original door, some replacement windows.

689. 4938 Inadale Ave

Contributor

This is a split level single-family residence constructed in 1965 in the Contemporary Ranch style. It is clad with smooth stucco and fieldstone, and capped with a rolled asphalt, flat roof with a flat pitch. Roof features include wide, boxed eaves, and canted fascia boards. The property is moderately sloped and includes an integral two-car garage. Alterations include: entry steps tiled, garage door replaced, security door added, security gate added to porch, some replacement windows.

690. 4941 Inadale Ave

Non-Contributor

This property is a single-family residence built in 1963 in the Contemporary Ranch style. It is a Non-Contributor to the View Park Historic District because it has been altered. Alterations include: garage door replaced, incompatible roofing material, some replacement windows, stone veneer over original wall finish.

691. 4948 Inadale Ave

Contributor

This is a one-story single-family residence constructed in 1964 in the Mid-Century Modern style. It is clad with smooth stucco, brick and wood vertical board, and capped with a rolled asphalt, flat roof with a flat pitch. Roof features include wide, boxed eaves, and fascia boards. The property is on a sloped corner and includes an integral two-car garage. Alterations include: garage door replaced, security gate added to porch, security window bars, some replacement windows.

692. 4951 Inadale Ave

Contributor

This is a one-story single-family residence constructed in 1964 in the Contemporary Ranch style. It is clad with smooth stucco, and capped with a rolled asphalt, flat roof with a flat pitch. Roof features include wide, boxed eaves, and canted fascia boards. The property is on a sloped corner and includes an integral three-car garage. Alterations include: security gate added to porch.

National Register of Historic Places Continuation Sheet

View Park Historic District
Name of Property
Los Angeles County, CA
County and State
Name of multiple listing (if applicable)

Section number ___7 Page _95__

Keniston Avenue

693. 4613 Keniston Ave

Contributor

This is a split level single-family residence constructed in 1950 in the Tudor Revival style. It is clad with smooth stucco, wood clapboard and half timbering, and capped with a composition shingle, cross-gable roof with a steep pitch. Roof features include dormers. The property is steeply sloped and includes an integral two-car garage. Alterations include: garage door replaced, security door added, security window bars.

694. 4616 Keniston Ave

Contributor

This is a one-story single-family residence constructed in 1951 in the Minimal Ranch style. It is clad with textured stucco and brick, and capped with a composition shingle, cross-hipped roof with a medium pitch. Roof features include wide, boxed eaves. The property is on a sloped corner and includes an integral two-car garage. Alterations include: garage door replaced, some replacement windows, window surrounds added.

695. 4623 Keniston Ave

Contributor

This is a one-story single-family residence constructed in 1951 in the Minimal Ranch style. It is clad with smooth stucco and flagstone, and capped with a composition shingle, cross-hipped roof with a medium pitch. Roof features include boxed eaves. The property is on a sloped corner and includes an integral two-car garage. Alterations include: garage door replaced, non-original door.

696. 4700 Keniston Ave

Contributor

This is a two-story single-family residence constructed in 1937 in the Tudor Revival style. It is clad with smooth stucco and wood clapboard, and capped with a composition shingle, combination gable and hipped roof with a steep pitch. Roof features include a clipped gable, exposed rafter tails, and a dormer. The property is on a sloped corner and includes a detached two-car garage. Alterations include: driveway gate added, gate added to entry porch.

697. 4701 Keniston Ave

Contributor

This is a one-story single-family residence constructed in 1938 in the Minimal Traditional style. It is clad with smooth stucco, flagstone and wood clapboard, and capped with a composition shingle, cross-hipped roof with a medium pitch. Roof features include boxed eaves, and a dovecote. The property is on a sloped corner and includes an integral two-car garage. Alterations include: security door added, brick veneer added.

698. 4707 Keniston Ave

Contributor

This is a two-story single-family residence constructed in 1936 in the Minimal Traditional style. It is clad with textured stucco and wood clapboard, and capped with a composition shingle, cross-hipped and shed roof with a low pitch. Roof features include exposed rafter tails. The property is moderately sloped and includes an integral two-car garage. Alterations include: landscape/hardscape altered, some replacement windows.

699. 4713 Keniston Ave

Contributor

This is a one-story single-family residence constructed in 1935 in the Spanish Colonial Revival style. It is clad with textured stucco and flagstone, and capped with a clay tile, cross-gable roof with a low pitch. Roof features include a tower, and exposed rafter tails. The property is moderately sloped and includes a detached two-car garage. Alterations include: driveway gate added, garage door replaced.

700. 4718 Keniston Ave

Contributor

This is a two-story single-family residence constructed in 1933 in the Spanish Colonial Revival style. It is clad with textured stucco, and capped with a composition shingle, cross-gable roof with a medium pitch. Roof features

include exposed rafter tails. The property is generally flat and level and includes an integral two-car garage.

National Register of Historic Places Continuation Sheet

View Park Historic District
Name of Property
Los Angeles County, CA
County and State
Name of multiple listing (if applicable)

Section number 7 Page 96

Alterations include: incompatible roofing material, garage bay appears to have been altered.

701. 4719 Keniston Ave

Contributor

This is a one-story single-family residence constructed in 1938 in the Spanish Colonial Revival style. It is clad with smooth stucco, and capped with a clay tile, cross-gable roof with a medium pitch. Roof features include scalloped bargeboards, exposed purlins and rafter tails, and a tower. The property is moderately sloped and includes a detached garage and porte cochere. Alterations include: driveway gate added, garage door replaced.

702. 4725 Keniston Ave

Contributor

This is a two-story single-family residence constructed in 1935 in the Spanish Colonial Revival style. It is clad with smooth stucco, and capped with a clay tile, combination roof with a low pitch. Roof features include exposed rafter tails, a tower, and a turret. The property is generally flat and level and includes a detached two-car garage. Alterations include: driveway gate added, garage door replaced, replacement windows, windows resized.

703. 4733 Keniston Ave

Contributor

This is a two-story single-family residence constructed in 1932 in the Spanish Colonial Revival style. It is clad with smooth stucco, and capped with a clay tile, cross-gable and shed roof with a medium pitch. Roof features include exposed rafter tails. The property is moderately sloped and includes an integral two-car garage. Alterations include: no major alterations.

704. 4737 Keniston Ave

Contributor

This is a one-story single-family residence constructed in 1936 in the Spanish Colonial Revival style. It is clad with textured stucco, and capped with a clay tile, cross-gable roof with a medium pitch. Roof features include a tower, and exposed rafter tails. The property is moderately sloped and includes a detached two-car garage and porte cochere. Alterations include: awning added, replacement windows, chimney on façade possibly an addition.

705. 4745 Keniston Ave

Contributor

This is a split level single-family residence constructed in 1951 in the Contemporary Ranch style. It is clad with textured stucco, wood clapboard and brick, and capped with a composition shingle, cross-hipped roof with a low pitch.Roof features include wide, boxed eaves. The property is moderately sloped and includes an integral two-car garage. Alterations include: some replacement windows, entry and driveway tiled.

706. 4755 Keniston Ave

Contributor

This is a one-story single-family residence constructed in 1931 in the Spanish Colonial Revival style. It is clad with textured stucco, and capped with a clay tile, combination gable and hipped roof with a low pitch. Roof features include scalloped bargeboards, and exposed purlins and rafter tails. The property is moderately sloped and includes a detached two-car garage. Alterations include: driveway gate added, garage door replaced, some replacement windows, gate added to entry porch.

707. 4756 Keniston Ave

Contributor

This is a one-story single-family residence constructed in 1949 in the Contemporary Ranch style. It is clad with fieldstone, board and batten and smooth stucco, and capped with a rolled asphalt, flat roof with a flat pitch. Roof features include wide, boxed eaves, and fascia boards. The property is generally flat and level and includes an integral two-car garage. Alterations include: garage door replaced, non-original door, replacement windows, entry tiled, window filled in.

708. 4759 Keniston Ave

Contributor

This is a one-story single-family residence constructed in 1930 in the Spanish Colonial Revival style. It is clad with

National Register of Historic Places Continuation Sheet

View Park Historic District
Name of Property
Los Angeles County, CA
County and State
Name of multiple listing (if applicable)

Section number 7 Page 97

textured stucco, and capped with a clay tile, combination gable and hipped roof with a low pitch. Roof features include exposed purlins and rafter tails, and scalloped bargeboards. The property is on a sloped corner and includes a detached two-car garage. Alterations include: garage door replaced, some replacement windows.

709. 4801 Keniston Ave Contributor

This is a one-story single-family residence constructed in 1937 in the Spanish Colonial Revival style. It is clad with smooth stucco, and capped with a clay tile, combination gable and hipped roof with a medium pitch. Roof features include a tower, and exposed purlins and rafter tails. The property is on a sloped corner and includes a detached two-car garage. Alterations include: garage door replaced, some replacement windows, window resized, window filled in.

710. 4810 Keniston Ave Contributor

This is a two-story single-family residence constructed in 1940 in the American Colonial Revival style. It is clad with wood clapboard and smooth stucco, and capped with a composition shingle, side-gable roof with a steep pitch. Roof features include wall dormers. The property is on a sloped corner and includes an integral two-car garage. Alterations include: security door added.

711. 4811 Keniston Ave Contributor

This is a one-story single-family residence constructed in 1937 in the Minimal Traditional style. It is clad with textured stucco and brick, and capped with a composition shingle, cross-hipped roof with a medium pitch. Roof features include boxed eaves. The property is moderately sloped and includes a detached two-car garage. Alterations include: replacement windows, stucco over original wall finish.

712. 4815 Keniston Ave Contributor

This is a split level single-family residence constructed in 1939 in the Minimal Traditional style. It is clad with textured stucco, vinyl siding and fieldstone, and capped with a composition shingle, cross-hipped roof with a medium pitch. Roof features include open eaves. The property is moderately sloped and includes an integral two-car garage. Alterations include: garage door replaced, landscape/hardscape altered, replacement windows, security door added, siding replaced.

713. 4821 Keniston Ave Contributor

This is a split level single-family residence constructed in 1937 in the Minimal Traditional style. It is clad with textured stucco and brick, and capped with a composition shingle, cross-gable roof with a medium pitch. The property is moderately sloped and includes an integral two-car garage. Alterations include: brick veneer over original wall finish, replacement windows, stucco over original wall finish.

714. 4827 Keniston Ave Contributor

This is a split level single-family residence constructed in 1937 in the Minimal Traditional style. It is clad with textured stucco and wood vertical board, and capped with a composition shingle, cross-hipped roof with a low pitch. Roof features include exposed rafter tails. The property is moderately sloped and includes an integral two-car garage. Alterations include: replacement windows, security door added.

715. 4828 Keniston Ave Contributor

This is a one-story single-family residence constructed in 1948 in the Cape Cod Ranch style. It is clad with wood shingle and wood clapboard, and capped with a composition shingle, cross-hipped roof with a medium pitch. Roof features include boxed eaves. The property is generally flat and level and includes an integral two-car garage. Alterations include: security door added.

716. 4833 Keniston Ave Contributor

This is a one-story single-family residence constructed in 1936 in the Spanish Colonial Revival style. It is clad with textured stucco and brick, and capped with a clay tile, cross-gable roof with a medium pitch. Roof features include

OMB No. 1024-0018

United States Department of the Interior National Park Service

National Register of Historic Places Continuation Sheet

View Park Historic District
Name of Property
Los Angeles County, CA
County and State
Name of multiple listing (if applicable)

~		_	_	~~	
Section	number	- /	Page	98	

exposed purlins and rafter tails, a tower, and an arched wingwall over driveway. The property is moderately sloped and includes a detached two-car garage. Alterations include: driveway gate added, security door added, some replacement windows.

717. 4836 Keniston Ave Contributor

This is a one-story single-family residence constructed in 1951 in the Minimal Ranch style. It is clad with smooth stucco, and capped with a composition shake, hipped roof with a low pitch. Roof features include open eaves. The property is generally flat and level. Alterations include: landscape/hardscape altered, non-original door, perimeter fence added, replacement windows, shutters added.

718. 4839 Keniston Ave Non-Contributor

This property is a single-family residence built in 1936 in the Minimal Traditional style. It is a Non-Contributor to the View Park Historic District because it has been altered. Alterations include: security door added, security window bars, stucco over original wall finish, windows filled in, window glazing replaced.

719. 4842 Keniston Ave Contributor

This is a one-story single-family residence constructed in 1949 in the Minimal Ranch style. It is clad with smooth stucco, wood clapboard and flagstone, and capped with a composition shingle, cross-hipped roof with a medium pitch. Roof features include boxed eaves. The property is generally flat and level. Alterations include: security door added.

720. 4845 Keniston Ave Non-Contributor

This property is a single-family residence built in 1935. It is a Non-Contributor to the View Park Historic District because it has been altered. Alterations include: entry modified, incompatible roofing material, non-original door, replacement windows, skylight added.

721. 5302 Keniston Ave Non-Contributor

This property is a single-family residence built in 1949 in the Minimal Traditional style. It is a Non-Contributor to the View Park Historic District because it has been altered. Alterations include: entry steps veneered with stone, garage door replaced, non-original door, perimeter fence added, replacement windows, windows resized.

National Register of Historic Places Continuation Sheet

View Park Historic District
Name of Property
Los Angeles County, CA
County and State
Name of multiple listing (if applicable)

Section number ___7 Page _99__

Kenway Avenue

722. 3905 Kenway Ave

Non-Contributor

This property is a single-family residence built in 1996. It is a Non-Contributor to the View Park Historic District because it was constructed outside the period of significance.

723. 3915 Kenway Ave

Non-Contributor

This property is a single-family residence built in 1996. It is a Non-Contributor to the View Park Historic District because it was constructed outside the period of significance.

724. 3921 Kenway Ave

Non-Contributor

This property is a single-family residence built in 1996. It is a Non-Contributor to the View Park Historic District because it was constructed outside the period of significance.

725. 3925 Kenway Ave

Non-Contributor

This property is a single-family residence built in 1996. It is a Non-Contributor to the View Park Historic District because it was constructed outside the period of significance.

726. 3930 Kenway Ave

Contributor

This is a one-story single-family residence constructed in 1955 in the Contemporary Ranch style. It is clad with smooth stucco and flagstone, and capped with a composition shingle, cross-hipped roof with a medium pitch. Roof features include wide, boxed eaves, canted fascia boards, and exposed rafter tails. The property is steeply sloped and includes an integral two-car garage. Alterations include: garage door replaced, non-original doors.

727. 3933 Kenway Ave

Non-Contributor

This property is a single-family residence built in 1957. It is a Non-Contributor to the View Park Historic District because it has been altered. Alterations include: completely altered from its original appearance.

728. 3943 Kenway Ave

Contributor

This is a one-story single-family residence constructed in 1955 in the Minimal Ranch style. It is clad with smooth stucco, wood clapboard and flagstone, and capped with a composition shingle, cross gable-on-hip roof with a medium pitch. Roof features include boxed eaves. The property is moderately sloped and includes an integral three-car garage. Alterations include: security door added.

729. 3944 Kenway Ave

Non-Contributor

This property is a single-family residence built in 2006. It is a Non-Contributor to the View Park Historic District because it was constructed outside the period of significance.

730. 3951 Kenway Ave

Non-Contributor

This property is a single-family residence built c2000. It is a Non-Contributor to the View Park Historic District because it was constructed outside the period of significance.

731. 3956 Kenway Ave

Contributor

This is a two-story single-family residence constructed in 1955 in the American Colonial Revival style. It is clad with wood clapboard, fieldstone and brick, and capped with a composition shake, cross-gable roof with a steep pitch. Roof features include boxed eaves, and dormers. The property is steeply sloped and includes an integral three-car garage. Alterations include: stone veneer over original wall finish.

OMB No. 1024-0018

United States Department of the Interior National Park Service

National Register of Historic Places Continuation Sheet

View Park Historic District
Name of Property
Los Angeles County, CA
County and State
Name of multiple listing (if applicable)

Section number ___7 Page _100

This is a two-story single-family residence constructed in 1951 in the Mediterranean Revival style. It is clad with smooth stucco and brick, and capped with a clay tile, hipped roof with a medium pitch. The property is moderately sloped and includes an integral two-car garage. Alterations include: garage door replaced, decorative iron added.

733. 3962 Kenway Ave Contributor

This is a one-story single-family residence constructed in 1961 in the Mid-Century Modern style. It is clad with brick and smooth stucco, and capped with a rolled asphalt, flat roof with a flat pitch. The property is steeply sloped and includes an integral three-car garage. Alterations include: garage door replaced.

734. 3965 Kenway Ave Contributor

This is a one-story single-family residence constructed in 1949 in the Spanish Colonial Revival style. It is clad with smooth stucco and brick, and capped with a clay tile, combination gable and hipped roof with a medium pitch. Alterations include: no major alterations.

735. 3974 Kenway Ave Contributor

This is a one-story single-family residence constructed in 1959 in the Contemporary Ranch style. It is clad with smooth stucco, and capped with a rolled asphalt, combination roof with a low and flat pitch. Roof features include wide, boxed eaves, and fascia boards. The property is moderately sloped and includes an integral three-car garage. Alterations include: courtyard enclosure added.

736. 3975 Kenway Ave Contributor

This is a split level single-family residence constructed in 1955 in the Contemporary Ranch style. It is clad with wood clapboard, flagstone and textured stucco, and capped with a composition shingle, cross-hipped roof with a medium pitch. Roof features include wide, boxed eaves. The property is moderately sloped and includes an integral three-car garage. Alterations include: security gate added to porch.

737. 4004 Kenway Ave Contributor

This is a one-and-a-half-story single-family residence constructed in 1954 in the Traditional Ranch style. It is clad with wood clapboard, brick and smooth stucco, and capped with a composition shake, combination roof with a steep pitch. Roof features include exposed rafter tails, a dovecote, and a dormer. The property is generally flat and level and includes an integral two-car garage. Alterations include: driveway gate added, garage door replaced, perimeter fence added, some replacement windows.

738. 4005 Kenway Ave Contributor

This is a one-story single-family residence constructed in 1952 in the Contemporary Ranch style. It is clad with smooth stucco and brick, and capped with a composition shingle, hipped roof with a medium pitch. Roof features include boxed eaves. The property is generally flat and level and includes an integral three-car garage. Alterations include: no major alterations.

739. 4013 Kenway Ave Contributor

This is a one-story single-family residence constructed in 1951 in the Contemporary Ranch style. It is clad with smooth stucco, brick and wood vertical board, and capped with a rolled asphalt, combination shed and flat roof with a low pitch. Roof features include wide, boxed eaves, and fascia boards. The property is generally flat and level and includes an integral two-car garage. Alterations include: garage door replaced, replacement windows, security gate added to porch.

740. 4016 Kenway Ave Non-Contributor

This property is a single-family residence built in 1951. It is a Non-Contributor to the View Park Historic District because it has been altered. Alterations include: driveway gate added, garage door replaced, non-original door,

National Register of Historic Places Continuation Sheet

View Park Historic District
Name of Property
Los Angeles County, CA
County and State
Name of multiple listing (if applicable)

Section number ___7 Page _101

perimeter wall added, replacement windows, frosted glass panel screen added, residence partially obscured.

741. 4021 Kenway Ave Contributor

This is a split level single-family residence constructed in 1956 in the Contemporary Ranch style. It is clad with board and batten, tile and smooth stucco, and capped with a composition shake, cross gable-on-hip roof with a medium pitch. Roof features include boxed eaves, and canted fascia boards. The property is generally flat and level and includes an integral three-car garage. Alterations include: garage door replaced, incompatible roofing material, entry veneered with tile, tile over original wall finish.

742. 4022 Kenway Ave Contributor

This is a one-story single-family residence constructed in 1953 in the Traditional Ranch style. It is clad with board and batten, wood clapboard, smooth stucco and brick, and capped with a composition shake, gable-on-hip roof with a medium pitch. Roof features include exposed purlins and rafter tails, and flared eaves. The property is generally flat and level and includes an integral two-car garage. Alterations include: no major alterations.

743. 4028 Kenway Ave Non-Contributor

This property is a single-family residence built in 1953. It is a Non-Contributor to the View Park Historic District because it has been altered. Alterations include: entry steps tiled, garage door replaced, landscape/hardscape altered, non-original door, replacement windows, stone veneer over original wall finish, window surrounds modified, windows possibly resized, driveway replaced with pavers.

744. 4029 Kenway Ave Non-Contributor

This property is a single-family residence built in 1954. It is a Non-Contributor to the View Park Historic District because it has been altered. Alterations include: completely altered from its original appearance.

745. 4036 Kenway Ave Non-Contributor

This property is a single-family residence built in 1955 in the Minimal Ranch style. It is a Non-Contributor to the View Park Historic District because it has been altered. Alterations include: garage door replaced, landscape/hardscape altered, non-original door, replacement windows, window surrounds added.

746. 4044 Kenway Ave Contributor

This is a one-story single-family residence constructed in 1956 in the Oriental Ranch style. It is clad with smooth stucco, wood board and fieldstone, and capped with a composition shingle, cross gable-on-hip roof with a steep pitch. Roof features include flared eaves, and open eaves. The property is generally flat and level. Alterations include: driveway gate added, non-original door, replacement windows, windows filled in, windows resized, window surrounds modified.

747. 4045 Kenway Ave Non-Contributor

This property is a single-family residence built in 1953. It is a Non-Contributor to the View Park Historic District because it has been altered. Alterations include: completely altered from its original appearance.

748. 4050 Kenway Ave Contributor

This is a two-story single-family residence constructed in 1950 in the American Colonial Revival style. It is clad with smooth stucco, and capped with a composition shingle, side-gable roof with a medium pitch. Roof features include boxed eaves, and dormers. The property is generally flat and level and includes a detached three-car garage and two porte cocheres. Alterations include: driveway gate added, security door added.

749. 4057 Kenway Ave Contributor

This is a one-story single-family residence constructed in 1950 in the Traditional Ranch style. It is clad with board and batten, brick and wood clapboard, and capped with a composition shingle, cross-gable roof with a medium

National Register of Historic Places Continuation Sheet

View Park Historic District
Name of Property
Los Angeles County, CA
County and State
Name of multiple listing (if applicable)

Section number 7 Page 102

pitch. Roof features include dormers, and a cupola. The property is generally flat and level and includes an integral three-car garage. Alterations include: garage door replaced, security door added.

750. 4058 Kenway Ave Contributor

This is a one-story single-family residence constructed in 1949 in the Contemporary Ranch style. It is clad with textured stucco and brick, and capped with a composition shingle, cross-hipped roof with a low pitch. Roof features include wide, boxed eaves, and canted fascia boards. The property is generally flat and level and includes an integral one-car garage. Alterations include: security door added, some replacement windows.

751. 4065 Kenway Ave

Non-Contributor

This property is a single-family residence built in 1955. It is a Non-Contributor to the View Park Historic District because it has been altered. Alterations include: completely altered from its original appearance.

752. 4070 Kenway Ave Contributor

This is a two-story single-family residence constructed in 1951 in the Monterey Revival style. It is clad with wood vertical board, brick and smooth stucco, and capped with a composition shingle, side-gable roof with a medium pitch. Roof features include wide, boxed eaves, and exposed rafter tails. The property is generally flat and level and includes an integral two-car garage. Alterations include: brick veneer over original wall finish, garage door replaced, security door added, security window bars.

753. 4073 Kenway Ave Non-Contributor

This property is a single-family residence built in 1950 in the Minimal Ranch style. It is a Non-Contributor to the View Park Historic District because it has been altered. Alterations include: garage door replaced, non-original door, replacement windows, windows resized, vinyl siding added.

754. 4104 Kenway Ave Contributor

This is a two-story single-family residence constructed in 1950 in the American Colonial Revival style. It is clad with wood channel drop siding and smooth stucco, and capped with a composition shingle, combination side-gable and flat roof with a medium and flat pitch. Roof features include boxed eaves. The property is generally flat and level and includes an integral three-car garage. Alterations include: security door added.

755. 4105 Kenway Ave Contributor

This is a one-story single-family residence constructed in 1952 in the Contemporary Ranch style. It is clad with smooth stucco, flagstone and wood vertical board, and capped with a clay tile, cross-hipped roof with a medium pitch. Roof features include boxed eaves. The property is generally flat and level and includes an integral two-car garage. Alterations include: garage door replaced, incompatible roofing material, replacement windows, security door added, window surrounds added.

756. 4115 Kenway Ave Non-Contributor

This property is a single-family residence built in 1951. It is a Non-Contributor to the View Park Historic District because it has been altered. Alterations include: completely altered from its original appearance.

757. 4116 Kenway Ave Contributor

This is a one-story single-family residence constructed in 1950 in the French Ranch style. It is clad with smooth stucco, brick and wood vertical board, and capped with a composition shingle, cross-hipped roof with a steep

pitch. Roof features include boxed and flared eaves, and dormers. The property is generally flat and level and includes an integral two-car garage. Alterations include: driveway gate added.

758. 4124 Kenway Ave Contributor

This is a one-story single-family residence constructed in 1952 in the Traditional Ranch style. It is clad with board

National Register of Historic Places Continuation Sheet

View Park Historic District
Name of Property
Los Angeles County, CA
County and State
Name of multiple listing (if applicable)

	Section	number	7	Page	103
--	---------	--------	---	------	-----

and batten, wood clapboard and flagstone, and capped with a composition shake, cross-gable roof with a steep pitch. Roof features include dovecotes, exposed purlins and rafter tails, and flared eaves. The property is generally flat and level and includes an integral two-car garage. Alterations include: security window bars.

759. 4125 Kenway Ave Contributor

This is a two-story single-family residence constructed in 1951 in the American Colonial Revival style. It is clad with brick and smooth stucco, and capped with a composition shake, cross-hipped roof with a medium pitch. Roof features include wall dormers. The property is generally flat and level. Alterations include: driveway gate added.

760. 4129 Kenway Ave Non-Contributor

This property is a single-family residence built in 1953. It is a Non-Contributor to the View Park Historic District because it has been altered. Alterations include: non-original door, replacement windows, stone veneer over original wall finish, walkway veneered with stone, quoins added, decorative window surrounds added, driveway veneered with stone.

761. 4139 Kenway Ave Contributor

This is a two-story single-family residence constructed in 1951 in the Minimal Traditional style. It is clad with smooth stucco, wood vertical board and brick, and capped with a composition shingle, cross gable-on-hip roof with a low pitch. Roof features include boxed eaves. The property is generally flat and level and includes a detached three-car garage. Alterations include: no major alterations.

762. 4144 Kenway Ave Contributor

This is a one-story single-family residence constructed in 1951 in the Minimal Ranch style. It is clad with smooth stucco, flagstone and wood channel drop siding, and capped with a composition tile, combination gable and hipped roof with a medium pitch. Roof features include boxed eaves. The property is on a sloped corner and includes an integral three-car garage. Alterations include: garage door replaced, incompatible roofing material, security window bars.

National Register of Historic Places Continuation Sheet

View Park Historic District
Name of Property
Los Angeles County, CA
County and State
Name of multiple listing (if applicable)

Section number ___7 Page _104

Knoll Crest Ave

763. 3452 Knoll Crest Ave

Contributor

This is a one-story single-family residence constructed in 1925 in the Spanish Colonial Revival style. It is clad with textured stucco, and capped with a clay tile, cross-hipped roof with a medium pitch. Roof features include exposed rafter tails. The property is on a sloped corner and includes an integral two-car garage. Alterations include: landscape/hardscape altered, security door added, security window bars, some replacement windows, stucco over original wall finish.

764. 3453 Knoll Crest Ave

Contributor

This is a one-story single-family residence constructed in 1928 in the Spanish Colonial Revival style. It is clad with textured stucco, and capped with a clay tile, cross-gable roof with a medium pitch. Roof features include a tower, and brackets. The property is on a sloped corner and includes an integral two-car garage. Alterations include: garage door replaced, entry re-clad, hardscape altered.

765. 3458 Knoll Crest Ave

Non-Contributor

This property is a single-family residence built in 1925. It is a Non-Contributor to the View Park Historic District because it has been altered. Alterations include: decorative elements added, driveway gate added, entry steps tiled, replacement windows, security door added, security window bars, carport added, fence added, porch possibly enclosed.

766. 3459 Knoll Crest Ave

Contributor

This is a one-story single-family residence constructed in 1925 in the Tudor Revival style. It is clad with brick, and capped with a composition shingle, cross-hipped roof with a steep pitch. The property is generally flat and level and includes a detached two-car garage. Alterations include: entry porch screened.

767. 3464 Knoll Crest Ave

Non-Contributor

This property is a single-family residence built in 1926. It is a Non-Contributor to the View Park Historic District because it has been altered. Alterations include: decorative elements added, driveway gate added, landscape/hardscape altered, replacement windows, security door added, security window bars.

768. 3465 Knoll Crest Ave

Contributor

This is a one-story single-family residence constructed in 1925 in the Spanish Colonial Revival style. It is clad with textured stucco, and capped with a clay tile, cross-gable roof with a medium pitch. The property is generally flat and level and includes a detached two-car garage. Alterations include: driveway gate added, garage door replaced, replacement windows, security door added.

769. 3470 Knoll Crest Ave

Contributor

This is a one-story single-family residence constructed in 1925 in the Tudor Revival style. It is clad with textured stucco and half timbering, and capped with a composition shingle, clipped-gable roof with a steep pitch. The property is generally flat and level and includes a detached two-car garage. Alterations include: driveway gate added, security door added, security window bars.

770. 3471 Knoll Crest Ave

Contributor

This is a one-story single-family residence constructed in 1925 in the Tudor Revival style. It is clad with brick and half timbering, and capped with a composition shingle, combination roof with a steep pitch. The property is generally flat and level and includes a detached two-car garage. Alterations include: driveway gate added, security window bars.

771. 3476 Knoll Crest Ave

Non-Contributor

National Register of Historic Places Continuation Sheet

View Park Historic District
Name of Property
Los Angeles County, CA
County and State
Name of multiple listing (if applicable)

Section number <u>7</u> Page <u>105</u>

This property is a single-family residence built in 1925. It is a Non-Contributor to the View Park Historic District because it has been altered. Alterations include: awning added, decorative elements added, driveway gate added, perimeter fence added, replacement windows, security door added, security window bars, walkway tiled.

772. 3477 Knoll Crest Ave Contributor

This is a one-story single-family residence constructed in 1925 in the Tudor Revival style. It is clad with smooth stucco and half timbering, and capped with a composition shingle, cross-gable roof with a steep pitch. Roof features include exposed rafter tails. The property is generally flat and level and includes a detached two-car garage. Alterations include: awning added, landscape/hardscape altered, non-original door, security window bars, some replacement windows, front entry altered, hardscape altered.

773. 3482 Knoll Crest Ave Non-Contributor

This property is a single-family residence built in 1925. It is a Non-Contributor to the View Park Historic District because it has been altered. Alterations include: garage door replaced, security door added, some replacement windows, windows resized.

774. 3483 Knoll Crest Ave Non-Contributor

This property is a single-family residence built in 1924. It is a Non-Contributor to the View Park Historic District because it has been altered. Alterations include: awning added, driveway gate added, garage door replaced, security door added, security window bars, some replacement windows, stucco over original wall finish, addition above garage, incompatible roofing material, fieldstone added.

775. 3500 Knoll Crest Ave Non-Contributor

This property is a single-family residence built in 1925. It is a Non-Contributor to the View Park Historic District because it has been altered. Alterations include: garage door replaced, landscape/hardscape altered, replacement windows, stone veneer over original wall finish, windows filled in.

776. 3501 Knoll Crest Ave Contributor

This is a two-story single-family residence constructed in 1933 in the Spanish Colonial Revival style. It is clad with textured stucco, and capped with a clay tile, combination roof with a medium pitch. Roof features include exposed rafter tails. The property is moderately sloped and includes a detached two-car garage and porte cochere. Alterations include: driveway gate added, garage door replaced, replacement windows, stucco over original wall finish, balconettes added, tile added to entry steps and door surround, driveway altered.

777. 3506 Knoll Crest Ave Contributor

This is a two-story single-family residence constructed in 1926 in the Tudor Revival style. It is clad with smooth stucco, and capped with a composition shingle, cross-gable roof with a steep pitch. Roof features include flared eaves. The property is moderately sloped and includes a detached two-car garage. Alterations include: driveway gate added, some replacement windows.

778. 3507 Knoll Crest Ave Contributor

This is a one-story single-family residence constructed in 1952 in the Minimal Ranch style. It is clad with smooth stucco, and capped with a composition shingle, cross-hipped roof with a medium pitch. The property is moderately sloped and includes an integral two-car garage. Alterations include: garage door replaced, replacement windows, security door added.

779. 3512 Knoll Crest Ave Contributor

This is a two-story single-family residence constructed in 1925 in the Spanish Colonial Revival style. It is clad with

National Register of Historic Places Continuation Sheet

View Park Historic District
Name of Property
Los Angeles County, CA
County and State
Name of multiple listing (if applicable)

Section number ___7 Page _106

smooth stucco, and capped with a clay tile, combination hipped and flat roof with a medium pitch. Roof features include decorative brackets. The property is generally flat and level and includes a detached garage. Alterations include: driveway gate added, security window bars, some replacement windows.

780. 3513 Knoll Crest Ave Contributor

This is a one-story single-family residence constructed in 1924 in the Tudor Revival style. It is clad with smooth stucco, and capped with a composition shingle, clipped-gable roof with a steep pitch. Roof features include exposed rafter tails, and bargeboards. The property is generally flat and level and includes a detached two-car garage. Alterations include: driveway gate added, garage door replaced, landscape/hardscape altered, non-original door, replacement windows.

781. 3519 Knoll Crest Ave Contributor

This is a split level single-family residence constructed in 1936 in the Minimal Traditional style. It is clad with smooth stucco and wood clapboard, and capped with a composition shingle, cross-hipped roof with a low pitch. Roof features include exposed rafter tails, and a dormer. The property is generally flat and level and includes an integral two-car garage. Alterations include: no major alterations.

782. 3520 Knoll Crest Ave Contributor

This is a one-story single-family residence constructed in 1948 in the Minimal Traditional style. It is clad with smooth stucco, and capped with a composition shingle, cross-hipped roof with a medium pitch. Roof features include boxed eaves. The property is moderately sloped and includes an integral two-car garage. Alterations include: garage door replaced, landscape/hardscape altered, security door added, security window bars.

783. 3524 Knoll Crest Ave Non-Contributor

This property is a single-family residence built in 1926 in the Spanish Colonial Revival style. It is a Non-Contributor to the View Park Historic District because it has been altered. Alterations include: driveway gate added, stucco over original wall finish, windows resized, security gate added to porch, decorative elements removed.

OMB No. 1024-0018

United States Department of the Interior National Park Service

National Register of Historic Places Continuation Sheet

View Park Historic District
Name of Property
Los Angeles County, CA
County and State
Name of multiple listing (if applicable)

Section number ___7 Page _107

Lorado Way

784. 3704 Lorado Way

Contributor

This is a split level single-family residence constructed in 1951 in the Minimal Ranch style. It is clad with smooth stucco and wood clapboard, and capped with a composition shingle, hipped roof with a low pitch. Roof features include boxed eaves. The property is on a steeply sloped corner and includes an integral two-car garage. Alterations include: garage door replaced, security door added, security window bars.

785. 3714 Lorado Way

Contributor

This is a one-story single-family residence constructed in 1931 in the Spanish Colonial Revival style. It is clad with textured stucco, and capped with a clay tile, cross-gable roof with a low pitch. Roof features include exposed rafter tails. The property is generally flat and level and includes an integral two-car garage. Alterations include: security door added.

786. 3716 Lorado Way

Contributor

This is a one-story single-family residence constructed in 1936 in the Minimal Traditional style. It is clad with wood clapboard, brick and wood vertical board, and capped with a composition shingle, cross-hipped roof with a steep pitch. The property is generally flat and level and includes an integral two-car garage. Alterations include: decorative elements added, garage door replaced.

787. 3724 Lorado Way

Contributor

This is a one-story single-family residence constructed in 1930 in the Spanish Colonial Revival style. It is clad with smooth stucco and brick, and capped with a clay tile, combination gable and hipped roof with a medium pitch. Roof features include exposed purlins and rafter tails. The property is generally flat and level and includes an integral one-car garage. Alterations include: non-original door, replacement windows, security window bars.

788. 3730 Lorado Way

Contributor

This is a one-story single-family residence constructed in 1940 in the Minimal Traditional style. It is clad with smooth stucco, wood clapboard, fieldstone, and brick, and capped with a composition shingle, cross-gable roof with a medium pitch. Roof features include exposed rafter tails. The property is generally flat and level and includes an integral two-car garage. Alterations include: entry floor tiled, entry steps tiled, replacement windows, security window bars.

789. 3734 Lorado Way

Contributor

This is a one-story single-family residence constructed in 1939 in the Tudor Revival style. It is clad with smooth stucco, half timbering, wood clapboard and brick, and capped with a composition shingle, cross-gable roof with a steep pitch. Roof features include exposed rafter tails. The property is generally flat and level and includes an integral two-car garage. Alterations include: garage door replaced, non-original door.

790. 3744 Lorado Way

Contributor

This is a two-story single-family residence constructed in 1932 in the Spanish Colonial Revival style. It is clad with textured stucco, and capped with a clay tile, cross-gable and shed roof with a medium pitch. Roof features include exposed purlins and rafter tails. The property is generally flat and level and includes an integral two-car garage. Alterations include: garage door replaced, security window bars.

791. 3745 Lorado Way

Contributor

This is a two-story single-family residence constructed in 1932 in the Spanish Colonial Revival style. It is clad with textured stucco and brick, and capped with a clay tile, cross-gable and shed roof with a low pitch. Roof features include exposed rafter tails. The property is generally flat and level and includes an integral two-car garage. Alterations include: brick veneer over original wall finish, garage door replaced, landscape/hardscape altered, non-

National Register of Historic Places Continuation Sheet

View Park Historic District
Name of Property
Los Angeles County, CA
County and State
Name of multiple listing (if applicable)

Section number 7 Page 108

original door, perimeter fence added, some replacement windows.

792. 3752 Lorado Way

Contributor

This is a one-story single-family residence constructed in 1932 in the Spanish Colonial Revival style. It is clad with textured stucco, and capped with a clay tile, combination roof with a low pitch. Roof features include a tower, and exposed purlins and rafter tails. The property is moderately sloped and includes an integral two-car garage. Alterations include: entry floor veneered with stone, entry steps veneered with stone, some replacement windows.

793. 3753 Lorado Way

Contributor

This is a two-story single-family residence constructed in 1933 in the Spanish Colonial Revival style. It is clad with smooth stucco, and capped with a clay tile, combination roof with a low pitch. Roof features include exposed rafter tails. The property is generally flat and level and includes a detached two-car garage. Alterations include: no major alterations.

794. 3757 Lorado Way

Contributor

This is a one-story single-family residence constructed in 1937 in the Spanish Colonial Revival style. It is clad with textured stucco, and capped with a clay tile, cross-gable roof with a medium pitch. Roof features include scalloped bargeboards, and exposed rafter tails. The property is on a sloped corner and includes an integral three-car garage. Alterations include: garage door replaced, perimeter fence added, some replacement windows.

795. 3758 Lorado Way

Contributor

This is a one-story single-family residence constructed in 1950 in the Minimal Ranch style. It is clad with smooth stucco and wood clapboard, and capped with a composition shingle, cross-hipped roof with a medium pitch. Roof features include open eaves. The property is moderately sloped and includes an integral two-car garage. Alterations include: security door added, security window bars.

796. 3800 Lorado Way

Non-Contributor

This property is a single-family residence built in 1931. It is a Non-Contributor to the View Park Historic District because it has been altered. Alterations include: garage door replaced, replacement windows, windows filled in, windows resized, balcony modified.

797. 3814 Lorado Way

Contributor

This is a split level single-family residence constructed in 1931 in the Spanish Colonial Revival style. It is clad with textured stucco, and capped with a clay tile, combination gable and hipped roof with a medium pitch. Roof features include exposed rafter tails. The property is moderately sloped and includes an integral two-car garage. Alterations include: garage door replaced, some replacement windows.

798. 3818 Lorado WayContributor

This is a one-story single-family residence constructed in 1938 in the Minimal Traditional style. It is clad with smooth stucco and wood clapboard, and capped with a composition shingle, cross-gable roof with a medium pitch. Roof features include exposed rafter tails. The property is moderately sloped and includes an integral two-car garage. Alterations include: entry floor tiled, entry steps tiled, garage door replaced, security door added, some replacement windows.

799. 3823 Lorado Way

Contributor

This is a one-story single-family residence constructed in 1938 in the Minimal Traditional style with American Colonial Revival elements. It is clad with smooth stucco and wood clapboard, and capped with a composition shingle, cross-gable roof with a medium pitch. The property is generally flat and level and includes an integral two-car garage. Alterations include: garage door replaced, some replacement windows, shutters possibly non-original.

National Register of Historic Places Continuation Sheet

View Park Historic District
Name of Property
Los Angeles County, CA
County and State
Name of multiple listing (if applicable)

Section number ___7 Page _109

800. 3828 Lorado Way Non-Contributor

This property is a single-family residence built in 1939. It is a Non-Contributor to the View Park Historic District because it has been altered. Alterations include: garage door replaced, non-original door, replacement windows, stucco over original wall finish, wood cladding added.

801. 3831 Lorado Way Contributor

This is a two-story single-family residence constructed in 1950 in the Minimal Ranch style. It is clad with wood clapboard and smooth stucco, and capped with a composition shingle, cross-hipped roof with a medium pitch. Roof features include exposed rafter tails. The property is generally flat and level and includes an integral two-car garage. Alterations include: entry floor tiled, entry steps tiled, security door added, security window bars, some replacement windows.

802. 3836 Lorado Way Contributor

This is a one-story single-family residence constructed in 1949 in the Minimal Ranch style. It is clad with smooth stucco and wood clapboard, and capped with a clay tile, cross-gable roof with a medium pitch. Roof features include boxed eaves. The property is moderately sloped and includes an integral two-car garage. Alterations include: incompatible roofing material, security door added.

803. 3839 Lorado Way Non-Contributor

This property is a single-family residence built in 1940. It is a Non-Contributor to the View Park Historic District because it has been altered. Alterations include: completely altered from its original appearance.

804. 3842 Lorado Way Contributor

This is a two-story single-family residence constructed in 1938 in the Monterey Revival style. It is clad with smooth stucco, vinyl siding and brick, and capped with a composition shingle, hipped roof with a medium pitch. Roof features include exposed rafter tails. The property is moderately sloped and includes an integral three-car garage. Alterations include: replacement windows, security window bars, vinyl siding added, non-original secondary door.

805. 3847 Lorado Way Contributor

This is a two-story single-family residence constructed in 1951 in the Traditional Ranch style. It is clad with brick, wood clapboard, board and batten, and textured stucco, and capped with a composition shingle, cross-gable roof with a steep pitch. Roof features include exposed rafter tails. The property is generally flat and level and includes an integral two-car garage. Alterations include: landscape/hardscape altered, non-original door, some replacement windows.

806. 3850 Lorado Way Contributor

This is a one-story multi-family residence (a duplex) constructed in 1937 in the Minimal Traditional style. It is clad with smooth stucco and wood clapboard, and capped with a composition shingle, cross-gable roof with a medium pitch. Roof features include exposed rafter tails. The property is moderately sloped and includes an integral three-car garage. Alterations include: garage door replaced, security door added, security window bars.

807. 3853 Lorado Way Contributor

This is a one-story single-family residence constructed in 1947 in the Minimal Traditional style. It is clad with textured stucco, and capped with a composition shingle, cross-hipped roof with a low pitch. The property is

generally flat and level and includes an integral two-car garage. Alterations include: garage door replaced, some replacement windows.

808. 3859 Lorado Way Contributor

This is a two-story single-family residence constructed in 1938 in the American Colonial Revival Ranch style. It is

National Register of Historic Places Continuation Sheet

View Park Historic District
Name of Property
Los Angeles County, CA
County and State
Name of multiple listing (if applicable)

Section number ___7 Page _110

clad with smooth stucco and wood clapboard, and capped with a composition shingle, side-gable roof with a medium pitch. The property is generally flat and level and includes an integral two-car garage. Alterations include: entry modified.

809. 3860 Lorado Way Contributor

This is a one-story single-family residence constructed in 1938 in the Minimal Traditional style. It is clad with textured stucco, fieldstone and wood clapboard, and capped with a composition shingle, cross-hipped roof with a low pitch. Roof features include exposed rafter tails. The property is moderately sloped and includes a detached two-car garage. Alterations include: driveway gate added, garage door replaced, non-original door, perimeter fence added, replacement windows, stone veneer over original wall finish, stucco over original wall finish.

810. 3912 Lorado Way Contributor

This is a one-story single-family residence constructed in 1948 in the Minimal Traditional style. It is clad with wood vertical board, wood clapboard, brick, and smooth stucco, and capped with a composition shingle, side-gable roof with a medium pitch. Roof features include boxed eaves. The property is moderately sloped and includes an integral two-car garage. Alterations include: garage door replaced.

811. 3919 Lorado Way Non-Contributor

This property is a single-family residence built in 1949 in the Minimal Traditional style. It is a Non-Contributor to the View Park Historic District because it has been altered. Alterations include: driveway expanded, garage door replaced, non-original door, replacement windows, windows resized, balcony rail added, balcony floor tiled.

812. 3920 Lorado Way Non-Contributor

This property is a single-family residence built in 1947. It is a Non-Contributor to the View Park Historic District because it has been altered. Alterations include: addition to rear, addition to upper story, garage door replaced, replacement windows, stucco over original wall finish.

813. 3925 Lorado Way Contributor

This is a split level single-family residence constructed in 1949 in the Minimal Ranch style. It is clad with smooth stucco and stone, and capped with a composition shingle, hipped roof with a low pitch. Roof features include wide, boxed eaves. The property is generally flat and level and includes an integral two-car garage. Alterations include: garage door replaced, non-original door, replacement windows, stone veneer over original wall finish, driveway replaced with pavers.

814. 3930 Lorado Way Contributor

This is a one-story single-family residence constructed in 1946 in the Minimal Traditional style. It is clad with textured stucco and flagstone, and capped with a composition shingle, cross-hipped and shed roof with a medium pitch. The property is moderately sloped and includes an integral two-car garage. Alterations include: security door added.

815. 3935 Lorado Way Contributor

This is a one-story single-family residence constructed in 1952 in the Traditional Ranch style. It is clad with board and batten, wood clapboard and fieldstone, and capped with a composition shake, cross-gable on hip roof with a

medium pitch. Roof features include exposed purlins and rafter tails. The property is generally flat and level and includes an integral two-car garage. Alterations include: garage door replaced, landscape/hardscape altered.

816. 3938 Lorado Way Contributor

This is a one-story single-family residence constructed in 1950 in the Traditional Ranch style. It is clad with wood shingle and fieldstone, and capped with a composition shingle, cross-hipped roof with a low pitch. Roof features

National Register of Historic Places Continuation Sheet

View Park Historic District
Name of Property
Los Angeles County, CA
County and State
Name of multiple listing (if applicable)

~		_	_	
Section	number	- /	Page	111

include wide, boxed eaves. The property is moderately sloped and includes an integral two-car garage. Alterations include: garage door replaced, walkway veneered with brick.

817. 3941 Lorado Way

Non-Contributor

This property is a single-family residence built in 1950. It is a Non-Contributor to the View Park Historic District because it has been altered. Alterations include: garage door replaced, landscape/hardscape altered, non-original door, replacement windows, non-original window and door surrounds, rail added to walkway.

818. 3948 Lorado Way

Contributor

This is a one-story single-family residence constructed in 1948 in the Minimal Ranch style. It is clad with wood clapboard, wood vertical board and fieldstone, and capped with a composition shingle, cross-hipped roof with a medium pitch. Roof features include open eaves. The property is on a sloped corner and includes an integral two-car garage. Alterations include: no major alterations.

819. 3951 Lorado Way

Contributor

This is a one-story single-family residence constructed in 1946 in the Minimal Traditional style. It is clad with smooth stucco and wood clapboard, and capped with a composition shake, cross-gable roof with a medium pitch. Roof features include boxed eaves. The property is generally flat and level and includes an integral two-car garage. Alterations include: garage door replaced.

820. 3959 Lorado Way

Contributor

This is a one-story single-family residence constructed in 1946 in the Minimal Traditional style. It is clad with flagstone and smooth stucco, and capped with a composition shingle, cross-hipped roof with a medium pitch. Roof features include boxed eaves. The property is on a corner and includes a detached two-car garage. Alterations include: garage door replaced, security window bars.

National Register of Historic Places Continuation Sheet

View Park Historic District
Name of Property
Los Angeles County, CA
County and State
Name of multiple listing (if applicable)

Section number 7 Page 112

Maymont Drive

8211. 4906 Maymont Dr

Non-Contributor

This property is a single-family residence built in 1962 in the Contemporary Ranch style. It is a Non-Contributor to the View Park Historic District because it has been altered. Alterations include: garage door replaced, incompatible roofing material, landscape/hardscape altered, non-original door, replacement windows, stucco over original wall finish, driveway and entry replaced with pavers.

822. 4907 Maymont Dr

Contributor

This is a one-story single-family residence constructed in 1959 in the Contemporary Ranch style. It is clad with smoothstucco, textured stucco and fieldstone, and capped with a composition shake, cross gable-on-hip roof with a medium pitch. Roof features include wide, boxed eaves, and pierced roof. The property is on a corner and includes an integral three-car garage. Alterations include: no major alterations.

823. 4921 Maymont Dr

Contributor

This is a one-story single-family residence constructed in 1962 in the Mid-Century Modern style. It is clad with smooth stucco and fieldstone, and capped with a rolled asphalt, flat roof with a flat pitch. Roof features include boxed eaves. The property is generally flat and level and includes an integral two-car garage. Alterations include: garage door replaced, security gate added to porch, driveway replaced with pavers.

824. 4922 Maymont Dr

Contributor

This is a split level single-family residence constructed in 1959 in the Traditional Ranch style. It is clad with board and batten, wood clapboard, smooth stucco, and brick, and capped with a composition shingle, cross-gable roof with a medium pitch. Roof features include exposed purlins and rafter tails. The property is generally flat and level and includes an integral three-car garage. Alterations include: replacement windows, skylights added, solar panels added.

825. 4931 Maymont Dr

Non-Contributor

This property is a single-family residence built in 1968. It is a Non-Contributor to the View Park Historic District because it has been altered. Alterations include: addition to upper story, non-original door, replacement windows.

826. 4939 Maymont Dr

Contributor

This is a one-story single-family residence constructed in 1963 in the Contemporary Ranch style. It is clad with pecky cedar vertical board, fieldstone and textured stucco, and capped with a composition shingle, cross-hipped roof with a medium pitch. Roof features include open eaves. The property is moderately sloped and includes an integral two-car garage. Alterations include: perimeter wall added, security gate added to porch.

827. 4944 Maymont Dr

Non-Contributor

This property is a single-family residence built in 1965. It is a Non-Contributor to the View Park Historic District because it has been altered. Alterations include: entry modified, garage door replaced, landscape/hardscape altered, non-original door, replacement windows, walkway altered, windows resized.

828. 4945 Maymont Dr

Non-Contributor

This property is a single-family residence built in 1963. It is a Non-Contributor to the View Park Historic District because it has been altered. Alterations include: roof removed.

829. 4954 Maymont Dr

Non-Contributor

This property is a single-family residence built in 1974. It is a Non-Contributor to the View Park Historic District because it was constructed outside the period of significance.

830. 4955 Maymont Dr

Contributor

National Register of Historic Places Continuation Sheet

View Park Historic District
Name of Property
Los Angeles County, CA
County and State
Name of multiple listing (if applicable)

Section number ___7 Page _113

This is a one-story single-family residence constructed in 1963 in the Contemporary Ranch style. It is clad with smooth stucco and fieldstone, and capped with a composition shake, cross-hipped roof with a medium pitch. Roof features include wide, boxed eaves, and canted fascia boards. The property is steeply sloped and includes an integral three-car garage. Alterations include: security gate added to porch, security window bars.

831. 4963 Maymont Dr Contributor

This is a one-story single-family residence constructed in 1965 in the Contemporary Ranch style. It is clad with smooth stucco, textured stucco, board and batten and fieldstone, and capped with a composition tile, gable-on-hip roof with a medium pitch. Roof features include open eaves, and fascia boards. The property is steeply sloped and includes an integral two-car garage. Alterations include: garage door replaced, incompatible roofing material.

832. 4966 Maymont Dr Contributor

This is a one-story single-family residence constructed in 1966 in the Contemporary Ranch style. It is clad with smooth stucco and fieldstone, and capped with a clay tile, cross-hipped roof with a medium pitch. Roof features include wide, boxed eaves. The property is moderately sloped and includes an integral two-car garage. Alterations include: garage door replaced, incompatible roofing material, replacement windows.

833. 4971 Maymont Dr Non-Contributor

This property is a single-family residence built in 1976. It is a Non-Contributor to the View Park Historic District because it was constructed outside the period of significance.

834. 4974 Maymont Dr Contributor

This is a one-story single-family residence constructed in 1971 in the Contemporary Ranch style. It is clad with smooth stucco and fieldstone, and capped with a composition shake, cross-hipped roof with a medium pitch. Roof features include flared eaves, and wide, boxed eaves. The property is moderately sloped and includes an integral three-car garage. Alterations include: security door added, security window bars.

835. 4980 Maymont Dr Non-Contributor

This property is a single-family residence built in 1959. It is a Non-Contributor to the View Park Historic District because it has been altered. Alterations include: entry steps veneered with stone, garage door replaced, landscape/hardscape altered, non-original door, replacement windows, window surrounds added, decorative elements removed.

836. 4981 Maymont Dr Non-Contributor

This property is a single-family residence built in 1971. It is a Non-Contributor to the View Park Historic District because it was constructed outside the period of significance.

National Register of Historic Places Continuation Sheet

View Park Historic District
Name of Property
Los Angeles County, CA
County and State
Name of multiple listing (if applicable)

Section number ___7 Page _114

Monteith Drive

837. 3714 Monteith Dr

Contributor

This is a two-story single-family residence constructed in 1931 in the Spanish Colonial Revival style. It is clad with textured stucco, and capped with a clay tile, combination roof with a low pitch. Roof features include exposed rafter tails. Alterations include: some replacement windows.

838. 3717 Monteith Dr

Contributor

This is a one-story single-family residence constructed in 1949 in the Minimal Ranch style. It is clad with smooth stucco and wood clapboard, and capped with a composition shingle, hipped roof with a medium pitch. Roof features include wide, boxed eaves. The property is steeply sloped and includes an integral two-car garage. Alterations include: no major alterations.

839. 3720 Monteith Dr

Contributor

This is a one-story single-family residence constructed in 1931 in the Spanish Colonial Revival style. It is clad with smooth stucco, and capped with a clay tile, combination gable and hipped roof with a low pitch. Roof features include exposed purlins and rafter tails, and scalloped bargeboards. Alterations include: no major alterations.

840. 3723 Monteith Dr

Contributor

This is a one-story single-family residence constructed in 1953 in the Minimal Ranch style. It is clad with wood vertical board, wood clapboard and flagstone, and capped with a composition shingle, side-gable roof with a medium pitch. Roof features include boxed eaves. The property is steeply sloped and includes an integral two-car garage. Alterations include: security door added, some replacement windows.

841, 3726 Monteith Dr

Contributor

This is a two-story single-family residence constructed in 1931 in the Spanish Colonial Revival style. It is clad with textured stucco, and capped with a clay tile, combination gable and hipped roof with a low pitch. Roof features include exposed rafter tails. The property is generally flat and level and includes an integral two-car garage. Alterations include: replacement windows, security gate added to porch.

842. 3731 Monteith Dr

Contributor

This is a two-story single-family residence constructed in 1937 in the American Colonial Revival style. It is clad with smooth stucco, wood clapboard and brick, and capped with a slate, side-gable roof with a medium pitch. Roof features include wall dormers. The property is steeply sloped. Alterations include: non-original door, replacement windows.

843. 3732 Monteith Dr

Contributor

This is a one-story single-family residence constructed in 1930 in the Spanish Colonial Revival style. It is clad with textured stucco, and capped with a clay tile, combination gable and hipped roof with a low pitch. Roof features include exposed purlins and rafter tails. The property is generally flat and level. Alterations include: some replacement windows.

844. 3737 Monteith Dr

Non-Contributor

This property is a single-family residence built in 1951. It is a Non-Contributor to the View Park Historic District because it has been altered. Alterations include: completely altered from its original appearance.

845. 3740 Monteith Dr

Contributor

This is a one-story single-family residence constructed in 1938 in the American Colonial Revival style. It is clad with textured stucco and brick, and capped with a composition shingle, cross-gable roof with a medium pitch. The property is generally flat and level. Alterations include: pediment partially removed.

OMB No. 1024-0018

United States Department of the Interior National Park Service

National Register of Historic Places Continuation Sheet

View Park Historic District
Name of Property
Los Angeles County, CA
County and State
Name of multiple listing (if applicable)

Section number 7 Page 115

846. 3743 Monteith Dr Contributor

This is a one-story single-family residence constructed in 1947 in the American Colonial Revival Ranch style. It is clad with wood clapboard, brick and smooth stucco, and capped with a composition shingle, cross-gable roof with a steep pitch. Roof features include a dormer, and a wall dormer. The property is generally flat and level. Alterations include: some replacement windows.

847. 3746 Monteith Dr Contributor

This is a one-story single-family residence constructed in 1937 in the Spanish Colonial Revival style. It is clad with textured stucco, and capped with a clay tile, cross-gable roof with a medium pitch. Roof features include exposed rafter tails. The property is generally flat and level. Alterations include: decorative elements added, driveway gate added, replacement windows, entry tiled.

848. 848. 3749 Monteith Dr Contributor

This is a two-story single-family residence constructed in 1929 in the Spanish Colonial Revival style. It is clad with smooth stucco, and capped with a clay tile, combination gable and flat roof with a medium and flat pitch. Roof features include exposed rafter tails. The property is generally flat and level and includes a detached two-car garage. Alterations include: driveway gate added, no major alterations.

849. 3754 Monteith Dr Non-Contributor

This property is a single-family residence built in 1939. It is a Non-Contributor to the View Park Historic District because it has been altered. Alterations include: completely altered from its original appearance.

850. 3757 Monteith Dr Contributor

This is a one-story single-family residence constructed in 1940 in the Minimal Traditional style. It is clad with wood clapboard and smooth stucco, and capped with a composition shingle, cross gable-on-hip roof with a medium pitch. The property is generally flat and level and includes an integral two-car garage. Alterations include: garage door replaced, security door added, some replacement windows, gate added to porch.

851. 3760 Monteith Dr Contributor

This is a one-story single-family residence constructed in 1947 in the Minimal Traditional style. It is clad with textured stucco, wood vertical board and flagstone, and capped with a composition shingle, cross-hipped roof with a medium pitch. The property is generally flat and level. Alterations include: landscape/hardscape altered, porch rail added, screen door added.

852. 3763 Monteith Dr Contributor

This is a one-story single-family residence constructed in 1938 in the Minimal Traditional style. It is clad with smooth stucco, and capped with a composition shingle, cross-hipped roof with a medium pitch. Roof features include exposed rafter tails. The property is moderately sloped and includes a detached two-car garage. Alterations include: security door added, lattice added to front façade.

853. 3766 Monteith Dr Contributor

This is a one-story single-family residence constructed in 1950 in the Contemporary Ranch style. It is clad with smooth stucco, brick, wood clapboard and wood vertical board, and capped with a rolled asphalt, shed roof with a low pitch. Roof features include wide, boxed eaves, and fascia boards. The property is moderately sloped and includes an integral two-car garage. Alterations include: non-original door.

854. 3767 Monteith Dr Contributor

This is a two-story single-family residence constructed in 1931 in the Spanish Colonial Revival style. It is clad with

National Register of Historic Places Continuation Sheet

View Park Historic District
Name of Property
Los Angeles County, CA
County and State
Name of multiple listing (if applicable)

Section number ___7 Page _116

textured stucco, and capped with a clay tile, cross-gable roof with a medium pitch. Roof features include exposed purlins and rafter tails, and a turret. The property is moderately sloped and includes a detached two-car garage and porte cochere. Alterations include: driveway gate added.

855. 3774 Monteith Dr Contributor

This is a one-story single-family residence constructed in 1950 in the Tudor Revival style. It is clad with textured stucco, wood clapboard, brick, and half timbering, and capped with a composition shingle, cross-gable roof with a steep pitch. Roof features include flared eaves, and dormers. The property is generally flat and level and includes an integral two-car garage. Alterations include: some replacement windows.

856. 3775 Monteith Dr Contributor

This is a one-story single-family residence constructed in 1948 in the Minimal Ranch style. It is clad with wood vertical board, board and batten, flagstone and wood clapboard, and capped with a composition shingle, cross-hipped roof with a medium pitch. Roof features include wide, boxed eaves. The property is on a sloped corner and includes a detached two-car garage. Alterations include: some replacement windows.

857. 3802 Monteith Dr Contributor

This is a one-story single-family residence constructed in 1952 in the Minimal Ranch style. It is clad with textured stucco and brick, and capped with a composition shingle, side-gable roof with a medium pitch. Roof features include open eaves. The property is generally flat and level. Alterations include: security door added.

858. 3803 Monteith Dr Contributor

This is a two-story single-family residence constructed in 1951 in the American Colonial Revival style. It is clad with brick, textured stucco and wood clapboard, and capped with a composition shingle, combination gable and hipped roof with a steep pitch. Roof features include dormers. The property is on a sloped corner and includes a detached two-car garage. Alterations include: some replacement windows.

859. 3809 Monteith Dr Contributor

This is a one-story single-family residence constructed in 1948 in the Minimal Traditional style. It is clad with smooth stucco, and capped with a composition shingle, gable-on-hip roof with a medium pitch. Roof features include boxed eaves. The property is moderately sloped and includes an integral two-car garage. Alterations include: garage door replaced.

860. 3814 Monteith Dr Non-Contributor

This property is a undeveloped lot built in 1951. It is a Non-Contributor to the View Park Historic District because it is a vacant lot.

861, 3814 Monteith Dr Contributor

This is a one-story single-family residence constructed in 1941 in the Minimal Traditional style. It is clad with textured stucco and brick, and capped with a composition shingle, cross-hipped roof with a medium pitch. The property is generally flat and level and includes an integral two-car garage. Alterations include: landscape/hardscape altered, replacement windows, security door added.

862. 3817 Monteith Dr Contributor

This is a one-story single-family residence constructed in 1941 in the Minimal Traditional style. It is clad with wood clapboard and brick, and capped with a composition shingle, cross-hipped roof with a low pitch. Roof features include boxed eaves. The property is moderately sloped and includes an integral two-car garage. Alterations include: garage door replaced, replacement windows, security door added, composition siding over original cladding, window surrounds modified.

National Register of Historic Places Continuation Sheet

View Park Historic District
Name of Property
Los Angeles County, CA
County and State
Name of multiple listing (if applicable)

Section number ___7 Page _117

863. 3820 Monteith Dr Contributor

This is a one-story single-family residence constructed in 1937 in the American Colonial Revival Ranch style. It is clad with wood channel drop siding, and capped with a composition shingle, cross-gable roof with a medium pitch. Roof features include exposed rafter tails. The property is generally flat and level and includes an integral two-car garage. Alterations include: no major alterations.

864. 3821 Monteith Dr Contributor

This is a one-story single-family residence constructed in 1941 in the French Revival style. It is clad with smooth stucco and flagstone, and capped with a composition shingle, cross-hipped roof with a steep pitch. Roof features include a wall dormer, and exposed rafter tails. The property is moderately sloped and includes a detached two-car garage and porte cochere. Alterations include: driveway gate added, garage door replaced, non-original door.

865. 3826 Monteith Dr Contributor

This is a one-story single-family residence constructed in 1937 in the Minimal Traditional style. It is clad with smooth stucco, flagstone and wood channel drop siding, and capped with a composition shingle, cross-hipped roof with a medium pitch. Roof features include exposed rafter tails. The property is generally flat and level and includes an integral two-car garage. Alterations include: garage door replaced, some replacement windows.

866. 3827 Monteith Dr Contributor

This is a one-story single-family residence constructed in 1937 in the French Revival style. It is clad with textured stucco, fieldstone and wood clapboard, and capped with a composition shingle, cross-hipped roof with a steep pitch. Roof features include flared eaves, and boxed eaves. The property is moderately sloped and includes an integral one-car garage. Alterations include: garage door replaced, landscape/hardscape altered, security door added, security window bars, some replacement windows, possible stone veneer over original wall finish.

867. 3833 Monteith Dr Contributor

This is a one-story single-family residence constructed in 1946 in the Traditional Ranch style with Streamline Moderne elements. It is clad with smooth stucco, and capped with a composition shingle, cross-hipped roof with a low pitch. Roof features include wide fascia boards, and boxed eaves. The property is moderately sloped and includes a detached two-car garage. Alterations include: driveway gate added, landscape/hardscape altered, replacement windows.

868. 3834 Monteith Dr Contributor

This is a one-story single-family residence constructed in 1949 in the Minimal Ranch style. It is clad with textured stucco, and capped with a composition shingle, cross-hipped roof with a medium pitch. Roof features include wide, boxed eaves. The property is generally flat and level and includes an integral two-car garage. Alterations include: entry floor tiled, garage door replaced, replacement windows.

869. 3837 Monteith Dr Contributor

This is a one-story single-family residence constructed in 1929 in the Spanish Colonial Revival style. It is clad with textured stucco, and capped with a clay tile, cross-gable roof with a medium pitch. Roof features include exposed purlins and rafter tails. The property is moderately sloped and includes a detached two-car garage. Alterations include: wall added, security gate added.

870. 3842 Monteith Dr Contributor

This is a one-and-a-half-story single-family residence constructed in 1938 in the Tudor Revival style. It is clad with textured stucco, fieldstone and wood channel drop siding, and capped with a composition shingle, cross-gable roof with a steep pitch. Roof features include dormers, and exposed rafter tails. The property is moderately sloped and includes an integral two-car garage. Alterations include: converted garage, security window bars, some replacement windows, screen door added.

National Register of Historic Places Continuation Sheet

View Park Historic District
Name of Property
Los Angeles County, CA
County and State
Name of multiple listing (if applicable)

Section number ___7 Page _118

871. 3843 Monteith Dr Contributor

This is a two-story single-family residence constructed in 1951 in the Minimal Traditional style. It is clad with smooth stucco and wood channel drop siding, and capped with a composition shingle, cross-hipped roof with a low pitch. Roof features include boxed eaves. The property is moderately sloped and includes an integral two-car garage. Alterations include: garage door replaced.

872. 3883 Monteith Dr Contributor

This is a one-story single-family residence constructed in 1948 in the Minimal Ranch style. It is clad with smooth stucco, and capped with a composition shingle, cross-hipped roof with a low pitch. Roof features include boxed eaves. The property is on a sloped corner with a carport. Alterations include: landscape/hardscape altered, non-original door, replacement windows, windows resized, gate added to carport.

873. 4058 Monteith Dr Contributor

This is a one-story single-family residence constructed in 1956 in the Traditional Ranch style. It is clad with wood vertical board, smooth stucco and brick, and capped with a composition shingle, cross gable-on-hip roof with a medium pitch. Roof features include boxed and open eaves. The property is steeply sloped and includes an integral two-car garage. Alterations include: garage door replaced, replacement windows.

874. 4066 Monteith Dr Non-Contributor

This property is a single-family residence built in 1976. It is a Non-Contributor to the View Park Historic District because it was constructed outside the period of significance.

875. 4073 Monteith Dr Contributor

This is a one-story single-family residence constructed in 1956 in the Contemporary Ranch style. It is clad with smooth stucco, fieldstone and wood clapboard, and capped with a composition shingle, gable-on-hip roof with a medium pitch. Roof features include wide, boxed eaves. The property is on a sloped corner. Alterations include: non-original door, some replacement windows.

876. 4078 Monteith Dr Contributor

This is a one-story single-family residence constructed in 1956 in the Traditional Ranch style. It is clad with wood clapboard, wood vertical board, textured stucco, and brick, and capped with a composition tile, combination gable and hipped roof with a low pitch. Roof features include decorative brackets, and exposed purlins and rafter tails. The property is steeply sloped and includes an integral three-car garage. Alterations include: garage door replaced, security window bars, some replacement windows.

877. 4081 Monteith Dr Contributor

This is a one-story single-family residence constructed in 1961 in the Contemporary Ranch style. It is clad with smooth stucco, and capped with a composition shingle, combination shed and hipped roof with a low pitch. Roof features include wide eaves, and exposed rafter tails. The property is moderately sloped and includes an integral two-car garage. Alterations include: garage door replaced, incompatible roofing material, security gate added to porch, some replacement windows.

878. 4103 Monteith Dr Non-Contributor

This property is a single-family residence built in 1972. It is a Non-Contributor to the View Park Historic District because it was constructed outside the period of significance.

879. 4106 Monteith Dr

Contributor

National Register of Historic Places Continuation Sheet

View Park Historic District
Name of Property
Los Angeles County, CA
County and State
Name of multiple listing (if applicable)

Section number ___7 Page _119

This is a one-story single-family residence constructed in 1955 in the Traditional Ranch style. It is clad with wood clapboard, fieldstone and smooth stucco, and capped with a composition tile, cross-gable roof with a medium pitch. Roof features include exposed rafter tails, and a dovecote. The property is steeply sloped and includes an integral three-car garage. Alterations include: incompatible roofing material, some replacement windows.

880. 4115 Monteith Dr Contributor

This is a one-story single-family residence constructed in 1954 in the Contemporary Ranch style. It is clad with textured stucco, fieldstone and wood vertical board, and capped with a composition shake, cross-hipped roof with a medium pitch. Roof features include wide, boxed eaves. The property is moderately sloped and includes an integral three-car garage. Alterations include: non-original door, replacement windows.

881. 4116 Monteith Dr Contributor

This is a one-story single-family residence constructed in 1954 in the Oriental Ranch style. It is clad with textured stucco and flagstone, and capped with a composition tile, cross-hipped roof with a medium pitch. Roof features include wide, boxed eaves, flared eaves, and canted fascia boards. The property is moderately sloped and includes an integral two-car garage. Alterations include: incompatible roofing material, security door added, security window screens added.

882. 4127 Monteith Dr Contributor

This is a one-story single-family residence constructed in 1954 in the Contemporary Ranch style. It is clad with board and batten, fieldstone and smooth stucco, and capped with a composition shingle, cross-hipped roof with a medium pitch. Roof features include canted fascia boards, and wide, boxed eaves. The property is on a corner and includes an integral two-car garage. Alterations include: garage door replaced, non-original door.

883, 4130 Monteith Dr Contributor

This is a one-story single-family residence constructed in 1955 in the Oriental Ranch style. It is clad with smooth stucco and fieldstone, and capped with a wood shake, cross-hipped roof with a steep pitch. Roof features include wide, boxed eaves, flared eaves, and canted fascia boards. The property is on a corner and includes an integral two-car garage. Alterations include: no major alterations.

884. 4205 Monteith Dr Contributor

This is a one-story single-family residence constructed in 1958 in the Contemporary Ranch style. It is clad with smooth stucco and fieldstone, and capped with a composition shingle, cross-hipped roof with a low pitch. Roof features include wide, boxed eaves, and canted fascia boards. The property is on a corner and includes an integral three-car garage. Alterations include: garage door replaced, security gate added to porch, security window bars.

885, 4206 Monteith Dr Contributor

This is a one-story single-family residence constructed in 1957 in the Oriental Ranch style. It is clad with smooth stucco and fieldstone, and capped with a composition shake, cross-hipped roof with a medium pitch. Roof features include wide, boxed eaves, and canted fascia boards. The property is on a corner and includes a detached three-car garage. Alterations include: some replacement windows.

886. 4211 Monteith Dr Contributor

This is a one-story single-family residence constructed in 1956 in the Contemporary Ranch style. It is clad with smooth stucco and brick, and capped with a composition shingle, cross-gable roof with a low pitch. Roof features include wide, boxed eaves, and fascia boards. The property is generally flat and level and includes an integral two-car garage. Alterations include: garage door replaced, non-original door, replacement windows.

National Register of Historic Places Continuation Sheet

View Park Historic District
Name of Property
Los Angeles County, CA
County and State
Name of multiple listing (if applicable)

Section number ___7 Page _120

887. 4214 Monteith Dr

Contributor

This is a one-story single-family residence constructed in 1956 in the Traditional Ranch style. It is clad with board on board, smooth stucco and brick, and capped with a composition tile, cross gable-on-hip roof with a medium pitch. Roof features include exposed purlins and rafter tails, and a dovecote. The property is generally flat and level and includes an integral two-car garage. Alterations include: security gate added to porch.

888. 4221 Monteith Dr

Contributor

This is a one-story single-family residence constructed in 1956 in the Contemporary Ranch style. It is clad with smooth stucco and fieldstone, and capped with a composition tile, cross-hipped roof with a medium pitch. Roof features include wide, boxed eaves, and canted fascia boards. The property is generally flat and level and includes a detached two-car garage. Alterations include: garage door replaced, incompatible roofing material, non-original door, some replacement windows, pavers added to driveway.

889. 4224 Monteith Dr

Contributor

This is a one-story single-family residence constructed in 1956 in the Contemporary Ranch style. It is clad with smooth stucco and fieldstone, and capped with a composition shingle, cross-hipped roof with a medium pitch. Roof features include wide, boxed eaves, and canted fascia boards. The property is generally flat and level and includes an integral two-car garage. Alterations include: driveway expanded, garage door replaced, security gate added to porch, some replacement windows.

890. 4229 Monteith Dr

Contributor

This is a one-story single-family residence constructed in 1957 in the Contemporary Ranch style. It is clad with smooth stucco and fieldstone, and capped with a composition shingle, cross-hipped roof with a medium pitch. Roof features include wide, boxed eaves, and canted fascia boards. The property is generally flat and level and includes an integral two-car garage. Alterations include: garage door replaced, non-original door, some replacement windows.

891. 4232 Monteith Dr

Contributor

This is a one-story single-family residence constructed in 1956 in the Contemporary Ranch style. It is clad with board on board, fieldstone and smooth stucco, and capped with a composition shake, cross-hipped roof with a medium pitch. Roof features include wide, boxed eaves, and canted fascia boards. The property is generally flat and level and includes an integral two-car garage. Alterations include: no major alterations.

892. 4235 Monteith Dr

Contributor

This is a one-story single-family residence constructed in 1957 in the Traditional Ranch style. It is clad with board and batten, wood clapboard, brick, and smooth stucco, and capped with a composition shingle, cross-gable roof with a medium pitch. Roof features include dormers, and exposed purlins and rafter tails. The property is generally flat and level and includes an integral two-car garage. Alterations include: no major alterations.

893. 4240 Monteith Dr

Contributor

This is a one-story single-family residence constructed in 1962 in the Traditional Ranch style. It is clad with fieldstone, board and batten, smooth stucco, and wood clapboard, and capped with a wood shake, cross-hipped roof with a medium pitch. Roof features include boxed eaves. The property is on a corner and includes an integral three-car garage. Alterations include: garage door replaced, non-original door, some replacement windows, entry and driveway replaced with pavers.

894. 4245 Monteith Dr

Contributor

This is a one-story single-family residence constructed in 1956 in the Traditional Ranch style. It is clad with board and batten, fieldstone and smooth stucco, and capped with a wood shake, cross gable-on-hip roof with a medium pitch. Roof features include wide, boxed eaves, and canted fascia boards. The property is generally flat and level

National Register of Historic Places Continuation Sheet

View Park Historic District
Name of Property
Los Angeles County, CA
County and State
Name of multiple listing (if applicable)

Section number ___7 Page _121_

and includes an integral two-car garage. Alterations include: garage door replaced, landscape/hardscape altered, non-original door, some replacement windows.

895. 4255 Monteith Dr Contributor

This is a one-story single-family residence constructed in 1956 in the Oriental Ranch style. It is clad with smooth stucco and fieldstone, and capped with a rock surface, cross-hipped roof with a low pitch. Roof features include wide, boxed eaves, and canted fascia boards. The property is generally flat and level and includes an integral two-car garage. Alterations include: no major alterations.

896. 4305 Monteith Dr Contributor

This is a one-story single-family residence constructed in 1956 in the Contemporary Ranch style. It is clad with smooth stucco and fieldstone, and capped with a composition shake, cross-hipped roof with a medium pitch. Roof features include wide, boxed eaves, and canted fascia boards. The property is generally flat and level and includes an integral two-car garage. Alterations include: garage door replaced, non-original door, some replacement windows.

897. 4312 Monteith Dr Contributor

This is a one-story single-family residence constructed in 1957 in the Contemporary Ranch style. It is clad with textured stucco and fieldstone, and capped with a composition tile, cross-hipped roof with a medium pitch. Roof features include wide, boxed eaves, and canted fascia boards. The property is generally flat and level and includes an integral two-car garage. Alterations include: garage door replaced, non-original door.

898. 4315 Monteith Dr Contributor

This is a two-story single-family residence constructed in 1957 in the Traditional Ranch style. It is clad with smooth stucco, board and batten, fieldstone, and wood clapboard, and capped with a composition shingle, combination gable and hipped roof with a medium pitch. Roof features include dovecotes, and boxed eaves. The property is generally flat and level and includes an integral three-car garage. Alterations include: replacement windows.

899. 4320 Monteith Dr Contributor

This is a one-story single-family residence constructed in 1957 in the Contemporary Ranch style. It is clad with smooth stucco and fieldstone, and capped with a composition shingle, cross-hipped roof with a medium pitch. Roof features include wide, boxed eaves, and canted fascia boards. The property is generally flat and level and includes an integral two-car garage. Alterations include: garage door replaced.

900. 4325 Monteith Dr Contributor

This is a two-story single-family residence constructed in 1956 in the Traditional Ranch style. It is clad with wood vertical board, fieldstone and smooth stucco, and capped with a composition shingle, combination side-gable and shed roof with a steep pitch. Roof features include boxed eaves. The property is generally flat and level and includes an integral two-car garage. Alterations include: garage door replaced, security window bars, some replacement windows, solar panels added, window resized.

901. 4330 Monteith Dr Contributor

This is a one-story single-family residence constructed in 1956 in the Traditional Ranch style. It is clad with board on board, fieldstone, smooth stucco, and wood clapboard, and capped with a composition shake, cross gable-on-hip roof with a medium pitch. Roof features include exposed purlins and rafter tails, and dovecotes. The property is generally flat and level and includes an integral two-car garage. Alterations include: no major alterations.

902. 4333 Monteith Dr Contributor

This is a one-story single-family residence constructed in 1962 in the Contemporary Ranch style. It is clad with pecky cedar vertical board, flagstone and textured stucco, and capped with a composition shingle, cross-hipped

National Register of Historic Places Continuation Sheet

View Park Historic District
Name of Property
Los Angeles County, CA
County and State
Name of multiple listing (if applicable)

Section number 7 Page 122

roof with a medium pitch. Roof features include wide eaves, and exposed rafter tails. The property is generally flat and level and includes an integral two-car garage. Alterations include: no major alterations.

903. 4338 Monteith Dr Contributor

This is a one-story single-family residence constructed in 1957 in the Contemporary Ranch style. It is clad with smooth stucco, fieldstone and wood vertical board, and capped with a composition tile, cross-hipped roof with a medium pitch. Roof features include wide, boxed eaves, and canted fascia boards. The property is generally flat and level and includes an integral two-car garage. Alterations include: garage door replaced, security gate added to porch, some replacement windows.

904. 4346 Monteith Dr Contributor

This is a one-story single-family residence constructed in 1963 in the Hollywood Regency style. It is clad with smooth stucco, and capped with a composition shingle, flat and hipped roof with a medium and flat pitch. The property is moderately sloped and includes an integral three-car garage. Alterations include: window surrounds added.

905. 4347 Monteith Dr Contributor

This is a one-story single-family residence constructed in 1960 in the Traditional Ranch style. It is clad with smooth stucco and fieldstone, and capped with a composition shingle, cross-hipped roof with a medium pitch. Roof features include wide, boxed eaves, and canted fascia boards. The property is generally flat and level and includes an integral two-car garage. Alterations include: garage door replaced, non-original door, replacement windows, pavers added to driveway.

906. 4351 Monteith Dr Contributor

This is a one-story single-family residence constructed in 1958 in the Oriental Ranch style. It is clad with smooth stucco, fieldstone and board and batten, and capped with a composition shake, cross-hipped roof with a steep pitch. Roof features include wide, boxed eaves, and canted fascia boards. The property is moderately sloped and includes an integral two-car garage. Alterations include: garage door replaced, non-original door, some replacement windows.

907. 4354 Monteith Dr Contributor

This is a one-story single-family residence constructed in 1956 in the Traditional Ranch style. It is clad with wood clapboard, board on board, smooth stucco, and brick, and capped with a composition shingle, cross gable-on-hip roof with a steep pitch. Roof features include wide eaves, exposed purlins and rafter tails, and a dovecote. The property is moderately sloped and includes an integral two-car garage. Alterations include: garage door replaced.

908. 4360 Monteith Dr Contributor

This is a one-story single-family residence constructed in 1956 in the Traditional Ranch style. It is clad with board on board, flagstone and textured stucco, and capped with a composition shingle, combination gable and hipped roof with a medium pitch. Roof features include boxed eaves, and canted fascia boards. The property is moderately sloped and includes an integral two-car garage. Alterations include: driveway expanded, garage door replaced, replacement windows, security door added.

909. 4363 Monteith Dr Contributor

This is a one-story single-family residence constructed in 1956 in the Oriental Ranch style. It is clad with smooth stucco and fieldstone, and capped with a composition shake, cross-hipped roof with a medium pitch. Roof features include wide, boxed eaves, and canted fascia boards. The property is generally flat and level and includes an integral two-car garage. Alterations include: garage door replaced, security gate added to porch, security window bars.

OMB No. 1024-0018

United States Department of the Interior National Park Service

National Register of Historic Places Continuation Sheet

View Park Historic District
Name of Property
Los Angeles County, CA
County and State
Name of multiple listing (if applicable)

Section	number	7	Page	123

910. 4373 Monteith Dr

Contributor

This is a one-story single-family residence constructed in 1958 in the Traditional Ranch style. It is clad with wood clapboard, fieldstone and board and batten, and capped with a composition shingle, cross-gable roof with a medium pitch. Roof features include a decorative roof vent. The property is on a corner and includes a detached two-car garage. Alterations include: garage door replaced, walkway and driveway paved with stone.

National Register of Historic Places Continuation Sheet

View Park Historic District
Name of Property
Los Angeles County, CA
County and State
Name of multiple listing (if applicable)

Section number ___7 Page _124

Mount Vernon Drive

911. 3450 Mount Vernon Dr

Contributor

This is a two-story building constructed in 1945 in the Commerical Vernacular style. It is clad with brick, and capped with a rolled asphalt, flat roof with a flat pitch. The property is on a corner. Alterations include: no major alterations.

912. 3451 Mount Vernon Dr Contributor

This is a two-story multi-family residence (a duplex) constructed in 1949 in the Minimal Traditional style. It is clad with wood vertical board, smooth stucco, flagstone, and wood clapboard, and capped with a composition shingle, cross gable-on-hip roof with a medium pitch. Roof features include boxed eaves. The property is generally flat and level and includes an integral two-car garage and a detached two-car garage. Alterations include: garage door replaced, security door added.

913. 3461 Mount Vernon Dr Contributor

This is a one-story single-family residence constructed in 1931 in the Spanish Colonial Revival style. It is clad with smooth stucco and flagstone, and capped with a clay tile, combination roof with a medium and flat pitch. Roof features include a tower, and exposed rafter tails. The property is generally flat and level and includes a detached two-car garage. Alterations include: awning added, security window bars, some replacement windows, security bars added to entry porch.

914. 3465 Mount Vernon Dr Contributor

This is a one-story single-family residence constructed in 1927 in the Spanish Colonial Revival style. It is clad with textured stucco, and capped with a clay tile, combination roof with a medium and flat pitch. Roof features include boxed eaves, and a tower. The property is generally flat and level and includes a detached two-car garage. Alterations include: driveway gate added, security door added, security window bars, boxed eaves enclose originally exposed rafter tails.

915. 3471 Mount Vernon Dr Contributor

This is a one-story single-family residence constructed in 1927 in the Tudor Revival style. It is clad with textured stucco and half timbering, and capped with a composition shingle, cross-gable roof with a steep pitch. Roof features include rolled eaves. The property is generally flat and level and includes a detached two-car garage. Alterations include: driveway gate added, secondary porch enclosed, security bars added to entry porch.

916. 3472 Mount Vernon Dr Contributor

This is a one-story single-family residence constructed in 1940 in the Minimal Traditional style. It is clad with wood channel drop siding, smooth stucco and flagstone, and capped with a composition shingle, cross-hipped roof with a low pitch. Roof features include boxed eaves. The property is on a corner and includes an integral two-car garage. Alterations include: security door on secondary door.

917. 3475 Mount Vernon Dr Contributor

This is a one-story single-family residence constructed in 1927 in the Tudor Revival style. It is clad with textured stucco and half timbering, and capped with a composition shingle, cross-gable roof with a steep pitch. Roof features include flared eaves, and exposed rafter tails. The property is generally flat and level and includes a detached two-car garage and porte cochere. Alterations include: garage door replaced.

918. 3481 Mount Vernon Dr Contributor

This is a two-story single-family residence constructed in 1941 in the Minimal Traditional style. It is clad with textured stucco, and capped with a composition shingle, combination gable and hipped roof with a medium pitch. Roof features include boxed eaves. The property is on a corner and includes a detached two-car garage.

National Register of Historic Places Continuation Sheet

View Park Historic District
Name of Property
Los Angeles County, CA
County and State
Name of multiple listing (if applicable)

Section number 7 Page 125

Alterations include: garage door replaced, some replacement windows, stucco over original wall finish, shutters removed.

919. 3502 Mount Vernon Dr Contributor

This is a one-story single-family residence constructed in 1940 in the Contemporary Ranch style. It is clad with textured stucco and wood channel drop siding, and capped with a composition shingle, cross gable-on-hip roof with a medium pitch. The property is on a sloped corner and includes an integral two-car garage. Alterations include: garage door replaced, security window bars.

920. 3519 Mount Vernon Dr Contributor

This is a one-story single-family residence constructed in 1930 in the Spanish Colonial Revival style. It is clad with textured stucco, and capped with a clay tile, cross-gable roof with a medium pitch. Roof features include a tower, and scalloped stucco under eaves. The property is on a steeply sloped corner and includes an integral two-car garage. Alterations include: garage door replaced, security window bars.

921. 3600 Mount Vernon Dr Contributor

This is a two-story single-family residence constructed in 1928 in the Spanish Colonial Revival style. It is clad with smooth stucco, and capped with a clay tile, cross-gable and shed roof with a low pitch. Roof features include exposed rafter tails. The property is on a steeply sloped corner and includes a detached two-car garage. Alterations include: garage door replaced, security door added, security window bars, some replacement windows, secondary porches enclosed (likely during the period of significance).

922. 3601 Mount Vernon Dr Contributor

This is a two-story single-family residence constructed in 1933 in the Spanish Colonial Revival style. It is clad with smooth stucco, and capped with a clay tile, combination gable and hipped roof with a medium pitch. Roof features include exposed rafter tails. The property is on a steeply sloped corner and includes an integral two-car garage. Alterations include: addition over garage, garage door replaced, security window bars, some replacement windows, canopy added at rear.

923. 3608 Mount Vernon Dr Contributor

This is a two-story single-family residence constructed in 1929 in the Spanish Colonial Revival style. It is clad with textured stucco, and capped with a clay tile, combination roof with a low pitch. Roof features include exposed rafter tails. The property is moderately sloped and includes an integral two-car garage. Alterations include: security gate added to porch, some replacement windows.

924. 3609 Mount Vernon Dr Contributor

This is a two-story single-family residence constructed in 1933 in the Spanish Colonial Revival style. It is clad with smooth stucco, and capped with a clay tile, combination gable and hipped roof with a medium pitch. Roof features include exposed rafter tails. The property is steeply sloped and includes a porte cochere. Alterations include: no major alterations.

925. 3616 Mount Vernon Dr Contributor

This is a two-story single-family residence constructed in 1950 in the Minimal Traditional style. It is clad with wood channel drop siding and brick, and capped with a composition shingle, hipped roof with a low pitch. Roof features include boxed eaves. The property is moderately sloped and includes an integral two-car garage. Alterations include: garage door replaced, non-original door, non-original secondary door.

926. 3622 Mount Vernon Dr Contributor

This is a two-story single-family residence constructed in 1951 in the Minimal Traditional style. It is clad with

National Register of Historic Places Continuation Sheet

View Park Historic District
Name of Property
Los Angeles County, CA
County and State
Name of multiple listing (if applicable)

Section number ___7 Page _126_

textured stucco and brick, and capped with a composition shingle, cross-hipped roof with a low pitch. Roof features include boxed eaves. The property is moderately sloped and includes a detached two-car garage. Alterations include: driveway gate added, non-original door, some replacement windows.

927. 3625 Mount Vernon Dr Contributor

This is a two-story single-family residence constructed in 1934 in the Tudor Revival style. It is clad with smooth stucco, half timbering and brick, and capped with a composition shingle, combination gable and hipped roof with a steep pitch. Roof features include dormers. The property is moderately sloped and includes an integral two-car garage. Alterations include: no major alterations.

928. 3626 Mount Vernon Dr Contributor

This is a two-story single-family residence constructed in 1929 in the Spanish Colonial Revival style. It is clad with smooth stucco, and capped with a clay tile, combination cross-gable and shed roof with a medium pitch. Roof features include exposed rafter tails. The property is moderately sloped and includes a detached two-car garage and porte cochere. Alterations include: no major alterations.

929. 3631 Mount Vernon Dr Contributor

This is a two-story single-family residence constructed in 1937 in the Minimal Traditional style. It is clad with smooth stucco, wood channel drop siding and brick, and capped with a composition shingle, combination gable and hipped roof with a medium pitch. Roof features include exposed rafter tails. The property is moderately sloped and includes an integral two-car garage. Alterations include: garage door replaced, security door added, awnings added.

930. 3634 Mount Vernon Dr Contributor

This is a two-story single-family residence constructed in 1948 in the American Colonial Revival style. It is clad with wood channel drop siding and textured stucco, and capped with a composition shingle, cross-gable roof with a medium pitch. Roof features include dormers. The property is moderately sloped and includes an integral two-car garage. Alterations include: some replacement windows.

931. 3638 Mount Vernon Dr Contributor

This is a two-story single-family residence constructed in 1941 in the Minimal Traditional style. It is clad with textured stucco and wood vertical board, and capped with a composition shingle, cross-hipped roof with a low pitch. Roof features include boxed eaves. The property is moderately sloped and includes an integral two-car garage. Alterations include: garage door replaced.

932. 3639 Mount Vernon Dr Contributor

This is a two-story single-family residence constructed in 1939 in the Spanish Colonial Revival style with Minimal Traditional elements. It is clad with smooth stucco, wood clapboard and flagstone, and capped with a clay tile, combination gable and hipped roof with a medium pitch. Roof features include exposed rafter tails. The property is moderately sloped and includes an integral two-car garage. Alterations include: garage door replaced, some replacement windows, awnings added.

933. 3645 Mount Vernon Dr Contributor

This is a one-story single-family residence constructed in 1947 in the Minimal Traditional style with Streamline Moderne elements. It is clad with smooth stucco and flagstone, and capped with a composition shingle, cross-hipped roof with a medium pitch. Roof features include wide, boxed eaves. The property is moderately sloped and includes an integral two-car garage. Alterations include: garage door replaced, non-original door.

934. 3646 Mount Vernon Dr Contributor

This is a two-story single-family residence constructed in 1936 in the Minimal Traditional style. It is clad with textured stucco, and capped with a composition shingle, cross-hipped roof with a low pitch. Roof features include

National Register of Historic Places Continuation Sheet

View Park Historic District
Name of Property
Los Angeles County, CA
County and State
Name of multiple listing (if applicable)

Section number 7 Page 127

exposed rafter tails. The property is moderately sloped and includes an integral two-car garage. Alterations include: driveway gate added.

935. 3649 Mount Vernon Dr Contributor

This is a one-story single-family residence constructed in 1932 in the Spanish Colonial Revival style. It is clad with textured stucco, and capped with a clay tile, combination gable and hipped roof with a medium pitch. Roof features include towers, and scalloped bargeboards. The property is steeply sloped and includes a detached two-car garage. Alterations include: security door added, security window bars, some replacement windows.

936. 3650 Mount Vernon Dr Contributor

This is a two-story single-family residence constructed in 1936 in the American Colonial Revival style. It is clad with textured stucco and wood channel drop siding, and capped with a composition shingle, cross-gable roof with a medium pitch. Roof features include boxed eaves. The property is moderately sloped and includes an integral two-car garage. Alterations include: garage door replaced, some replacement windows.

937. 3652 Mount Vernon Dr Contributor

This is a two-story single-family residence constructed in 1931 in the Spanish Colonial Revival style. It is clad with textured stucco, and capped with a clay tile, cross-hipped and shed roof with a low pitch. Roof features include exposed rafter tails. The property is moderately sloped and includes an integral two-car garage. Alterations include: entry steps tiled, security door added, security window bars, some replacement windows.

938. 3655 Mount Vernon Dr Contributor

This is a one-story single-family residence constructed in 1927 in the Storybook style. It is clad with textured stucco, and capped with a composition shingle, cross-gable roof with a steep pitch. Roof features include towers, and rolled eaves. The property is steeply sloped. Alterations include: driveway gate added, security door added, security window bars.

939. 3663 Mount Vernon Dr Non-Contributor

This property is a single-family residence built in 1951. It is a Non-Contributor to the View Park Historic District because it has been altered. Alterations include: garage door replaced, replacement windows, security door added, windows resized, quoins added, window surrounds modified.

940. 3669 Mount Vernon Dr Contributor

This is a two-story single-family residence constructed in 1939 in the Minimal Traditional style with American Colonial Revival elements. It is clad with textured stucco and fieldstone, and capped with a composition shingle, hipped roof with a low pitch. Roof features include open eaves. The property is moderately sloped and includes a detached two-car garage. Alterations include: garage door replaced, security window bars, some replacement windows, stone veneer over original wall finish.

941. 3700 Mount Vernon Dr Contributor

This is a two-story single-family residence constructed in 1930 in the Spanish Colonial Revival style. It is clad with textured stucco and wood clapboard, and capped with a clay tile, combination roof with a medium pitch. Roof features include exposed rafter tails. The property is on a sloped corner and includes an integral two-car garage. Alterations include: garage door replaced, security door added, security window bars, some replacement windows.

942. 3706 Mount Vernon Dr Contributor

This is a two-story single-family residence constructed in 1929 in the Spanish Colonial Revival style. It is clad with textured stucco, and capped with a clay tile, combination gable and hipped roof with a low pitch. Roof features include exposed rafter tails. The property is moderately sloped and includes a detached two-car garage. Alterations include: garage door replaced, security window bars.

National Register of Historic Places Continuation Sheet

View Park Historic District
Name of Property
Los Angeles County, CA
County and State
Name of multiple listing (if applicable)

Section number 7 Page 128

943. 3715 Mount Vernon Dr Contributor

This is a one-story single-family residence constructed in 1940 in the Minimal Traditional style. It is clad with textured stucco and brick, and capped with a composition shake, cross-hipped roof with a medium pitch. Roof features include boxed eaves. The property is moderately sloped and includes a detached two-car garage. Alterations include: garage door replaced, some replacement windows, stucco over original wall finish.

944. 3716 Mount Vernon Dr Contributor

This is a two-story single-family residence constructed in 1926 in the Spanish Colonial Revival style. It is clad with textured stucco, and capped with a clay tile, combination gable and hipped roof with a medium pitch. Roof features include exposed rafter tails. The property is generally flat and level and includes a detached two-car garage. Alterations include: garage door replaced, some replacement windows.

945. 3719 Mount Vernon Dr Contributor

This is a one-story single-family residence constructed in 1949 in the Minimal Traditional style. It is clad with smooth stucco and flagstone, and capped with a composition shingle, cross-hipped roof with a medium pitch. Roof features include wall dormers. The property is generally flat and level and includes an integral two-car garage. Alterations include: no major alterations.

946, 3726 Mount Vernon Dr Contributor

This is a one-story single-family residence constructed in 1941 in the Minimal Traditional style. It is clad with smooth stucco and brick, and capped with a composition shingle, cross-hipped roof with a medium pitch. The property is on a sloped corner and includes an integral one-car garage. Alterations include: non-original door, some replacement windows.

947. 3804 Mount Vernon Dr Contributor

This is a one-story single-family residence constructed in 1941 in the Minimal Traditional style. It is clad with smooth stucco, and capped with a composition shingle, cross-gable on hip roof with a medium pitch. The property is on a sloped corner and includes an integral two-car garage. Alterations include: garage door replaced, some replacement windows.

948, 3810 Mount Vernon Dr Non-Contributor

This property is a single-family residence built in 1948. It is a Non-Contributor to the View Park Historic District because it has been altered. Alterations include: garage door replaced, incompatible roofing material, landscape/hardscape altered, non-original door, replacement windows, stucco over original wall finish.

949. 3811 Mount Vernon Dr Non-Contributor

This property is a single-family residence built in 1935. It is a Non-Contributor to the View Park Historic District because it has been altered. Alterations include: completely altered from its original appearance.

950. 3814 Mount Vernon Dr Contributor

This is a two-story single-family residence constructed in 1929 in the Spanish Colonial Revival style. It is clad with textured stucco, and capped with a clay tile, cross-hipped and shed roof with a low pitch. Roof features include

exposed rafter tails. The property is moderately sloped and includes a detached two-car garage and porte cochere. Alterations include: security door added, security window bars, some replacement windows.

951. 3822 Mount Vernon Dr Contributor

This is a one-story single-family residence constructed in 1956 in the Minimal Ranch style. It is clad with wood clapboard, wood vertical board and smooth stucco, and capped with a composition shingle, cross-gable roof with a

National Register of Historic Places Continuation Sheet

View Park Historic District
Name of Property
Los Angeles County, CA
County and State
Name of multiple listing (if applicable)

Section number ___7 Page _129

low pitch. Roof features include exposed purlins and rafter tails. The property is generally flat and level with two one-car garages. Alterations include: security door added.

952. 3828 Mount Vernon Dr Contributor

This is a split level single-family residence constructed in 1958 in the Minimal Ranch style. It is clad with wood vertical board, textured stucco and fieldstone, and capped with a composition shingle, side-gable roof with a low pitch. Roof features include exposed purlins, and open eaves. The property is moderately sloped and includes an integral two-car garage. Alterations include: security door added, security window bars, some replacement windows.

953. 3832 Mount Vernon Dr Contributor

This is a two-story single-family residence constructed in 1931 in the Spanish Colonial Revival style. It is clad with textured stucco, and capped with a clay tile, cross-gable and hipped roof with a medium pitch. Roof features include exposed rafter tails. The property is moderately sloped and includes an integral three-car garage. Alterations include: some replacement windows.

954. 693845 Mount Vernon Dr Contributor

This is a one-story single-family residence constructed in 1928 in the Spanish Colonial Revival style. It is clad with textured stucco, and capped with a clay tile, cross-gable roof with a medium pitch. The property is generally flat and level and includes an integral two-car garage. Alterations include: no major alterations.

955. 3848 Mount Vernon Dr Contributor

This is a two-story single-family residence constructed in 1935 in the Monterey Revival style. It is clad with textured stucco, wood channel drop siding and wood vertical board, and capped with a composition shingle, cross-gable roof with a medium pitch. Roof features include exposed rafter tails. The property is generally flat and level and includes an integral two-car garage. Alterations include: some replacement windows.

956. 3852 Mount Vernon Dr Contributor

This is a two-story single-family residence constructed in 1929 in the Spanish Colonial Revival style. It is clad with textured stucco, and capped with a clay tile, cross-gable and shed roof with a low pitch. The property is generally flat and level and includes an integral two-car garage. Alterations include: garage door replaced, driveway and entry paved.

957. 3853 Mount Vernon Dr Non-Contributor

This property is a single-family residence built in 1938. It is a Non-Contributor to the View Park Historic District because it has been altered. Alterations include: incompatible roofing material, landscape/hardscape altered, replacement windows, security gate added to porch, vinyl siding added, pavers added over original wall finish.

958. 3861 Mount Vernon Dr Non-Contributor

This property is a single-family residence built in 1942. It is a Non-Contributor to the View Park Historic District because it has been altered. Alterations include: completely altered from its original appearance.

959. 3864 Mount Vernon Dr Contributor

This is a two-story single-family residence constructed in 1931 in the Spanish Colonial Revival style. It is clad with textured stucco, and capped with a clay tile, combination roof with a medium pitch. Roof features include exposed rafter tails. The property is generally flat and level and includes an integral two-car garage. Alterations include: decorative elements added, driveway gate added, garage door replaced.

960. 3867 Mount Vernon Dr

Contributor

National Register of Historic Places Continuation Sheet

View Park Historic District
Name of Property
Los Angeles County, CA
County and State
Name of multiple listing (if applicable)

Section number ___7 Page _130

This is a one-story single-family residence constructed in 1952 in the Minimal Ranch style. It is clad with smooth stucco and brick, and capped with a composition shingle, cross-hipped roof with a medium pitch. Roof features include open eaves. The property is generally flat and level and includes an integral two-car garage. Alterations include: garage door replaced, non-original door.

961. 3872 Mount Vernon Dr Non-Contributor

This property is a single-family residence built in 1975. It is a Non-Contributor to the View Park Historic District because it was constructed outside the period of significance.

962. 3875 Mount Vernon Dr Non-Contributor

This property is a single-family residence built in 1952 in the Contemporary Ranch style. It is a Non-Contributor to the View Park Historic District because it has been altered. Alterations include: addition to upper story, garage door replaced, non-original door, replacement windows, soffit stuccoed.

963. 3878 Mount Vernon Dr Contributor

This is a split level single-family residence constructed in 1929 in the Spanish Colonial Revival style. It is clad with textured stucco, and capped with a clay tile, cross-gable roof with a medium pitch. Roof features include exposed rafter tails. The property is generally flat and level and includes an integral two-car garage. Alterations include: security window bars, some replacement windows.

964. 3879 Mount Vernon Dr Contributor

This is a one-story single-family residence constructed in 1928 in the Spanish Colonial Revival style. It is clad with textured stucco, and capped with a clay tile, cross-gable roof with a low pitch. Roof features include exposed rafter tails, and a tower. The property is generally flat and level and includes an integral two-car garage. Alterations include: no major alterations.

965. 3887 Mount Vernon Dr Contributor

This is a one-story single-family residence constructed in 1950 in the American Colonial Revival Ranch style. It is clad with brick and smooth stucco, and capped with a composition shingle, hipped roof with a medium pitch. The property is generally flat and level and includes an integral two-car garage. Alterations include: garage door replaced, non-original door, replacement windows.

966. 3888 Mount Vernon Dr Contributor

This is a one-story single-family residence constructed in 1946 in the Minimal Ranch style. It is clad with wood vertical board, textured stucco and flagstone, and capped with a composition shingle, combination gable and hipped roof with a medium pitch. Roof features include exposed rafter tails. The property is generally flat and level and includes an integral two-car garage. Alterations include: garage door replaced, replacement windows, security door added.

967. 3905 Mount Vernon Dr Contributor

This is a one-story single-family residence constructed in 1952 in the Contemporary Ranch style. It is clad with fieldstone and textured stucco, and capped with a composition shingle, gable-on-hip roof with a low pitch. Roof features include boxed eaves. The property is generally flat and level and includes an integral two-car garage. Alterations include: some replacement windows.

968. 3910 Mount Vernon Dr Contributor

This is a one-story single-family residence constructed in 1949 in the Minimal Ranch style. It is clad with textured stucco and flagstone, and capped with a composition shingle, cross-gable roof with a medium pitch. Roof features include exposed rafter tails. The property is generally flat and level and includes an integral two-car garage. Alterations include: garage door replaced, non-original door, replacement windows, security door added.

National Register of Historic Places Continuation Sheet

View Park Historic District
Name of Property
Los Angeles County, CA
County and State
Name of multiple listing (if applicable)

Section number ___7 Page _131_

969, 3925 Mount Vernon Dr Contributor

This is a one-story single-family residence constructed in 1951 in the Contemporary Ranch style. It is clad with smooth stucco, brick and wood vertical board, and capped with a composition shingle, combination shed and flat roof with a low and flat pitch. Roof features include boxed eaves, and fascia boards. The property is on a steeply sloped corner and includes an integral three-car garage. Alterations include: non-original door, security gate added to porch, some replacement windows.

970. 3930 Mount Vernon Dr Non-Contributor

This property is a single-family residence built in 1959. It is a Non-Contributor to the View Park Historic District because it has been altered. Alterations include: garage door replaced, incompatible roofing material, security door added, some replacement windows, flagstone veneer added.

971. 3952 Mount Vernon Dr Contributor

This is a one-story single-family residence constructed in 1954 in the Contemporary Ranch style. It is clad with textured stucco, brick and board and batten, and capped with a composition shake, cross-gable roof with a medium pitch. Roof features include wide eaves, and exposed purlins and rafter tails. The property is moderately sloped and includes an integral three-car garage. Alterations include: some replacement windows.

972. 3955 Mount Vernon Dr Contributor

This is a one-story single-family residence constructed in 1953 in the Traditional Ranch style. It is clad with brick, wood clapboard and smooth stucco, and capped with a composition shake, cross gable-on-hip roof with a medium pitch. Roof features include exposed purlins, and open eaves. The property is moderately sloped and includes an integral two-car garage. Alterations include: garage door replaced, security door added.

973. 3958 Mount Vernon Dr Contributor

This is a one-story single-family residence constructed in 1952 in the Minimal Ranch style. It is clad with textured stucco and brick, and capped with a composition shingle, cross-hipped roof with a low pitch. Roof features include boxed eaves. The property is moderately sloped and includes an integral two-car garage. Alterations include: garage door replaced.

974. 3961 Mount Vernon Dr Contributor

This is a one-story single-family residence constructed in 1954 in the Contemporary Ranch style. It is clad with smooth stucco, wood clapboard and flagstone, and capped with a composition shake, cross-hipped roof with a low pitch. Roof features include wide, boxed eaves. The property is moderately sloped and includes an integral two-car garage. Alterations include: garage door replaced, replacement windows, security door added, security window bars.

975. 4002 Mount Vernon Dr Non-Contributor

This property is a single-family residence built in 1950. It is a Non-Contributor to the View Park Historic District because it has been altered. Alterations include: completely altered from its original appearance.

976. 4003 Mount Vernon Dr Contributor

This is a one-story single-family residence constructed in 1955 in the Contemporary Ranch style. It is clad with smooth stucco, flagstone and wood clapboard, and capped with a composition shingle, cross-hipped roof with a low pitch. Roof features include wide, boxed eaves, and fascia boards. The property is moderately sloped and includes an integral two-car garage. Alterations include: garage door replaced.

977. 4010 Mount Vernon Dr Contributor

This is a one-story single-family residence constructed in 1953 in the Traditional Ranch style. It is clad with board and batten, wood clapboard and fieldstone, and capped with a composition shake, cross-gable on hip roof with a

National Register of Historic Places Continuation Sheet

View Park Historic District
Name of Property
Los Angeles County, CA
County and State
Name of multiple listing (if applicable)

Section number 7 Page 132

medium pitch. Roof features include exposed rafter tails, and dormers. The property is moderately sloped and includes an integral two-car garage. Alterations include: no major alterations.

978. 4011 Mount Vernon Dr Contributor

This is a one-story single-family residence constructed in 1953 in the Minimal Ranch style. It is clad with wood channel drop siding, flagstone and smooth stucco, and capped with a composition shingle, cross-hipped roof with a low pitch. Roof features include wide, boxed eaves. The property is moderately sloped and includes an integral two-car garage. Alterations include: entry steps tiled, garage door replaced, non-original door, replacement windows, tile cladding added, window surrounds added.

979. 4018 Mount Vernon Dr Contributor

This is a one-story single-family residence constructed in 1957 in the Contemporary Ranch style. It is clad with textured stucco and brick, and capped with a composition shingle, gable-on-hip roof with a low pitch. Roof features include a pierced roof, and wide, boxed eaves. The property is moderately sloped and includes an integral two-car garage. Alterations include: non-original door.

980. 4019 Mount Vernon Dr Contributor

This is a one-story single-family residence constructed in 1955 in the Contemporary Ranch style. It is clad with textured stucco and fieldstone, and capped with a composition tile, cross-hipped roof with a medium pitch. Roof features include boxed eaves. The property is moderately sloped and includes an integral two-car garage. Alterations include: garage door replaced, incompatible roofing material, replacement windows, security door added, fence added.

981, 4025 Mount Vernon Dr Contributor

This is a one-story single-family residence constructed in 1954 in the Traditional Ranch style. It is clad with wood vertical board, wood clapboard, smooth stucco, and brick, and capped with a composition shingle, cross-gable roof with a medium pitch. Roof features include a dovecote, and scalloped bargeboards. The property is moderately sloped and includes an integral two-car garage. Alterations include: awnings added, garage door replaced.

982. 4026 Mount Vernon Dr Contributor

This is a two-story single-family residence constructed in 1952 in the American Colonial Revival style. It is clad with brick, wood vertical board and textured stucco, and capped with a composition tile, cross-hipped roof with a medium pitch. Roof features include boxed eaves, and wall dormers. The property is moderately sloped and includes an integral two-car garage. Alterations include: garage door replaced.

983. 4034 Mount Vernon Dr Contributor

This is a two-story single-family residence constructed in 1951 in the American Colonial Revival style. It is clad with brick and wood channel drop siding, and capped with a composition shake, side-gable roof with a medium

pitch. Roof features include boxed eaves. The property is moderately sloped and includes a detached two-car garage. Alterations include: no major alterations.

984. 4035 Mount Vernon Dr Contributor

This is a one-story single-family residence constructed in 1953 in the Mid-Century Modern style. It is clad with wood vertical board, fieldstone and textured stucco, and capped with a rolled asphalt, flat roof with a flat pitch. Roof features include wide, boxed eaves, and exposed beams. The property is generally flat and level and includes a detached two-car garage. Alterations include: no major alterations.

985. 4040 Mount Vernon Dr

Contributor

National Register of Historic Places Continuation Sheet

View Park Historic District
Name of Property
Los Angeles County, CA
County and State
Name of multiple listing (if applicable)

Section number 7 Page 133

This is a two-story single-family residence constructed in 1950 in the American Colonial Revival style. It is clad with smooth stucco, and capped with a composition shingle, cross-hipped roof with a low pitch. Roof features include boxed eaves. Alterations include: some replacement windows.

986. 4043 Mount Vernon Dr Contributor

This is a one-story single-family residence constructed in 1953 in the American Colonial Revival Ranch style. It is clad with smooth stucco and brick, and capped with a composition shake, side-gable roof with a medium pitch. The property is generally flat and level and includes an integral two-car garage. Alterations include: garage door replaced, incompatible roofing material, security window bars.

987. 4046 Mount Vernon Dr Non-Contributor

This property is a single-family residence built in 1953. It is a Non-Contributor to the View Park Historic District because it has been altered. Alterations include: completely altered from its original appearance.

988. 4049 Mount Vernon Dr Contributor

This is a one-story single-family residence constructed in 1953 in the Oriental Ranch style. It is clad with wood vertical board, smooth stucco and brick, and capped with a composition shingle and wood shake, cross-hipped roof with a steep pitch. Roof features include flared eaves, and wide, boxed eaves. The property is generally flat and level and includes an integral two-car garage. Alterations include: garage door replaced, replacement windows.

989. 4050 Mount Vernon Dr Contributor

This is a two-story single-family residence constructed in 1953 in the American Colonial Revival style. It is clad with brick and wood channel drop siding, and capped with a composition shingle, cross-hipped roof with a steep pitch. Roof features include wall dormers. The property is generally flat and level and includes a detached two-car garage. Alterations include: driveway gate added, garage door replaced, security window bars.

990. 4105 Mount Vernon Dr Contributor

This is a two-story single-family residence constructed in 1951 in the American Colonial Revival style. It is clad with wood channel drop siding, textured stucco and flagstone, and capped with a composition tile, hipped roof with a medium pitch. Roof features include boxed eaves. The property is generally flat and level and includes a detached two-car garage and porte cochere. Alterations include: incompatible roofing material, security door added, some replacement windows.

991. 4106 Mount Vernon Dr Contributor

This is a one-story single-family residence constructed in 1954 in the Minimal Ranch style. It is clad with smooth stucco and fieldstone, and capped with a composition shingle, cross-hipped roof with a medium pitch. Roof features include boxed eaves. The property is generally flat and level and includes an integral two-car garage. Alterations include: garage door replaced.

992. 4111 Mount Vernon Dr Contributor

This is a one-story single-family residence constructed in 1953 in the Traditional Ranch style. It is clad with textured stucco, wood channel drop siding, brick, and wood vertical board, and capped with a composition shake, cross-gable roof with a medium pitch. Roof features include open eaves. The property is generally flat and level and includes an integral two-car garage. Alterations include: replacement windows.

993. 4116 Mount Vernon Dr Contributor

This is a one-story single-family residence constructed in 1962 in the Mid-Century Modern style. It is clad with board and batten, flagstone and smooth stucco, and capped with a composition shingle, front-gable roof with a medium pitch. Roof features include wide, open eaves, exposed purlins, and a pierced roof. The property is generally flat and level and includes an integral two-car garage. Alterations include: no major alterations.

OMB No. 1024-0018

United States Department of the Interior National Park Service

National Register of Historic Places Continuation Sheet

View Park Historic District
Name of Property
Los Angeles County, CA
County and State
Name of multiple listing (if applicable)

Section number ___7 Page _134

994, 4119 Mount Vernon Dr Contributor

This is a one-story single-family residence constructed in 1953 in the Traditional Ranch style. It is clad with board and batten, flagstone, stucco, and wood clapboard, and capped with a composition shingle, cross gable-on-hip roof with a medium pitch. Roof features include exposed purlins, and open eaves. The property is generally flat and level with an integral two-car garage. Alterations include: garage door replaced, non-original door, replacement windows, screen door added.

995. 4120 Mount Vernon Dr Contributor

This is a one-story single-family residence constructed in 1953 in the Traditional Ranch style. It is clad with smooth stucco, fieldstone and wood clapboard, and capped with a composition shingle, cross-gable on hip roof with a medium pitch. Roof features include boxed eaves, and exposed purlins. The property is generally flat and level and includes an integral three-car garage. Alterations include: no major alterations.

996. 4127 Mount Vernon Dr Contributor

This is a one-story single-family residence constructed in 1953 in the Traditional Ranch style. It is clad with fieldstone, vinyl siding and wood vertical board, and capped with a composition tile, cross-gable roof with a medium pitch. Roof features include dormers, and exposed rafter tails. The property is generally flat and level and includes an integral two-car garage. Alterations include: garage door replaced, incompatible roofing material, replacement windows, security door added, vinyl siding added.

997. 4130 Mount Vernon Dr Contributor

This is a one-story single-family residence constructed in 1953 in the Traditional Ranch style. It is clad with wood clapboard and brick, and capped with a composition shingle, cross-gable on hip roof with a medium pitch. Roof features include exposed purlins, open eaves, a dovecote, and a skylight. The property is generally flat and level and includes an integral two-car garage. Alterations include: entry floor tiled, security door added, some replacement windows, walkway tiled.

998. 4133 Mount Vernon Dr Contributor

This is a one-story single-family residence constructed in 1952 in the Traditional Ranch style. It is clad with board and batten, wood clapboard, smooth stucco, and brick, and capped with a composition shingle, cross gable-on-hip roof with a medium pitch. Roof features include wall dormers, and exposed rafter tails. The property is generally flat and level and includes an integral two-car garage. Alterations include: security door added, security window bars, some replacement windows.

999. 4138 Mount Vernon Dr Contributor

This is a one-story single-family residence constructed in 1951 in the Contemporary Ranch style. It is clad with smooth stucco, wood vertical board and flagstone, and capped with a composition shingle, cross-hipped roof with a low pitch. Roof features include a pierced roof, canted fascia boards, and boxed eaves. The property is generally flat and level and includes an integral two-car garage. Alterations include: garage door replaced, security door added.

1000. 4144 Mount Vernon Dr Contributor

This is a one-story single-family residence constructed in 1953 in the Traditional Ranch style. It is clad with board and batten, wood clapboard, smooth stucco and fieldstone, and capped with a composition shake, cross gable-on-hip roof with a medium pitch. Roof features include a dormer, and exposed purlins and rafter tails. The property is generally flat and level and includes an integral two-car garage. Alterations include: no major alterations.

1001. 4152 Mount Vernon Dr Contributor

This is a two-story single-family residence constructed in 1953 in the Minimal Ranch style. It is clad with smooth

National Register of Historic Places Continuation Sheet

View Park Historic District
Name of Property
Los Angeles County, CA
County and State
Name of multiple listing (if applicable)

Section number ___7 Page _135_

stucco and brick, and capped with a composition shingle, cross-hipped roof with a medium pitch. Roof features include boxed eaves. The property is generally flat and level and includes an integral two-car garage. Alterations include: garage door replaced.

1002. 4155 Mount Vernon Dr Non-Contributor

This property is a single-family residence built in 1952. It is a Non-Contributor to the View Park Historic District because it has been altered. Alterations include: non-original door, replacement windows, windows resized, window surrounds added, non-original secondary doors, columns added, balconies added.

1003. 4160 Mount Vernon Dr Contributor

This is a two-story single-family residence constructed in 1950 in the American Colonial Revival style. It is clad with wood clapboard, brick and smooth stucco, and capped with a composition shingle, hipped roof with a medium pitch. Roof features include boxed eaves. The property is generally flat and level. Alterations include: driveway gate added.

1004. 4163 Mount Vernon Dr Contributor

This is a one-story single-family residence constructed in 1951 in the Minimal Ranch style. It is clad with smooth stucco and wood clapboard, and capped with a composition shingle, cross-gable roof with a medium pitch. Roof features include open eaves. The property is generally flat and level and includes an integral two-car garage. Alterations include: replacement windows.

1005. 4166 Mount Vernon Dr Contributor

This is a one-story single-family residence constructed in 1953 in the Contemporary Ranch style. It is clad with smooth stucco and flagstone, and capped with a rock surface, cross-hipped roof with a low pitch. Roof features include wide, boxed eaves, and canted fascia boards. The property is generally flat and level and includes an integral two-car garage. Alterations include: security gate added to porch, driveway replaced with pavers.

1006. 4173 Mount Vernon Dr Contributor

This is a one-story single-family residence constructed in 1950 in the Traditional Ranch style. It is clad with wood clapboard, flagstone and smooth stucco, and capped with a composition shake, cross gable-on-hip roof with a medium pitch. Roof features include boxed eaves, and a dovecote. The property is generally flat and level and includes an integral two-car garage. Alterations include: incompatible roofing material.

1007. 4174 Mount Vernon Dr Non-Contributor

This property is a single-family residence built in 1953 in the Contemporary Ranch style. It is a Non-Contributor to the View Park Historic District because it has been altered. Alterations include: garage door replaced, landscape/hardscape altered, non-original door, some replacement windows, columns added, window surrounds added, second story addition possibly dating to period of significance.

1008. 4180 Mount Vernon Dr Contributor

This is a one-story single-family residence constructed in 1956 in the Traditional Ranch style. It is clad with board and batten, smooth stucco and brick, and capped with a composition shingle, cross-gable roof with a medium pitch. Roof features include open eaves. The property is on a sloped corner and includes an integral two-car garage. Alterations include: garage door replaced, non-original door, replacement windows.

1009. 4181 Mount Vernon Dr Contributor

This is a two-story single-family residence constructed in 1930s in the Tudor Revival style. It is clad with brick and board and batten, and capped with a composition shingle, combination gable and hipped roof with a steep pitch. Roof features include bargeboards. The property is on a corner and includes an integral three-car garage. Alterations include: security gate added to porch.

National Register of Historic Places Continuation Sheet

View Park Historic District
Name of Property
Los Angeles County, CA
County and State
Name of multiple listing (if applicable)

Section number ___7 Page _136

1010. 4188 Mount Vernon Dr Contributor

This is a one-story single-family residence constructed in 1965 in the Oriental Ranch style. It is clad with smooth stucco, fieldstone and pecky cedar vertical board, and capped with a composition shake, cross-hipped roof with a low pitch. Roof features include wide, boxed eaves. The property is on a sloped corner and includes an integral three-car garage. Alterations include: no major alterations.

1011. 4191 Mount Vernon Dr Contributor

This is a one-story single-family residence constructed in 1958 in the Contemporary Ranch style. It is clad with smooth stucco and fieldstone, and capped with a composition shake, cross-hipped roof with a medium pitch. Roof features include wide, boxed eaves, and canted fascia boards. The property is on a sloped corner and includes an integral two-car garage. Alterations include: garage door replaced, incompatible roofing material, non-original door, some replacement windows.

1012. 4196 Mount Vernon Dr Contributor

This is a one-story single-family residence constructed in 1957 in the Oriental Ranch style. It is clad with smooth stucco and fieldstone, and capped with a composition shingle, cross-hipped roof with a medium pitch. Roof features include wide, boxed eaves, and canted fascia boards. The property is moderately sloped and includes an integral two-car garage. Alterations include: garage door replaced, non-original door, security gate added to porch.

1013. 4202 Mount Vernon Dr Contributor

This is a one-story single-family residence constructed in 1957 in the Traditional Ranch style. It is clad with board and batten, wood clapboard, brick and smooth stucco, and capped with a composition shake, cross-gable roof with a medium pitch. Roof features include a dovecote, and exposed rafter tails. The property is moderately sloped and includes an integral two-car garage. Alterations include: no major alterations.

1014. 4205 Mount Vernon Dr Contributor

This is a two-story single-family residence constructed in 1956 in the Traditional Ranch style. It is clad with wood clapboard, board and batten and fieldstone, and capped with a composition shake, combination roof with a medium pitch. Roof features include wide eaves, exposed rafter tails, and a dovecote. The property is on a sloped corner and includes an integral two-car garage. Alterations include: security door added.

1015. 4214 Mount Vernon Dr Contributor

This is a one-story single-family residence constructed in 1964 in the Mid-Century Modern style. It is clad with brick and wood board, and capped with a rolled asphalt, flat roof with a flat pitch. Roof features include a pierced roof, and fascia boards. The property is moderately sloped and includes an integral three-car garage. Alterations include: security gate added to porch.

1016. 4219 Mount Vernon Dr Contributor

This is a one-story single-family residence constructed in 1956 in the Contemporary Ranch style. It is clad with smooth stucco and fieldstone, and capped with a composition shingle, cross-hipped roof with a medium pitch. Roof features include wide, boxed eaves, and canted fascia boards. The property is moderately sloped and includes an integral two-car garage. Alterations include: garage door replaced, security door added, some replacement windows, tile added to entry.

1017. 4224 Mount Vernon Dr Contributor

This is a one-story single-family residence constructed in 1959 in the Contemporary Ranch style. It is clad with smooth stucco and fieldstone, and capped with a composition tile, cross-hipped roof with a steep pitch. Roof features include wide, boxed eaves. The property is moderately sloped and includes an integral three-car garage. Alterations include: no major alterations.

National Register of Historic Places Continuation Sheet

View Park Historic District
Name of Property
Los Angeles County, CA
County and State
Name of multiple listing (if applicable)

Section number ___7 Page _137

1018. 4227 Mount Vernon Dr Contributor

This is a one-story single-family residence constructed in 1959 in the Mid-Century Modern style. It is clad with wood vertical board, smooth stucco and concrete block, and capped with a composition shingle, cross-gable and flat roof with a low pitch. Roof features include exposed beams. The property is generally flat and level and includes an integral two-car garage and a carport. Alterations include: fence added to interior courtyard.

1019. 4230 Mount Vernon Dr Non-Contributor

This property is a single-family residence built in 1962 in the Contemporary Ranch style. It is a Non-Contributor to the View Park Historic District because it has been altered. Alterations include: garage door replaced, non-original door, replacement windows, stucco over original wall finish, driveway replaced with pavers.

1020. 4235 Mount Vernon Dr Contributor

This is a one-story single-family residence constructed in 1968 in the Contemporary Ranch style. It is clad with brick, wood vertical board and smooth stucco, and capped with a composition shingle, side-gable roof with a steep pitch. Roof features include a pierced roof, and exposed beams and rafters. The property is generally flat and level and includes an integral three-car garage. Alterations include: no major alterations.

1021. 4244 Mount Vernon Dr Contributor

This is a one-story single-family residence constructed in 1957 in the Oriental Ranch style. It is clad with smooth stucco and fieldstone, and capped with a composition shake, cross-hipped roof with a medium pitch. Roof features include canted fascia boards. The property is moderately sloped and includes an integral two-car garage. Alterations include: replacement windows.

1022, 4245 Mount Vernon Dr Contributor

This is a one-story single-family residence constructed in 1957 in the Contemporary Ranch style. It is clad with pecky cedar vertical board, fieldstone and smooth stucco, and capped with a composition shake, combination gable and hipped roof with a medium pitch. Roof features include wide, boxed eaves, and canted fascia boards. The property is generally flat and level and includes an integral three-car garage. Alterations include: no major alterations.

1023, 4256 Mount Vernon Dr Contributor

This is a one-story single-family residence constructed in 1957 in the Oriental Ranch style. It is clad with smooth stucco and fieldstone, and capped with a composition shake, cross-hipped roof with a medium pitch. Roof features include flared eaves, canted fascia boards, and wide, boxed eaves. The property is on a sloped corner and includes an integral three-car garage. Alterations include: no major alterations.

1024. 4268 Mount Vernon Dr Contributor

This is a one-story single-family residence constructed in 1958 in the Traditional Ranch style. It is clad with smooth stucco, flagstone and wood vertical board, and capped with a composition shake, cross-hipped roof with a medium pitch. Roof features include boxed eaves, and canted fascia boards. The property is on a sloped corner and includes an integral two-car garage. Alterations include: no major alterations.

1025. 4271 Mount Vernon Dr Non-Contributor

This property is a single-family residence built in 1974. It is a Non-Contributor to the View Park Historic District because it was constructed outside the period of significance.

1026. 4280 Mount Vernon Dr Contributor

This is a one-story single-family residence constructed in 1958 in the Contemporary Ranch style. It is clad with board and batten, flagstone and smooth stucco, and capped with a composition shake, cross-hipped roof with a

National Register of Historic Places Continuation Sheet

View Park Historic District
Name of Property
Los Angeles County, CA
County and State
Name of multiple listing (if applicable)

Section number ___7 Page _138

medium pitch. Roof features include canted fascia boards, and wide, boxed eaves. The property is generally flat and level and includes an integral two-car garage. Alterations include: no major alterations.

1027. 4281 Mount Vernon Dr Contributor

This is a one-story single-family residence constructed in 1962 in the Mid-Century Modern style. It is clad with wood vertical board and stone, and capped with a rolled asphalt, flat roof with a flat pitch. Roof features include wide, convex eaves. The property is moderately sloped and includes an integral three-car garage. Alterations include: no major alterations.

1028. 4291 Mount Vernon Dr Non-Contributor

This property is a single-family residence built in 1959. It is a Non-Contributor to the View Park Historic District because it has been altered. Alterations include: completely altered from its original appearance.

1029. 4296 Mount Vernon Dr Contributor

This is a two-story single-family residence constructed in 1968 in the Oriental Ranch style. It is clad with smooth stucco, fieldstone, brick and pecky cedar board, and capped with a composition shake, cross-hipped roof with a medium pitch. Roof features include boxed eaves. The property is on a sloped corner and includes an integral two-car garage. Alterations include: no major alterations.

1030. 4305 Mount Vernon Dr Contributor

This is a one-story single-family residence constructed in 1957 in the Oriental Ranch style. It is clad with smooth stucco and fieldstone, and capped with a composition shake, cross-hipped roof with a medium pitch. Roof features include wide, boxed eaves, and canted fascia boards. The property is generally flat and level and includes an integral two-car garage. Alterations include: garage door replaced.

1031. 4313 Mount Vernon Dr Contributor

This is a one-story single-family residence constructed in 1957 in the Contemporary Ranch style. It is clad with smooth stucco, textured stucco and flagstone, and capped with a composition shingle, combination roof with a medium and flat pitch. Roof features include wide, boxed eaves, and canted fascia boards. The property is generally flat and level and includes an integral two-car garage. Alterations include: garage door replaced, security door added, security window bars.

1032. 4323 Mount Vernon Dr Contributor

This is a one-story single-family residence constructed in 1961 in the Contemporary Ranch style. It is clad with pecky cedar vertical board and smooth stucco, and capped with a composition shake, cross-hipped roof with a medium pitch. Roof features include wide, boxed eaves, and fascia boards. The property is generally flat and level and includes an integral two-car garage. Alterations include: garage door replaced, non-original door.

1033. 4331 Mount Vernon Dr Contributor

This is a one-story single-family residence constructed in 1957 in the Oriental Ranch style. It is clad with board and batten, fieldstone and smooth stucco, and capped with a composition shingle, cross-hipped roof with a medium pitch. Roof features include flared eaves, wide, boxed eaves, and canted fascia boards. The property is generally flat and level and includes an integral two-car garage. Alterations include: garage door replaced.

1034, 4334 Mount Vernon Dr Contributor

This is a one-story single-family residence constructed in 1957 in the Contemporary Ranch style. It is clad with smooth stucco and fieldstone, and capped with a composition shingle, cross-hipped roof with a medium pitch. Roof features include wide, boxed eaves, and canted fascia boards. The property is on a corner and includes an integral three-car garage. Alterations include: garage door replaced, non-original door, some replacement windows.

National Register of Historic Places Continuation Sheet

View Park Historic District
Name of Property
Los Angeles County, CA
County and State
Name of multiple listing (if applicable)

Section number ___7 Page _139

1035. 4341 Mount Vernon Dr Non-Contributor

This property is a single-family residence built in 1957. It is a Non-Contributor to the View Park Historic District because it has been altered. Alterations include: addition to upper story, garage door replaced, non-original door, security gate added to porch, security window bars.

1036. 4351 Mount Vernon Dr Contributor

This is a one-story single-family residence constructed in 1964 in the Oriental Ranch style. It is clad with textured stucco and fieldstone, and capped with a composition shake, cross gable-on-hip roof with a medium pitch. Roof features include a decorative roof vent, decorative, exposed purlins, and open and boxed eaves. The property is generally flat and level and includes an integral three-car garage. Alterations include: no major alterations.

1037. 4361 Mount Vernon Dr Contributor

This is a one-story single-family residence constructed in 1962 in the Contemporary Ranch style. It is clad with smooth stucco and fieldstone, and capped with a composition shingle, cross-hipped roof with a low pitch. Roof features include wide, boxed eaves, and canted fascia boards. The property is generally flat and level and includes an integral two-car garage. Alterations include: garage door replaced, landscape/hardscape altered, some replacement windows.

1038, 4366 Mount Vernon Dr Contributor

This is a one-story single-family residence constructed in 1960 in the Contemporary Ranch style. It is clad with board and batten and fieldstone, and capped with a composition shingle, cross-hipped roof with a steep pitch. Roof features include wide, open eaves. The property is on a corner and includes an integral two-car garage. Alterations include: garage door replaced, some replacement windows.

1039. 4369 Mount Vernon Dr Contributor

This is a one-story single-family residence constructed in 1960 in the Contemporary Ranch style. It is clad with smooth stucco and fieldstone, and capped with a composition shake, cross-hipped roof with a medium pitch. Roof features include wide, boxed eaves, and canted fascia boards. The property is generally flat and level and includes an integral three-car garage. Alterations include: garage door replaced.

1040. 4381 Mount Vernon Dr Contributor

This is a one-story single-family residence constructed in 1959 in the Oriental Ranch style. It is clad with smooth stucco and fieldstone, and capped with a composition shake, cross-hipped roof with a medium pitch. Roof features include wide, boxed eaves, and canted fascia boards. The property is generally flat and level and includes an integral three-car garage. Alterations include: non-original door, entry path and driveway replaced with pavers.

1041. 4391 Mount Vernon Dr Contributor

This is a one-story single-family residence constructed in 1959 in the Traditional Ranch style. It is clad with wood clapboard, board and batten, smooth stucco, and fieldstone, and capped with a composition shake, combination roof with a medium pitch. Roof features include exposed purlins and rafter tails, and a dormer. The property is generally flat and level and includes an integral three-car garage. Alterations include: no major alterations.

1042. 4476 Mount Vernon Dr Contributor

This is a one-story single-family residence constructed in 1962 in the Mid-Century Modern style. It is clad with smooth stucco, fieldstone and board and batten, and capped with a rolled asphalt, flat roof with a flat pitch. Roof features include a pierced roof, exposed beams, and wide, boxed eaves. The property is on a corner and includes an integral two-car garage. Alterations include: garage door replaced. The residence was designed by noted architect Charles W. Wong.

National Register of Historic Places Continuation Sheet

View Park Historic District
Name of Property
Los Angeles County, CA
County and State
Name of multiple listing (if applicable)

Section number ___7 Page _140

1043. 4484 Mount Vernon Dr Non-Contributor

This property is a single-family residence built in 1974. It is a Non-Contributor to the View Park Historic District because it is obscured from view.

1044, 4494 Mount Vernon Dr Non-Contributor

This property is a single-family residence built in 1964. It is a Non-Contributor to the View Park Historic District because it is obscured from view.

1045. 4508 Mount Vernon Dr Contributor

This is a one-story single-family residence constructed in 1964 in the Contemporary Ranch style. It is clad with brick and smooth stucco, and capped with a composition shingle, combination shed and gable roof with a low pitch. Roof features include a pierced roof, exposed beams, fascia boards, and wide, boxed eaves. The property is generally flat and level and includes an integral two-car garage. Alterations include: security window bars.

1046. 4516 Mount Vernon Dr Contributor

This is a one-story single-family residence constructed in 1959 in the Contemporary Ranch style. It is clad with board and batten, fieldstone and smooth stucco, and capped with a composition shingle, cross gable-on-hip roof with a medium pitch. Roof features include wide, boxed eaves. The property is generally flat and level and includes an integral two-car garage. Alterations include: replacement windows.

1047. 4526 Mount Vernon Dr Contributor

This is a one-story single-family residence constructed in 1956 in the Contemporary Ranch style. It is clad with smooth stucco, and capped with a composition shingle, cross-hipped roof with a medium pitch. Roof features include open eaves, and canted fascia boards. The property is moderately sloped and includes an integral two-car garage. Alterations include: non-original doors.

1048. 4536 Mount Vernon Dr Contributor

This is a one-story single-family residence constructed in 1956 in the Minimal Ranch style. It is clad with smooth stucco, brick, wood clapboard and wood vertical board, and capped with a composition shake, cross-hipped roof with a medium pitch. Roof features include canted fascia boards, and open eaves. The property is moderately sloped and includes an integral two-car garage. Alterations include: non-original doors.

1049. 4542 Mount Vernon Dr Contributor

This is a one-story single-family residence constructed in 1958 in the Oriental Ranch style. It is clad with smooth stucco, and capped with a composition shingle, cross gable-on-hip roof with a medium pitch. Roof features include flared eaves, wide, boxed eaves, and exposed purlins. The property is generally flat and level and includes an integral two-car garage. Alterations include: garage door replaced, non-original door.

1050. 4550 Mount Vernon Dr Contributor

This is a split level single-family residence constructed in 1956 in the Mid-Century Modern style. It is clad with smooth stucco and brick, and capped with a rolled asphalt, flat roof with a flat pitch. Roof features include wide, boxed eaves. The property is moderately sloped and includes an integral two-car garage. Alterations include: non-original door.

1051. 4560 Mount Vernon Dr Non-Contributor

This property is a single-family residence built in 1955. It is a Non-Contributor to the View Park Historic District because it has been altered. Alterations include: garage door replaced, incompatible roofing material, non-original door, replacement windows, stucco over original wall finish, entry tiled.

National Register of Historic Places Continuation Sheet

View Park Historic District
Name of Property
Los Angeles County, CA
County and State
Name of multiple listing (if applicable)

Section number ___7 Page _141_

1052. 4566 Mount Vernon Dr Contributor

This is a one-story single-family residence constructed in 1959 in the Contemporary Ranch style. It is clad with smooth stucco and fieldstone, and capped with a composition tile, cross-hipped roof with a medium pitch. Roof features include canted fascia boards, and boxed eaves. The property is moderately sloped and includes an integral two-car garage. Alterations include: garage door replaced, incompatible roofing material, security gate added to porch, security screen added to windows.

1053. 4572 Mount Vernon Dr Contributor

This is a one-story single-family residence constructed in 1953 in the Traditional Ranch style. It is clad with wood clapboard, wood vertical board, flagstone and smooth stucco, and capped with a composition tile, cross-gable roof with a medium pitch. Roof features include exposed purlins and rafter tails. The property is moderately sloped and includes an integral two-car garage. Alterations include: garage door replaced, incompatible roofing material, security door added, security window bars, some replacement windows.

1054. 4577 Mount Vernon Dr Contributor

This is a one-story single-family residence constructed in 1955 in the Minimal Ranch style. It is clad with smooth stucco, flagstone and wood vertical board, and capped with a composition shingle, cross-hipped roof with a medium pitch. Roof features include boxed eaves. The property is on a sloped corner and includes an integral two-car garage. Alterations include: entry floor tiled, non-original door, some replacement windows.

1055. 4580 Mount Vernon Dr Contributor

This is a one-story single-family residence constructed in 1952 in the Traditional Ranch style. It is clad with wood clapboard, wood vertical board, smooth stucco and brick, and capped with a wood shake, cross gable-on-hip roof with a steep pitch. Roof features include open eaves. The property is steeply sloped and includes an integral two-car garage. Alterations include: garage door replaced, security door added, some replacement windows.

1056. 4585 Mount Vernon Dr Non-Contributor

This property is a single-family residence built in 1953 in the Minimal Ranch style. It is a Non-Contributor to the View Park Historic District because it has been altered. Alterations include: garage door replaced, security door added, some replacement windows, windows resized, window surrounds added.

1057. 4586 Mount Vernon Dr Contributor

This is a one-story single-family residence constructed in 1953 in the Traditional Ranch style. It is clad with smooth stucco and brick, and capped with a composition shingle, cross-hipped roof with a steep pitch. Roof features include boxed eaves. The property is steeply sloped and includes an integral two-car garage. Alterations include: garage door replaced, security door added, some replacement windows.

1058. 4591 Mount Vernon Dr Contributor

This is a one-story single-family residence constructed in 1953 in the Minimal Ranch style. It is clad with smooth stucco and fieldstone, and capped with a composition shingle, cross-hipped roof with a medium pitch. Roof features include wide, boxed eaves. The property is steeply sloped and includes an integral two-car garage. Alterations include: garage door replaced, some replacement windows.

1059. 4595 Mount Vernon Dr Contributor

This is a one-story single-family residence constructed in 1956 in the Oriental Ranch style. It is clad with smooth stucco, wood shingle and flagstone, and capped with a composition shingle, cross-hipped roof with a medium pitch. Roof features include wide, boxed eaves. The property is on a sloped corner and includes an integral three-

National Register of Historic Places Continuation Sheet

View Park Historic District
Name of Property
Los Angeles County, CA
County and State
Name of multiple listing (if applicable)

Section r	number	7	Page	142

car garage. Alterations include: garage door replaced.

1060. 4598 Mount Vernon Dr Contributor

This is a one-story single-family residence constructed in 1952 in the Minimal Ranch style. It is clad with smooth stucco, brick, wood vertical board and wood clapboard, and capped with a composition shingle, cross gable-on-hip roof with a medium pitch. Roof features include fascia boards, and open eaves. The property is on a sloped corner and includes an integral three-car garage. Alterations include: garage door replaced, non-original door, some replacement windows.

National Register of Historic Places Continuation Sheet

View Park Historic District
Name of Property
Los Angeles County, CA
County and State
Name of multiple listing (if applicable)

Section number 7 Page 143

Mullen Place

1061. 3702 Mullen Pl

Contributor

This is a two-story single-family residence constructed in 1935 in the Monterey Revival style with Minimal Traditional elements. It is clad with smooth stucco, brick, wood vertical board, and wood clapboard, and capped with a composition shingle, combination side-gable and shed roof with a medium pitch. Roof features include exposed rafter tails. The property is generally flat and level and includes a detached two-car garage. Alterations include: non-original door, perimeter fence added, some replacement windows.

1062. 3708 Mullen Pl

Contributor

This is a two-story single-family residence constructed in 1937 in the Monterey Revival style with Minimal Traditional elements. It is clad with textured stucco and brick, and capped with a composition shingle, side-gable roof with a medium pitch. Roof features include open eaves. The property is generally flat and level and includes an integral two-car garage. Alterations include: replacement windows, security door added, stucco over original wall finish.

1063. 3714 Mullen PI

Contributor

This is a two-story single-family residence constructed in 1952 in the Minimal Traditional style. It is clad with smooth stucco and brick, and capped with a composition shingle, cross-hipped roof with a medium pitch. Roof features include boxed eaves. The property is generally flat and level and includes an integral two-car garage. Alterations include: garage door replaced.

1064. 3718 Mullen PI

Contributor

This is a split level single-family residence constructed in 1951 in the Minimal Traditional style. It is clad with textured stucco, and capped with a composition shingle, combination gable and hipped roof with a low pitch. Roof features include open eaves. The property is generally flat and level and includes an integral two-car garage. Alterations include: garage door replaced, non-original door, replacement windows.

1065. 3728 Mullen PI

Contributor

This is a two-story single-family residence constructed in 1955 in the Contemporary Ranch style. It is clad with smooth stucco and wood clapboard, and capped with a composition shingle, cross-hipped roof with a low pitch. Roof features include wide, boxed eaves. The property is generally flat and level and includes an integral two-car garage. Alterations include: garage door replaced, replacement windows.

1066. 3736 Mullen Pl

Contributor

This is a split level single-family residence constructed in 1930 in the Spanish Colonial Revival style. It is clad with smooth stucco, and capped with a clay tile, combination gable and hipped roof with a medium pitch. Roof features include exposed rafter tails. The property is generally flat and level and includes an integral two-car garage. Alterations include: security window bars, some replacement windows.

1067. 3740 Mullen Pl

Contributor

This is a split level single-family residence constructed in 1951 in the Minimal Ranch style. It is clad with board and batten, smooth stucco and brick, and capped with a composition shingle, side-gable roof with a medium pitch. Roof features include open eaves. The property is generally flat and level and includes an integral two-car garage. Alterations include: garage door replaced, replacement windows, gate added to entry porch.

OMB No. 1024-0018

United States Department of the Interior National Park Service

National Register of Historic Places Continuation Sheet

View Park Historic District
Name of Property
Los Angeles County, CA
County and State
Name of multiple listing (if applicable)

Section number ___7 Page _144

Northland Drive

1068. 3600 Northland Dr Contributor

This is a one-story single-family residence constructed in 1940 in the Minimal Traditional style. It is clad with smooth stucco, wood channel drop siding and stone veneer, and capped with a composition shingle, combination gable and hipped roof with a medium pitch. Roof features include a dormer. The property is steeply sloped and includes an integral two-car garage. Alterations include: garage door replaced, skylights added, some replacement windows, stone veneer over original wall finish, porch enclosed with lattice, dormer added.

1069. 3614 Northland Dr

Contributor

This is a one-story single-family residence constructed in 1957 in the Minimal Traditional style. It is clad with smooth stucco and fieldstone, and capped with a composition shingle, cross-hipped roof with a medium pitch. Roof features include boxed eaves. The property is steeply sloped and includes an integral two-car garage. Alterations include: replacement windows.

1070. 3621 Northland Dr

Contributor

This is a one-story single-family residence constructed in 1939 in the Spanish Colonial Revival style. It is clad with textured stucco, and capped with a clay tile, combination gable and flat roof with a medium and flat pitch. The property is steeply sloped and includes an integral two-car garage and carport. Alterations include: no major alterations.

1071. 3622 Northland Dr

Contributor

This is a two-story single-family residence constructed in 1940 in the Minimal Traditional style. It is clad with smooth stucco and wood clapboard, and capped with a composition shingle, combination roof with a low pitch. Roof features include exposed rafter tails, and boxed eaves. The property is steeply sloped and includes an integral two-car garage. Alterations include: garage door replaced, security door added, some replacement windows, awnings added, metal railings added.

1072. 3630 Northland Dr

Non-Contributor

This property is a single-family residence built in 1979. It is a Non-Contributor to the View Park Historic District because it was constructed outside the period of significance.

1073. 3631 Northland Dr

Contributor

This is a one-story single-family residence constructed in 1938 in the Minimal Traditional style. It is clad with smooth stucco, and capped with a composition shingle, cross-hipped roof with a medium pitch. The property is steeply sloped and includes an integral two-car garage. Alterations include: landscape/hardscape altered, replacement windows, security door added, trellis added to entry.

1074, 3636 Northland Dr

Contributor

This is a two-story single-family residence constructed in 1939 in the Minimal Traditional style. It is clad with textured stucco, and capped with a composition shingle, combination gable and hipped roof with a medium pitch. Roof features include exposed rafter tails. The property is steeply sloped and includes an integral two-car garage. Alterations include: awning added, garage door replaced, replacement windows, security window bars, balustrade added, gate added to entry path, entry steps tiled.

1075. 3639 Northland Dr

Contributor

This is a one-story single-family residence constructed in 1936 in the Minimal Traditional style. It is clad with smooth stucco and wood channel drop siding, and capped with a composition shingle, cross-gable roof with a

medium pitch. The property is steeply sloped and includes an integral two-car garage. Alterations include: garage

National Register of Historic Places Continuation Sheet

View Park Historic District
Name of Property
Los Angeles County, CA
County and State
Name of multiple listing (if applicable)

Section number ___7 Page _145

door replaced.

1076. 3644 Northland Dr

Contributor

This is a one-story single-family residence constructed in 1941 in the Minimal Traditional style. It is clad with textured stucco, and capped with a composition shingle, combination roof with a medium pitch. The property is steeply sloped and includes a detached two-car garage. Alterations include: garage door replaced, non-original door, some replacement windows.

1077. 3647 Northland Dr

Contributor

This is a one-story single-family residence constructed in 1937 in the Minimal Traditional style. It is clad with smooth stucco, and capped with a composition shingle, hipped roof with a medium pitch. The property is steeply sloped and includes an integral two-car garage. Alterations include: garage door replaced, some replacement windows.

1078. 3653 Northland Dr

Non-Contributor

This property is a single-family residence built in 1941 in the Minimal Traditional style. It is a Non-Contributor to the View Park Historic District because it has been altered. Alterations include: incompatible roofing material, perimeter fence added, security window bars, security gate added to porch, possible brick veneer over original wall finish.

1079. 3660 Northland Dr

Contributor

This is a split level single-family residence constructed in 1959 in the Contemporary Ranch style. It is clad with smooth stucco and wood vertical board, and capped with a composition shingle, combination shed and gable roof with a low pitch. Roof features include wide eaves. The property is steeply sloped and includes an integral two-car garage. Alterations include: security door added, security window bars.

1080. 3663 Northland Dr

Contributor

This is a split level single-family residence constructed in 1956 in the Contemporary Ranch style. It is clad with smooth stucco, wood clapboard and fieldstone, and capped with a composition shake, cross-gable roof with a medium pitch. Roof features include wide eaves. The property is steeply sloped and includes an integral two-car garage. Alterations include: no major alterations.

1081. 3668 Northland Dr

Contributor

This is a two-story single-family residence constructed in 1938 in the American Colonial Revival style. It is clad with smooth stucco, wood channel drop siding and brick, and capped with a composition shingle, hipped roof with a steep pitch. Roof features include wall dormers. The property is steeply sloped and includes an integral two-car garage. Alterations include: garage door replaced.

1082. 3669 Northland Dr

Contributor

This is a one-story single-family residence constructed in 1936 in the Streamline Moderne style. It is clad with smooth stucco, and capped with a composition shingle, combination cross-hipped and flat roof with a medium and flat pitch. The property is steeply sloped and includes an integral three-car garage. Alterations include: garage door replaced, security door added, some replacement windows.

1083. 3676 Northland Dr

Contributor

This is a two-story single-family residence constructed in 1938 in the American Colonial Revival style. It is clad with smooth stucco and wood channel drop siding, and capped with a composition shingle, cross-hipped roof with a low pitch. The property is steeply sloped. Alterations include: no major alterations.

1084. 3677 Northland Dr

Non-Contributor

This property is a single-family residence built in 1951 in the Minimal Ranch style. It is a Non-Contributor to the

National Register of Historic Places Continuation Sheet

View Park Historic District
Name of Property
Los Angeles County, CA
County and State
Name of multiple listing (if applicable)

Section number ___7 Page _146

View Park Historic District because it has been altered. Alterations include: garage door replaced, non-original door, some replacement windows, stucco over original wall finish.

1085. 3685 Northland Dr Contributor

This is a two-story single-family residence constructed in 1935 in the Spanish Colonial Revival style. It is clad with textured stucco, and capped with a clay tile, combination gable and hipped roof with a medium pitch. Roof features include exposed rafter tails. The property is steeply sloped and includes a detached two-car garage with carport. Alterations include: replacement windows, security window bars, carport added, perimeter wall added.

1086. 3700 Northland Dr Contributor

This is a two-story single-family residence constructed in 1938 in the American Colonial Revival style. It is clad with wood clapboard and smooth stucco, and capped with a composition shingle, cross-gable roof with a medium pitch. The property is on a steeply sloped corner and includes an integral two-car garage. Alterations include: addition to side elevation.

1087. 3701 Northland Dr Contributor

This is a two-story single-family residence constructed in 1936 in the Minimal Traditional style. It is clad with smooth stucco, flagstone and wood channel drop siding, and capped with a composition shingle, side-gable roof with a medium pitch. The property is steeply sloped and includes an integral two-car garage. Alterations include: driveway gate added, garage door replaced, some replacement windows.

1088. 3711 Northland Dr Contributor

This is a two-story single-family residence constructed in 1936 in the Monterey Revival style. It is clad with smooth stucco, and capped with a clay tile, combination gable and hipped roof with a medium pitch. Roof features include exposed rafter tails. The property is steeply sloped and includes an integral two-car garage. Alterations include: screen doors added to balcony doors. The residence was designed by architects Postle & Postle.

1089. 3714 Northland Dr Contributor

This is a two-story single-family residence constructed in 1938 in the Spanish Colonial Revival style. It is clad with textured stucco and fieldstone, and capped with a clay tile, hipped roof with a medium pitch. The property is moderately sloped and includes an integral two-car garage. Alterations include: some replacement windows, stone veneer over original wall finish, stucco over original wall finish.

1090. 3717 Northland Dr Contributor

This is a two-story single-family residence constructed in 1937 in the American Colonial Revival style. It is clad with brick, wood vertical board and smooth stucco, and capped with a composition shake, cross-hipped roof with a medium pitch. Roof features include wall dormers. The property is steeply sloped and includes an integral two-car garage. Alterations include: garage door replaced, some replacement windows.

1091. 3724 Northland Dr Contributor

This is a two-story single-family residence constructed in 1936 in the Spanish Colonial Revival style. It is clad with textured stucco, and capped with a clay tile, combination gable and hipped roof with a low pitch. Roof features include exposed rafter tails. The property is moderately sloped and includes an integral two-car garage. Alterations include: garage door replaced, security window bars, some replacement windows.

1092. 3727 Northland Dr Contributor

This is a two-story single-family residence constructed in 1942 in the Minimal Traditional style. It is clad with smooth stucco, wood channel drop siding and flagstone, and capped with a composition shingle, cross-hipped roof with a medium pitch. The property is generally flat and level and includes an integral two-car garage. Alterations include: no major alterations.

National Register of Historic Places Continuation Sheet

View Park Historic District
Name of Property
Los Angeles County, CA
County and State
Name of multiple listing (if applicable)

Section number 7 Page 147

1093. 3730 Northland Dr

Non-Contributor

This property is a single-family residence built in 1936. It is a Non-Contributor to the View Park Historic District because it has been altered. Alterations include: decorative elements added, entry steps veneered with stone, non-original door, replacement windows, solar panels added.

1094, 3733 Northland Dr

Contributor

This is a two-story single-family residence constructed in 1951 in the Traditional Ranch style. It is clad with wood vertical board, wood clapboard and brick, and capped with a composition shingle, cross-gable and shed roof with a steep pitch. Roof features include exposed rafter tails, and dovecotes. The property is generally flat and level and includes an integral two-car garage. Alterations include: garage door replaced, security door added, security window bars, some replacement windows.

1095. 3739 Northland Dr

Contributor

This is a two-story single-family residence constructed in 1940 in the Minimal Traditional style. It is clad with smooth stucco, and capped with a composition shake, combination gable and hipped roof with a medium pitch. Roof features include wall dormers. The property is generally flat and level and includes a detached two-car garage. Alterations include: garage door replaced, incompatible roofing material, security door added, security window bars.

1096. 3740 Northland Dr

Contributor

This is a two-story single-family residence constructed in 1937 in the Minimal Traditional style. It is clad with smooth stucco and wood clapboard, and capped with a wood shake, cross-hipped roof with a medium pitch. The property is generally flat and level and includes an integral two-car garage. Alterations include: converted garage, landscape/hardscape altered, perimeter fence added, replacement windows, security window bars, windows infilled with glass block.

1097. 3744 Northland Dr

Non-Contributor

This property is a single-family residence built in 1936. It is a Non-Contributor to the View Park Historic District because it has been altered. Alterations include: completely altered from its original appearance.

1098, 3745 Northland Dr

Contributor

This is a two-story single-family residence constructed in 1949 in the Minimal Traditional style with French Revival elements. It is clad with smooth stucco and wood clapboard, and capped with a composition shingle, cross-gable roof with a steep pitch. Roof features include wall dormers. The property is generally flat and level and includes an integral two-car garage. Alterations include: awning added, garage door replaced, non-original doors.

1099. 3750 Northland Dr

Contributor

This is a two-story single-family residence constructed in 1936 in the Minimal Traditional style. It is clad with textured stucco, and capped with a composition shingle, cross-hipped roof with a medium pitch. Roof features include boxed eaves. The property is generally flat and level and includes an integral two-car garage. Alterations include: awning added, garage door replaced, stucco over original wall finish, fence added, iron rail added to balcony, possible rooftop and garage addition. The residence was designed by noted architect H. Roy Kelley.

1100. 3751 Northland Dr

Non-Contributor

This property is a single-family residence built in 1966. It is a Non-Contributor to the View Park Historic District because it has been altered. Alterations include: completely altered from its original appearance.

National Register of Historic Places Continuation Sheet

View Park Historic District
Name of Property
Los Angeles County, CA
County and State
Name of multiple listing (if applicable)

Section number ___7 Page _148

1101. 3756 Northland Dr

Non-Contributor

This property is a single-family residence built in 1935. It is a Non-Contributor to the View Park Historic District because it has been altered. Alterations include: decorative elements added, driveway gate added, landscape/hardscape altered, replacement windows, security door added, windows filled in, windows resized.

1102, 3759 Northland Dr

Non-Contributor

This property is a single-family residence built in 1938. It is a Non-Contributor to the View Park Historic District because it has been altered. Alterations include: garage door replaced, replacement windows, perimeter wall and gates added.

1103, 3760 Northland Dr

Contributor

This is a one-story single-family residence constructed in 1949 in the Contemporary Ranch style. It is clad with smooth stucco, and capped with a composition shingle, combination shed and flat roof with a medium and flat pitch. Roof features include wide, open eaves. The property is generally flat and level and includes an integral two-car garage. Alterations include: garage door replaced, non-original door, replacement windows, glazing removed from clerestory windows.

1104. 3765 Northland Dr

Non-Contributor

This property is a single-family residence built in 1949. It is a Non-Contributor to the View Park Historic District because it has been altered. Alterations include: completely altered from its original appearance.

1105. 3768 Northland Dr

Contributor

This is a one-story single-family residence constructed in 1954 in the Contemporary Ranch style. It is clad with wood vertical board, and capped with a rolled asphalt, cross-gable roof with a low pitch. Roof features include wide, open eaves. The property is generally flat and level and includes an integral two-car garage. Alterations include: replacement windows, security gate at entry porch.

1106. 3773 Northland Dr

Contributor

This is a two-story single-family residence constructed in 1949 in the American Colonial Revival style. It is clad with smooth stucco and flagstone, and capped with a composition shingle, cross-gable roof with a steep pitch. Roof features include dormers, and a wall dormer. The property is generally flat and level and includes an integral three-car garage. Alterations include: some replacement windows.

1107. 3774 Northland Dr

Contributor

This is a two-story single-family residence constructed in 1935 in the Tudor Revival style. It is clad with smooth stucco, half timbering and brick, and capped with a composition shingle, combination gable and hipped roof with a steep pitch. Roof features include a clipped gable. The property is generally flat and level and includes an integral two-car garage. Alterations include: entry modified, non-original door, some replacement windows, addition to roof.

1108. 3779 Northland Dr

Contributor

This is a one-story single-family residence constructed in 1941 in the Minimal Traditional style. It is clad with smooth stucco, and capped with a composition shingle, cross-hipped roof with a steep pitch. The property is generally flat and level and includes an integral two-car garage. Alterations include: garage door replaced.

1109. 3784 Northland Dr

Contributor

This is a two-story single-family residence constructed in 1934 in the Minimal Traditional style. It is clad with smooth stucco and wood vertical board, and capped with a composition shingle, cross-hipped roof with a medium pitch. The property is generally flat and level. Alterations include: driveway gate added.

1110. 3785 Northland Dr

Contributor

National Register of Historic Places Continuation Sheet

View Park Historic District
Name of Property
Los Angeles County, CA
County and State
Name of multiple listing (if applicable)

Saction	numbor	7	Dogo	1 10
Section	number	- 1	Page	149

This is a two-story single-family residence constructed in 1937 in the Minimal Traditional style. It is clad with textured stucco and wood channel drop siding, and capped with a composition shingle with clay tile coping, cross-hipped roof with a medium pitch. The property is generally flat and level and includes an integral two-car garage. Alterations include: non-original door, replacement windows, stucco over original wall finish. The residence was designed by architect W. F. Ruck.

1111. 3789 Northland Dr Contributor

This is a one-story single-family residence constructed in 1958 in the Minimal Ranch style. It is clad with smooth stucco, fieldstone and wood vertical board, and capped with a composition shingle, cross-hipped roof with a low pitch. Roof features include open eaves. The property is generally flat and level and includes an integral two-car garage. Alterations include: garage door replaced, some replacement windows.

1112. 3790 Northland Dr Contributor

This is a two-story single-family residence constructed in 1935 in the Minimal Traditional style. It is clad with smooth stucco and wood clapboard, and capped with a composition shingle, combination gable and hipped roof with a medium pitch. Roof features include exposed rafter tails. The property is on a corner and includes a detached three-car garage. Alterations include: no major alterations. The residence was constructed by builders George A. Bissel and L. B.Hamilton.

1113. 3795 Northland Dr Contributor

This is a two-story single-family residence constructed in 1949 in the Minimal Traditional style. It is clad with smooth stucco, wood vertical board and wood channel drop siding, and capped with a composition shingle, crossgable roof with a medium pitch. Roof features include bargeboards. The property is on a corner and includes a detached two-car garage. Alterations include: some replacement windows.

National Register of Historic Places Continuation Sheet

View Park Historic District
Name of Property
Los Angeles County, CA
County and State
Name of multiple listing (if applicable)

Section number ___7 Page _150

Northridge Drive

1114, 4205 Northridge Dr

Contributor

This is a one-story single-family residence constructed in 1958 in the Oriental Ranch style. It is clad with smooth stucco and fieldstone, and capped with a composition shingle, cross-hipped roof with a steep pitch. Roof features include flared eaves, wide, boxed eaves, and canted fascia boards. The property is generally flat and level and includes an integral two-car garage. Alterations include: garage door replaced, non-original door, replacement windows, security gate added to porch, security window bars.

1115. 4211 Northridge Dr

Contributor

This is a one-story single-family residence constructed in 1965 in the Contemporary Ranch style. It is clad with smooth stucco, pecky cedar vertical board and fieldstone, and capped with a composition shake, cross-hipped roof with a medium pitch. Roof features include wide, boxed eaves. The property is moderately sloped and includes an integral three-car garage. Alterations include: no major alterations.

1116. 4225 Northridge Dr

Contributor

This is a one-story single-family residence constructed in 1957 in the Contemporary Ranch style. It is clad with smooth stucco and flagstone, and capped with a composition shingle, cross-hipped roof with a medium pitch. Roof features include wide, open eaves, and flared eaves. The property is on a sloped corner and includes an integral three-car garage. Alterations include: non-original door, stone veneer over original wall finish.

National Register of Historic Places Continuation Sheet

View Park Historic District
Name of Property
Los Angeles County, CA
County and State
Name of multiple listing (if applicable)

Section number ___7 Page _151

Olympiad Drive

1117.03450 Olympiad Dr

Non-Contributor

This property is a single-family residence built in 1933. It is a Non-Contributor to the View Park Historic District because it has been altered. Alterations include: brick veneer over original wall finish, garage door replaced, replacement windows, courtyard wall added, security door added to entry porch.

1118. 3454 Olympiad Dr

Contributor

This is a one-story single-family residence constructed in 1930 in the Minimal Traditional style. It is clad with smooth stucco, and capped with a composition shingle, cross-hipped roof with a low pitch. Roof features include boxed eaves. The property is moderately sloped and includes a detached two-car garage. Alterations include: garage door replaced, security window bars.

1119. 3458 Olympiad Dr

Contributor

This is a two-story single-family residence constructed in 1949 in the Minimal Traditional style. It is clad with smooth stucco, wood clapboard and flagstone, and capped with a composition shingle, cross-hipped roof with a low pitch. Roof features include boxed eaves. The property is moderately sloped and includes a detached two-car garage. Alterations include: security door added, security window bars.

1120. 3464 Olympiad Dr

Contributor

This is a one-story single-family residence constructed in 1948 in the Minimal Traditional style. It is clad with wood channel drop siding, flagstone and smooth stucco, and capped with a composition shingle, combination gable and hipped roof with a medium pitch. Roof features include boxed eaves. The property is moderately sloped and includes a detached garage and porte cochere. Alterations include: no major alterations.

1121. 3468 Olympiad Dr

Contributor

This is a one-story single-family residence constructed in 1948 in the Minimal Traditional style. It is clad with wood vertical board, flagstone and smooth stucco, and capped with a composition shingle, cross-hipped roof with a steep pitch. Roof features include exposed rafter tails. The property is generally flat and level and includes a detached two-car garage. Alterations include: garage door replaced, security door added, security window bars.

1122. 3470 Olympiad Dr

Contributor

This is a two-story single-family residence constructed in 1937 in the Spanish Colonial Revival style. It is clad with textured stucco and brick, and capped with a clay tile, combination gable and hipped roof with a low pitch. Roof features include exposed rafter tails. The property is moderately sloped and includes a detached two-car garage and porte cochere. Alterations include: no major alterations.

1123. 3476 Olympiad Dr

Non-Contributor

This property is a single-family residence built in 1950. It is a Non-Contributor to the View Park Historic District because it has been altered. Alterations include: driveway gate added, perimeter fence added, replacement windows, stone veneer over original wall finish, windows resized, entry relocated.

1124. 3477 Olympiad Dr Contributor

This is a one-story single-family residence constructed in 1941 in the Minimal Traditional style. It is clad with smooth stucco, flagstone and fieldstone, and capped with a composition shingle, cross-hipped roof with a medium pitch. Roof features include boxed eaves. The property is on a corner and includes an integral two-car garage. Alterations include: security door added, security window bars, some replacement windows.

National Register of Historic Places Continuation Sheet

View Park Historic District
Name of Property
Los Angeles County, CA
County and State
Name of multiple listing (if applicable)

Section number 7 Page 152

This is a one-story single-family residence constructed in 1952 in the Minimal Traditional style. It is clad with textured stucco and brick, and capped with a composition shingle, cross-hipped roof with a low pitch. Roof features include boxed eaves. The property is generally flat and level and includes a detached two-car garage. Alterations include: driveway gate added, non-original door, perimeter fence added, security door added, security window bars, some replacement windows, stucco over original wall finish.

1126. 3517 Olympiad Dr Non-Contributor

This property is a single-family residence built in 1928. It is a Non-Contributor to the View Park Historic District because it has been altered. Alterations include: decorative elements added, driveway gate added, entry modified, landscape/hardscape altered, non-original door, replacement windows, windows resized, balustrades added.

1127. 3521 Olympiad Dr Contributor

This is a one-story single-family residence constructed in 1935 in the Spanish Colonial Revival style. It is clad with textured stucco, and capped with a clay tile, combination hipped and shed roof with a low pitch. Roof features include a tower, exposed rafter tails, and scalloped bargeboards. The property is moderately sloped and includes an integral two-car garage. Alterations include: entry steps tiled, garage door replaced, security door added.

1128. 3527 Olympiad Dr Contributor

This is a one-story single-family residence constructed in 1954 in the Minimal Traditional style. It is clad with textured stucco, brick and wood vertical board, and capped with a composition shingle, cross-hipped roof with a medium pitch. Roof features include exposed rafter tails. The property is moderately sloped and includes an integral two-car garage. Alterations include: no major alterations.

1129. 3528 Olympiad Dr Contributor

This is a one-story single-family residence constructed in 1932 in the Spanish Colonial Revival style. It is clad with textured stucco, and capped with a clay tile, combination gable and hipped roof with a low pitch. Roof features include exposed rafter tails, and a tower. The property is moderately sloped and includes an integral two-car garage. Alterations include: garage door replaced, some replacement windows, window filled in.

1130. 3535 Olympiad Dr Contributor

This is a two-story single-family residence constructed in 1928 in the Spanish Colonial Revival style. It is clad with textured stucco, and capped with a clay tile, combination gable and hipped roof with a low pitch. Roof features include exposed rafter tails. The property is moderately sloped and includes an integral two-car garage. Alterations include: garage door replaced, landscape/hardscape altered.

1131. 3536 Olympiad Dr Contributor

This is a two-story single-family residence constructed in 1931 in the Spanish Colonial Revival style. It is clad with textured stucco, and capped with a clay tile, cross-gable roof with a low pitch. Roof features include exposed rafter tails. The property is moderately sloped and includes an integral two-car garage. Alterations include: garage door replaced, security door added, some replacement windows.

1132. 3541 Olympiad Dr Contributor

This is a two-story single-family residence constructed in 1928 in the Spanish Colonial Revival style. It is clad with textured stucco, and capped with a clay tile, side-gable roof with a medium pitch. Roof features include exposed rafter tails. The property is moderately sloped and includes a detached two-car garage. Alterations include: no major alterations.

1133 3546 Olympiad Dr Contributor

This is a one-story single-family residence constructed in 1934 in the Minimal Traditional style. It is clad with smooth stucco and wood vertical board, and capped with a composition shingle, combination gable and hipped

National Register of Historic Places Continuation Sheet

View Park Historic District
Name of Property
Los Angeles County, CA
County and State
Name of multiple listing (if applicable)

Section number ___7 Page _153

roof with a low pitch. Roof features include boxed eaves. The property is moderately sloped and includes an integral two-car garage. Alterations include: garage door replaced, replacement windows.

1134. 3547 Olympiad Dr Contributor

This is a two-story single-family residence constructed in 1930 in the Spanish Colonial Revival style. It is clad with textured stucco, and capped with a clay tile, cross-gable roof with a low pitch. The property is moderately sloped and includes an integral two-car garage. Alterations include: garage door replaced, some replacement windows.

1135. 3553 Olympiad Dr Contributor

This is a one-and-a-half-story single-family residence constructed in 1932 in the Spanish Colonial Revival style. It is clad with smooth stucco, and capped with a composition shingle, combination gable and hipped roof with a low pitch. Roof features include exposed rafter tails. The property is generally flat and level and includes an integral two-car garage. Alterations include: incompatible roofing material, security door added, security window bars, eave and bargeboard removed from front gable.

1136. 3554 Olympiad Dr Contributor

This is a one-story single-family residence constructed in 1936 in the Traditional Ranch style. It is clad with smooth stucco and wood channel drop siding, and capped with a composition shingle, side-gable roof with a low pitch. The property is generally flat and level and includes an integral two-car garage. Alterations include: no major alterations.

1137. 3557 Olympiad Dr Contributor

This is a two-story single-family residence constructed in 1940 in the American Colonial Revival style. It is clad with smooth stucco, and capped with a composition shingle, combination gable and hipped roof with a low pitch. The property is moderately sloped and includes an integral two-car garage. Alterations include: garage door replaced, security door added, security window bars, some replacement windows.

1138. 3560 Olympiad Dr Non-Contributor

This property is a single-family residence built in 1990. It is a Non-Contributor to the View Park Historic District because it has been altered. Alterations include: garage door replaced, landscape/hardscape altered, non-original door, replacement windows, stucco over original wall finish, balconies added.

1139. 3563 Olympiad Dr Contributor

This is a two-story single-family residence constructed in 1951 in the Minimal Ranch style. It is clad with board and batten, wood clapboard and smooth stucco, and capped with a composition shingle, cross-gable roof with a medium pitch. Roof features include exposed purlins and rafter tails. The property is moderately sloped and includes an integral two-car garage. Alterations include: no major alterations.

1140. 3564 Olympiad Dr Contributor

This is a two-story single-family residence constructed in 1936 in the Minimal Traditional style. It is clad with smooth stucco and wood clapboard, and capped with a composition shingle, gable-on-hip roof with a medium pitch. Roof features include exposed rafter tails. The property is generally flat and level and includes an integral two-car garage. Alterations include: driveway gate added, perimeter fence added.

1141. 3571 Olympiad Dr Contributor

This is a two-story single-family residence constructed in 1929 in the Spanish Colonial Revival style. It is clad with smooth stucco, and capped with a clay tile, combination gable and hipped roof with a low pitch. The property is moderately sloped and includes an integral two-car garage. Alterations include: perimeter fence added, security door added, security window bars, canopy added to entry porch, window boarded.

National Register of Historic Places Continuation Sheet

View Park Historic District
Name of Property
Los Angeles County, CA
County and State
Name of multiple listing (if applicable)

Section number ___7 Page _154

1142. 3600 Olympiad Dr Contributor

This is a split level single-family residence constructed in 1928 in the Spanish Colonial Revival style. It is clad with textured stucco, and capped with a clay tile, combination roof with a medium pitch. Roof features include exposed rafter tails. The property is generally flat and level and includes an integral two-car garage. Alterations include: addition to side elevation, garage door replaced, security door added, security window bars, some replacement windows, windows resized.

1143. 3601 Olympiad Dr Contributor

This is a one-story single-family residence constructed in 1939 in the American Colonial Revival Ranch style. It is clad with brick and wood clapboard, and capped with a composition shingle, cross-gable roof with a steep pitch. Roof features include dormers. The property is moderately sloped and includes a detached two-car garage. Alterations include: security door added, some replacement windows.

1144. 3608 Olympiad Dr Contributor

This is a two-story single-family residence constructed in 1937 in the Minimal Traditional style. It is clad with textured stucco, wood channel drop siding and brick, and capped with a composition shingle, cross-hipped roof with a low pitch. Roof features include boxed eaves. The property is generally flat and level and includes an integral two-car garage. Alterations include: driveway expanded, garage door replaced, replacement windows, security door added.

1145. 3609 Olympiad Dr Contributor

This is a two-story single-family residence constructed in 1932 in the Spanish Colonial Revival style. It is clad with textured stucco, and capped with a clay tile, combination gable and shed roof with a medium pitch. Roof features include exposed rafter tails. The property is moderately sloped and includes a detached two-car garage. Alterations include: awning added, security door added, security window bars.

1146. 3615 Olympiad Dr Contributor

This is a two-story single-family residence constructed in 1937 in the Minimal Traditional style. It is clad with textured stucco, wood channel drop siding and brick, and capped with a composition shingle, cross-hipped roof with a low pitch. Roof features include boxed eaves. The property is moderately sloped and includes an integral two-car garage. Alterations include: landscape/hardscape altered, replacement windows, security door added, security window bars, garage door altered.

1147. 3616 Olympiad Dr Contributor

This is a one-and-a-half-story single-family residence constructed in 1935 in the Spanish Colonial Revival style. It is clad with textured stucco, and capped with a clay tile, cross-hipped roof with a low pitch. Roof features include exposed rafter tails. The property is generally flat and level and includes an integral two-car garage. Alterations include: garage door replaced, security door added, some replacement windows.

1148. 3621 Olympiad Dr Contributor

This is a one-story single-family residence constructed in 1929 in the Spanish Colonial Revival style. It is clad with textured stucco, and capped with a clay tile, combination roof with a medium and flat pitch. Roof features include exposed rafter tails. The property is moderately sloped and includes an integral two-car garage. Alterations include: garage door replaced, security window bars, some replacement windows, gate added to entry courtyard.

1149. 3622 Olympiad Dr Contributor

This is a one-story single-family residence constructed in 1940 in the Minimal Traditional style. It is clad with wood vertical board, smooth stucco and brick, and capped with a composition shingle, cross-hipped roof with a steep pitch. The property is generally flat and level and includes a detached two-car garage and porte cochere. Alterations include: security door added, security gate added to porch, security window bars.

OMB No. 1024-0018

United States Department of the InteriorNational Park Service

National Register of Historic Places Continuation Sheet

View Park Historic District
Name of Property
Los Angeles County, CA
County and State
Name of multiple listing (if applicable)

Section number ___7 Page _155

1150.3627 Olympiad Dr

Non-Contributor

This property is a single-family residence built in 1940. It is a Non-Contributor to the View Park Historic District because it has been altered. Alterations include: completely altered from its original appearance.

1151. 3628 Olympiad Dr

Non-Contributor

This property is a single-family residence built in 1950 in the Minimal Ranch style. It is a Non-Contributor to the View Park Historic District because it has been altered. Alterations include: driveway gate added, non-original door, replacement windows, stucco over original wall finish, solar panels added.

1152. 3632 Olympiad Dr Contributor

This is a one-story single-family residence constructed in 1950 in the Minimal Ranch style. It is clad with smooth stucco, and capped with a composition shingle, cross-hipped roof with a medium pitch. Roof features include boxed eaves. The property is generally flat and level and includes a detached two-car garage and porte cochere. Alterations include: driveway gate added, garage door replaced, non-original door, replacement windows.

1153. 3635 Olympiad Dr

Non-Contributor

This property is a single-family residence built in 1931 in the Spanish Colonial Revival style. It is a Non-Contributor to the View Park Historic District because it has been altered. Alterations include: decorative elements added, driveway gate added, incompatible roofing material, landscape/hardscape altered, some replacement windows, bargeboards removed.

1154. 3638 Olympiad Dr

Contributor

This is a one-story single-family residence constructed in 1939 in the Minimal Traditional style. It is clad with textured stucco and brick, and capped with a composition shingle, cross-hipped roof with a low pitch. The property is generally flat and level and includes a detached two-car garage and porte cochere. Alterations include: driveway gate added, garage door replaced, non-original door, replacement windows.

1155. 3643 Olympiad Dr

Contributor

This is a one-story single-family residence constructed in 1928 in the Spanish Colonial Revival style. It is clad with smooth stucco, and capped with a clay tile, combination gable and shed roof with a medium pitch. Roof features include exposed rafter tails. The property is moderately sloped and includes an integral two-car garage and carport. Alterations include: awning added, garage door replaced, security door added, security window bars, some replacement windows, carport added.

1156. 3644 Olympiad Dr

Contributor

This is a two-story single-family residence constructed in 1937 in the Spanish Colonial Revival style. It is clad with textured stucco, and capped with a clay tile, combination gable and hipped roof with a medium pitch. Roof features include exposed rafter tails. The property is generally flat and level and includes a detached two-car garage. Alterations include: addition over garage, driveway gate added, security window bars.

1157. 3648 Olympiad Dr

Contributor

This is a one-and-a-half-story single-family residence constructed in 1947 in the Cape Cod Ranch style. It is clad with wood shingle, and capped with a composition shingle, side-gable roof with a steep pitch. Roof features include dormers. The property is generally flat and level and includes a detached two-car garage. Alterations include: shutters removed.

1158. 3651 Olympiad Dr

Non-Contributor

This property is a single-family residence built in 1939 in the Minimal Traditional style. It is a Non-Contributor to the View Park Historic District because it has been altered. Alterations include: driveway gate added, non-original

National Register of Historic Places Continuation Sheet

View Park Historic District
Name of Property
Los Angeles County, CA
County and State
Name of multiple listing (if applicable)

Section number ___7 Page _156

door, replacement windows, stucco over original wall finish.

1159. 3652 Olympiad Dr Contributor

This is a two-story single-family residence constructed in 1950 in the Minimal Ranch style. It is clad with textured stucco, and capped with a composition shingle, combination gable and hipped roof with a low pitch. Roof features include wide, boxed eaves. The property is generally flat and level and includes a porte cochere. Alterations include: security door added.

1160. 3658 Olympiad Dr Contributor

This is a two-story single-family residence constructed in 1929 in the Spanish Colonial Revival style. It is clad with textured stucco, and capped with a clay tile, combination roof with a medium pitch. Roof features include exposed rafter tails. The property is generally flat and level and includes an integral two-car garage. Alterations include: garage door replaced, some replacement windows.

1161. 3659 Olympiad Dr Non-Contributor

This property is a single-family residence built in 1950. It is a Non-Contributor to the View Park Historic District because it has been altered. Alterations include: addition to upper story, entry modified, garage door replaced, non-original door, security window bars, some replacement windows, stucco over original wall finish, driveway and entry clad.

1162. 3662 Olympiad Dr Non-Contributor

This property is a single-family residence built in 1938 in the Spanish Colonial Revival style. It is a Non-Contributor to the View Park Historic District because it has been altered. Alterations include: some replacement windows, windows resized, possible second story addition.

1163. 3667 Olympiad Dr Contributor

This is a two-story single-family residence constructed in 1949 in the Minimal Traditional style. It is clad with textured stucco and wood clapboard, and capped with a composition shingle, side-gable roof with a medium pitch. Roof features include open eaves. The property is generally flat and level and includes a detached two-car garage. Alterations include: garage door replaced, non-original door, replacement windows, stucco over original wall finish.

1164. 3668 Olympiad Dr Contributor

This is a two-story single-family residence constructed in 1937 in the Spanish Colonial Revival style. It is clad with textured stucco, and capped with a clay tile, cross-gable roof with a medium pitch. Roof features include exposed purlins and rafter tails, and scalloped bargeboards. The property is moderately sloped and includes a detached two-car garage. Alterations include: garage door replaced, non-original door.

1165. 3673 Olympiad Dr Contributor

This is a two-story single-family residence constructed in 1949 in the Minimal Traditional style. It is clad with textured stucco and wood channel drop siding, and capped with a composition shingle, cross-gable roof with a medium pitch. The property is generally flat and level and includes an integral two-car garage. Alterations include: non-original door, some replacement windows.

1166. 3681 Olympiad Dr Non-Contributor

This property is a single-family residence built in 1949. It is a Non-Contributor to the View Park Historic District because it has been altered. Alterations include: landscape/hardscape altered, replacement windows, security door added, security window bars, stone veneer over original wall finish.

1167. 3685 Olympiad Dr Contributor

This is a one-story single-family residence constructed in 1947 in the Minimal Traditional style. It is clad with smooth stucco and wood clapboard, and capped with a composition shingle, combination gable and hipped roof

National Register of Historic Places Continuation Sheet

View Park Historic District
Name of Property
Los Angeles County, CA
County and State
Name of multiple listing (if applicable)

Section number ___7 Page _157

with a medium pitch. Roof features include open eaves. The property is generally flat and level and includes a detached two-car garage. Alterations include: shutters removed.

1168. 3700 Olympiad Dr Contributor

This is a one-story single-family residence constructed in 1936 in the Minimal Traditional style. It is clad with textured stucco and wood clapboard, and capped with a composition shingle, cross-hipped roof with a low pitch. Roof features include exposed rafter tails. The property is on a sloped corner and includes an integral two-car garage. Alterations include: garage door replaced, non-original door, replacement windows, entry veneered with brick.

1169. 3711 Olympiad Dr Contributor

This is a one-story single-family residence constructed in 1928 in the Spanish Colonial Revival style. It is clad with textured stucco, and capped with a clay tile, combination gable and hipped roof with a medium pitch. Roof features include exposed rafter tails. The property is moderately sloped and includes a detached two-car garage. Alterations include: awning added, replacement windows, security door added.

1170. 3712 Olympiad Dr Contributor

This is a one-story single-family residence constructed in 1931 in the Spanish Colonial Revival style. It is clad with textured stucco, and capped with a clay tile, cross-hipped roof with a low pitch. Roof features include exposed rafter tails. The property is moderately sloped and includes an integral two-car garage. Alterations include: security window bars, stucco over original wall finish.

1171. 3718 Olympiad Dr Contributor

This is a one-story single-family residence constructed in 1933 in the Minimal Traditional style. It is clad with smooth stucco, wood channel drop siding and brick, and capped with a composition shingle, cross-gable roof with a medium pitch. Roof features include exposed rafter tails. The property is moderately sloped and includes a detached two-car garage. Alterations include: driveway gate added.

1172. 3719 Olympiad Dr Contributor

This is a one-story single-family residence constructed in 1932 in the Monterey Revival style. It is clad with brick, wood vertical board and wood clapboard, and capped with a clay tile, combination gable and shed roof with a low pitch. Roof features include exposed rafter tails. The property is moderately sloped and includes an integral two-car garage. Alterations include: replacement windows, security window bars, screen doors added to french doors on balcony.

1173. 3724 Olympiad Dr Contributor

This is a one-story single-family residence constructed in 1933 in the Spanish Colonial Revival style. It is clad with smooth stucco, and capped with a clay tile, cross-gable roof with a low pitch. Roof features include exposed rafter tails. The property is moderately sloped and includes an integral two-car garage. Alterations include: some replacement windows.

1174. 3729 Olympiad Dr Non-Contributor

This property is a single-family residence built in 1937. It is a Non-Contributor to the View Park Historic District because it has been altered. Alterations include: garage door replaced, landscape/hardscape altered, replacement windows, security door added, security window bars, wood shingle and brick cladding added.

1175. 3730 Olympiad Dr Non-Contributor

This property is a single-family residence built in 1935. It is a Non-Contributor to the View Park Historic District because it has been altered. Alterations include: completely altered from its original appearance.

National Register of Historic Places Continuation Sheet

View Park Historic District
Name of Property
Los Angeles County, CA
County and State
Name of multiple listing (if applicable)

Section number ___7 Page _158

1176. 3733 Olympiad Dr Contributor

This is a two-story single-family residence constructed in 1929 in the Spanish Colonial Revival style. It is clad with textured stucco, and capped with a clay tile, combination gable and flat roof with a medium and flat pitch. Roof features include exposed rafter tails. The property is moderately sloped and includes an integral one-car garage. Alterations include: decorative elements added, garage door replaced.

1177. 3736 Olympiad Dr Contributor

This is a two-story single-family residence constructed in 1931 in the Spanish Colonial Revival style. It is clad with smooth stucco, and capped with a clay tile, cross-hipped roof with a low pitch. Roof features include exposed rafter tails. The property is generally flat and level and includes a detached two-car garage. Alterations include: no major alterations.

1178. 3741 Olympiad Dr Contributor

This is a two-story single-family residence constructed in 1937 in the American Colonial Revival style. It is clad with brick, vinyl siding and smooth stucco, and capped with a composition shingle, combination roof with a medium pitch. The property is moderately sloped and includes an integral two-car garage. Alterations include: garage door replaced, some replacement windows, vinyl siding and brick veneer added.

1179. 3742 Olympiad Dr Non-Contributor

This property is a single-family residence built in 1933. It is a Non-Contributor to the View Park Historic District because it has been altered. Alterations include: decorative elements added, driveway gate added, replacement windows, stucco over original wall finish, entry possibly relocated, balcony railings modified.

1180. 3745 Olympiad Dr Contributor

This is a two-story single-family residence constructed in 1929 in the Spanish Colonial Revival style. It is clad with textured stucco, and capped with a clay tile, combination roof with a medium pitch. Roof features include exposed rafter tails. The property is moderately sloped and includes an integral two-car garage. Alterations include: garage door replaced.

1181. 3750 Olympiad Dr Contributor

This is a two-story single-family residence constructed in 1950 in the American Colonial Revival style. It is clad with wood channel drop siding, brick and textured stucco, and capped with a composition shingle, side-gable roof with a medium pitch. Roof features include boxed eaves. The property is generally flat and level and includes an integral two-car garage. Alterations include: garage door replaced, some replacement windows.

1182. 3753 Olympiad Dr Contributor

This is a two-story single-family residence constructed in 1966 in the Contemporary Ranch style. It is clad with lava rock, pecky cedar and textured stucco, and capped with a wood shake, clay tile, and composition shingle, sidegable roof with a medium pitch. Roof features include wide eaves, a pierced roof, and exposed purlins. Alterations include: no major alterations.

1183. 3758 Olympiad Dr Contributor

This is a one-story single-family residence constructed in 1941 in the Minimal Traditional style. It is clad with textured stucco and flagstone, and capped with a composition shingle, cross-hipped roof with a medium pitch. The property is generally flat and level and includes an integral two-car garage. Alterations include: garage door replaced, security door added, some replacement windows.

1184. 3759 Olympiad Dr Contributor

This is a two-story single-family residence constructed in 1959 in the Contemporary Ranch style. It is clad with smooth stucco, and capped with a rock surface, cross-hipped roof with a low pitch. Roof features include wide eaves. The property is generally flat and level and includes an integral two-car garage. Alterations include: garage

National Register of Historic Places Continuation Sheet

View Park Historic District
Name of Property
Los Angeles County, CA
County and State
Name of multiple listing (if applicable)

Section number ___7 Page _159

door replaced, non-original door and sidelights.

1185. 3764 Olympiad Dr

Non-Contributor

This property is a single-family residence built in 1929. It is a Non-Contributor to the View Park Historic District because it has been altered. Alterations include: completely altered from its original appearance.

1186. 3767 Olympiad Dr

Non-Contributor

This property is a single-family residence built in 1939. It is a Non-Contributor to the View Park Historic District because it has been altered. Alterations include: decorative elements added, garage door replaced, landscape/hardscape altered, non-original doors, replacement windows, columns added.

1187. 3768 Olympiad Dr

Non-Contributor

This property is a single-family residence built in 1936. It is a Non-Contributor to the View Park Historic District because it has been altered. Alterations include: decorative elements added, some replacement windows, stucco over original wall finish, second story window possibly infilled, entryway clad with tile.

1188. 3775 Olympiad Dr

Contributor

This is a two-story single-family residence constructed in 1931 in the American Colonial Revival style. It is clad with brick and wood clapboard, and capped with a slate, combination side-gable and flat roof with a medium and flat pitch. The property is moderately sloped and includes a detached three-car garage and porte cochere. Alterations include: driveway gate added.

1189. 3800 Olympiad Dr Contributor

This is a two-story single-family residence constructed in 1929 in the Spanish Colonial Revival style. It is clad with smooth stucco, and capped with a clay tile, cross-gable roof with a low pitch. Roof features include exposed rafter tails. The property is on a sloped corner and includes a detached two-car garage. Alterations include: balcony rail modified.

1190. 3803 Olympiad Dr Contributor

This is a one-story single-family residence constructed in 1938 in the Minimal Traditional style. It is clad with brick and wood clapboard, and capped with a wood shake, cross-hipped roof with a medium pitch. The property is generally flat and level and includes an integral two-car garage. Alterations include: awning added, security door added, security window bars, some replacement windows, windows resized.

1191. 3809 Olympiad Dr Contributor

This is a one-story single-family residence constructed in 1937 in the Minimal Traditional style. It is clad with wood vertical board, and capped with a composition shingle, cross-hipped roof with a low pitch. The property is generally flat and level and includes an integral two-car garage. Alterations include: no major alterations.

1192. 3810 Olympiad Dr Contributor

This is a two-story single-family residence constructed in 1949 in the Cape Cod Ranch style. It is clad with wood shingleand smooth stucco, and capped with a composition shingle, side-gable roof with a steep pitch. Roof features include flared eaves, and dormers. The property is generally flat and level and includes an integral two-car garage. Alterations include: no major alterations.

1193. 3814 Olympiad Dr Contributor

This is a one-and-a-half story single-family residence constructed in 1941 in the American Colonial Revival Ranch style. It is clad with wood shingle, smooth stucco and wood clapboard, and capped with a composition shingle, side-gable roof with a steep pitch. Roof features include dormers. The property is generally flat and level and includes an integral two-car garage. Alterations include: garage door replaced.

National Register of Historic Places Continuation Sheet

View Park Historic District
Name of Property
Los Angeles County, CA
County and State
Name of multiple listing (if applicable)

Section number ___7 Page _160

1194. 3815 Olympiad Dr

Contributor This is a one-story single-family residence constructed in 1948 in the Minimal Ranch style. It is clad with board and batten, fieldstone and textured stucco, and capped with a composition shingle, cross-hipped roof with a medium

pitch. Roof features include open eaves. The property is generally flat and level and includes an integral two-car garage. Alterations include: non-original door, some replacement windows, texture coating applied to garage.

1195. 3820 Olympiad Dr

Non-Contributor

This property is a single-family residence built in 1941. It is a Non-Contributor to the View Park Historic District because it has been altered. Alterations include: completely altered from its original appearance.

1196. 3821 Olympiad Dr

Contributor

This is a one-story single-family residence constructed in 1940 in the Minimal Traditional style. It is clad with smooth stucco, board and batten and brick, and capped with a composition shingle, gable-on-hip roof with a medium pitch. Roof features include exposed rafter tails. The property is generally flat and level and includes an integral two-car garage. Alterations include: garage door replaced, some replacement windows, screen door added.

1197. 3826 Olympiad Dr Contributor

This is a two-story single-family residence constructed in 1941 in the Minimal Traditional style. It is clad with smooth stucco and wood channel drop siding, and capped with a composition shingle, hipped roof with a low pitch. Roof features include boxed eaves. The property is moderately sloped and includes a detached two-car garage. Alterations include: driveway gate added. The residence was constructed by Chas T. Pike.

1198. 3827 Olympiad Dr Contributor

This is a two-story single-family residence constructed in 1940 in the Minimal Traditional style. It is clad with smooth stucco and wood clapboard, and capped with a composition shingle, side-gable roof with a medium pitch. Roof features include wall dormers. The property is generally flat and level and includes an integral two-car garage. Alterations include: landscape/hardscape altered, skylight added, columns added to entry, second story cladding modified.

1199. 3833 Olympiad Dr Contributor

This is a one-story single-family residence constructed in 1950 in the Traditional Ranch style. It is clad with wood shingle and wood clapboard, and capped with a composition shingle, cross-gable roof with a medium pitch. The property is generally flat and level and includes an integral two-car garage. Alterations include: no major alterations.

1200. 3836 Olympiad Dr Contributor

This is a two-story single-family residence constructed in 1929 in the Spanish Colonial Revival style. It is clad with smooth stucco, and capped with a clay tile, combination roof with a medium pitch. The property is generally flat and level and includes a detached garage. Alterations include: driveway gate added, perimeter fence added, some replacement windows.

1201. 3839 Olympiad Dr Non-Contributor

This property is a single-family residence built in 1940. It is a Non-Contributor to the View Park Historic District because it has been altered. Alterations include: completely altered from its original appearance.

1202. 3844 Olympiad Dr Contributor

This is a split level single-family residence constructed in 1928 in the Spanish Colonial Revival style. It is clad with smooth stucco, and capped with a clay tile, cross-gable roof with a low pitch. Roof features include exposed rafter

National Register of Historic Places Continuation Sheet

View Park Historic District
Name of Property
Los Angeles County, CA
County and State
Name of multiple listing (if applicable)

Section number ___7 Page _161_

tails. The property is moderately sloped and includes an integral two-car garage. Alterations include: garage door replaced, entry clad with brick.

1203. 3845 Olympiad Dr Contributor

This is a two-story single-family residence constructed in 1940 in the Minimal Traditional style. It is clad with smooth stucco and brick, and capped with a composition shingle, cross-hipped roof with a low pitch. Roof features include boxed eaves. The property is generally flat and level and includes an integral two-car garage. Alterations include: security door added, some replacement windows.

1204. 3851 Olympiad Dr Contributor

This is a two-story single-family residence constructed in 1940 in the Spanish Colonial Revival style. It is clad with textured stucco and board and batten, and capped with a clay tile, combination gable and shed roof with a medium pitch. Roof features include exposed rafter tails. The property is generally flat and level and includes an integral two-car garage. Alterations include: garage door replaced, skylights added, some replacement windows.

1205. 3852 Olympiad Dr Contributor

This is a two-story single-family residence constructed in 1941 in the International style. It is clad with smooth stucco, and capped with a rolled asphalt, flat roof with a flat pitch. Roof features include wide eaves. The property is moderately sloped and includes an integral two-car garage. Alterations include: garage door replaced, non-original door. The residence was designed by acclaimed modernist architect Raphael Soriano.

1206. 3857 Olympiad Dr Contributor

This is a one-story single-family residence constructed in 1940 in the Minimal Ranch style. It is clad with textured stucco and flagstone, and capped with a composition shingle, cross-hipped roof with a medium pitch. Roof features include boxed eaves. The property is generally flat and level and includes an integral two-car garage. Alterations include: garage door replaced, non-original door, replacement windows.

1207. 3858 Olympiad Dr Contributor

This is a two-story single-family residence constructed in 1941 in the Minimal Traditional style. It is clad with smooth stucco, and capped with a composition shingle, hipped roof with a low pitch. Roof features include boxed eaves. The property is on a corner and includes an integral two-car garage. Alterations include: security door added, security window bars, some replacement windows, stucco over original wall finish.

1208. 3863 Olympiad Dr Contributor

This is a one-story single-family residence constructed in 1940 in the Minimal Traditional style. It is clad with smooth stucco and wood channel drop siding, and capped with a composition shingle, cross-hipped roof with a medium pitch. Roof features include a wall dormer. The property is generally flat and level and includes an integral two-car garage. Alterations include: garage door replaced, replacement windows.

1209. 3869 Olympiad Dr Non-Contributor

This property is a single-family residence built in 1940. It is a Non-Contributor to the View Park Historic District because it has been altered. Alterations include: garage door replaced, non-original door, replacement windows, stucco over original wall finish, entry porch possibly modified.

1210. 3875 Olympiad Dr Non-Contributor

This property is a single-family residence built in 1949. It is a Non-Contributor to the View Park Historic District because it has been altered. Alterations include: garage door replaced, incompatible roofing material, replacement windows, stucco over original wall finish, windows possibly resized, solar panels added to roof, shingles added to roof vents.

National Register of Historic Places Continuation Sheet

View Park Historic District
Name of Property
Los Angeles County, CA
County and State
Name of multiple listing (if applicable)

Section number ___7 Page _162

1211. 3876 Olympiad Dr Contributor

This is a one-story single-family residence constructed in 1947 in the Spanish Colonial Revival style. It is clad with brick, and capped with a clay tile, side-gable roof with a low pitch. Roof features include exposed rafter tails. The property is on a sloped corner and includes a detached two-car garage. Alterations include: garage door replaced, perimeter fence added, some replacement windows, gate added to breezeway.

1212. 3882 Olympiad Dr Contributor

This is a one-story single-family residence constructed in 1939 in the Minimal Traditional style. It is clad with smooth stucco and wood vertical board, and capped with a composition shingle, cross-hipped roof with a low pitch. Roof features include boxed eaves. The property is generally flat and level and includes a detached two-car garage. Alterations include: garage door replaced, security gate added to porch.

1213. 3885 Olympiad Dr Contributor

This is a one-story single-family residence constructed in 1951 in the Minimal Traditional style. It is clad with textured stucco and flagstone, and capped with a composition shingle, cross-hipped roof with a steep pitch. The property is generally flat and level and includes an integral two-car garage. Alterations include: garage door replaced, non-original door, replacement windows, stucco over original wall finish.

1214. 3886 Olympiad Dr Non-Contributor

This property is a single-family residence built in 1952 in the American Colonial Revival Ranch style. It is a Non-Contributor to the View Park Historic District because it has been altered. Alterations include: garage door replaced, incompatible roofing material, non-original door, porch rail added, replacement windows, stucco over original wall finish, entryway tiled.

1215. 3889 Olympiad Dr Non-Contributor

This property is a single-family residence built in 2003. It is a Non-Contributor to the View Park Historic District because it was constructed outside the period of significance.

1216. 3900 Olympiad Dr Contributor

This is a two-story single-family residence constructed in 1942 in the American Colonial Revival style. It is clad with wood clapboard, flagstone and smooth stucco, and capped with a composition shingle, side-gable roof with a medium pitch. Roof features include wall dormers. The property is on a sloped corner and includes an integral two-car garage. Alterations include: garage door replaced.

1217. 3910 Olympiad Dr Contributor

This is a one-and-a-half-story single-family residence constructed in 1938 in the Minimal Traditional style. It is clad with smooth stucco and vinyl siding, and capped with a composition tile, cross-gable roof with a medium pitch. Roof features include dormers, and exposed rafter tails. The property is generally flat and level and includes an integral two-car garage. Alterations include: garage door replaced, incompatible roofing material, some replacement windows, vinyl siding added.

1218. 3911 Olympiad Dr Contributor

This is a two-story single-family residence constructed in 1937 in the Monterey Revival style. It is clad with smooth stucco, wood channel drop siding and brick, and capped with a composition shake, hipped roof with a medium pitch. Roof features include boxed eaves. The property is generally flat and level and includes an integral two-car garage. Alterations include: no major alterations.

1219. 3916 Olympiad Dr Contributor

This is a two-story single-family residence constructed in 1940 in the French Revival style. It is clad with smooth

National Register of Historic Places Continuation Sheet

View Park Historic District
Name of Property
Los Angeles County, CA
County and State
Name of multiple listing (if applicable)

Section number ___7 Page _163

stucco, wood vertical board and flagstone, and capped with a composition shake, cross-hipped roof with a steep pitch. Roof features include a dormer. The property is generally flat and level and includes an integral two-car garage. Alterations include: no major alterations.

1220. 3917 Olympiad Dr Contributor

This is a two-story single-family residence constructed in 1941 in the Monterey Revival style. It is clad with smooth stucco, wood clapboard and flagstone, and capped with a composition shingle, cross-hipped roof with a medium pitch. Roof features include a wall dormer, and boxed eaves. The property is generally flat and level and includes an integral three-car garage. Alterations include: driveway gate added, landscape/hardscape altered.

1221. 3931 Olympiad Dr Non-Contributor

This property is a single-family residence built in 1940. It is a Non-Contributor to the View Park Historic District because it has been altered. Alterations include: garage door replaced, landscape/hardscape altered, replacement windows, stone veneer over original wall finish, walkway veneered with brick, driveway veneered with flagstone, walkway gate added.

1222. 3932 Olympiad Dr Contributor

This is a two-story single-family residence constructed in 1940 in the Spanish Colonial Revival style. It is clad with smooth stucco and flagstone, and capped with a clay tile, combination gable and hipped roof with a low pitch. The property is on a sloped corner and includes a detached two-car garage. Alterations include: driveway gate added, garage door replaced, security door added.

1223. 3939 Olympiad Dr Contributor

This is a two-story single-family residence constructed in 1938 in the American Colonial Revival style. It is clad with smooth stucco and brick, and capped with a composition shingle, combination gable and hipped roof with a low pitch. Roof features include boxed eaves. The property is moderately sloped and includes an integral two-car garage. Alterations include: no major alterations.

1224. 3940 Olympiad Dr Contributor

This is a one-story single-family residence constructed in 1940 in the Minimal Traditional style. It is clad with wood clapboard, wood vertical board and smooth stucco, and capped with a composition shingle, cross-gable roof with a medium pitch. Roof features include a dormer. The property is moderately sloped and includes an integral two-car garage. Alterations include: security window bars.

1225. 3946 Olympiad Dr Contributor

This is a two-story single-family residence constructed in 1941 in the Spanish Colonial Revival style with Minimal Traditional elements. It is clad with smooth stucco, and capped with a clay tile, hipped roof with a low pitch. Roof features include exposed rafter tails. The property is generally flat and level and includes a detached two-car garage. Alterations include: driveway gate added.

1226. 3952 Olympiad Dr Contributor

This is a two-story single-family residence constructed in 1947 in the Minimal Traditional style with French Revival elements. It is clad with smooth stucco, and capped with a slate, cross-hipped roof with a steep pitch. The property is on a corner and includes a detached two-car garage. Alterations include: no major alterations.

1227. 3955 Olympiad Dr Contributor

This is a two-story single-family residence constructed in 1941 in the American Colonial Revival style. It is clad with smooth stucco, and capped with a composition shingle, cross-hipped roof with a medium pitch. Roof features include boxed eaves. The property is moderately sloped and includes an integral two-car garage. Alterations include: driveway gate added, garage door replaced.

Contributor

United States Department of the InteriorNational Park Service

National Register of Historic Places Continuation Sheet

View Park Historic District
Name of Property
Los Angeles County, CA
County and State
Name of multiple listing (if applicable)

Section number ___7 Page _164_

1228. 4002 Olympiad Dr

This is a one-story single-family residence constructed in 1948 in the American Colonial Revival Ranch style. It is clad with wood clapboard and smooth stucco, and capped with a composition shingle, cross-gable roof with a steep pitch. The property is on a corner and includes an integral two-car garage. Alterations include: some replacement windows.

1229. 4003 Olympiad Dr Contributor

This is a two-story single-family residence constructed in 1941 in the Dutch Colonial Revival style. It is clad with brick and wood clapboard, and capped with a composition shingle, cross-gable and gambrel roof with a steep pitch. Roof features include dormers. The property is moderately sloped and includes an integral two-car garage. Alterations include: some replacement windows.

1230. 4008 Olympiad Dr Contributor

This is a two-story single-family residence constructed in 1942 in the American Colonial Revival style. It is clad with smooth stucco and wood clapboard, and capped with a composition shingle, side-gable roof with a medium pitch. Roof features include boxed eaves, and dormers. The property is generally flat and level and includes an integral two-car garage. Alterations include: security door added, security window bars.

1231. 4011 Olympiad Dr Contributor

This is a two-story single-family residence constructed in 1950 in the Traditional Ranch style. It is clad with wood vertical board, flagstone, stucco, and wood clapboard, and capped with a composition shake, combination roof with a steep pitch. Roof features include a dormer. The property is generally flat and level and includes an integral two-car garage. Alterations include: incompatible roofing material.

1232. 4014 Olympiad Dr Contributor

This is a one-story single-family residence constructed in 1940 in the French Revival style. It is clad with wood channel drop siding, brick and smooth stucco, and capped with a composition shingle, cross-hipped roof with a steep pitch. Roof features include a dormer. The property is generally flat and level and includes a detached two-car garage. Alterations include: security door added, some replacement windows.

1233. 4017 Olympiad Dr Contributor

This is a one-and-a-half-story single-family residence constructed in 1941 in the Cape Cod Ranch style. It is clad with wood vertical board, wood shingle, clapboard, and smooth stucco, and capped with a composition shake, cross-gable on hip roof with a medium pitch. Roof features include dormers. The property is generally flat and level and includes an integral two-car garage. Alterations include: some replacement windows.

1234. 4020 Olympiad Dr Contributor

This is a one-story single-family residence constructed in 1950 in the Traditional Ranch style. It is clad with wood clapboard and brick, and capped with a composition shingle, combination gable and hipped roof with a medium pitch. Roof features include exposed rafter tails. The property is on a corner and includes an integral two-car garage. Alterations include: no major alterations.

1235. 4025 Olympiad Dr Contributor

This is a two-story single-family residence constructed in 1939 in the American Colonial Revival style. It is clad with brick and smooth stucco, and capped with a composition shingle, hipped roof with a low pitch. Roof features include boxed eaves. The property is generally flat and level and includes a porte cochere. Alterations include: perimeter fence added, some replacement windows.

1236. 4030 Olympiad Dr

Contributor

National Register of Historic Places Continuation Sheet

View Park Historic District
Name of Property
Los Angeles County, CA
County and State
Name of multiple listing (if applicable)

Section number ___7 Page _165_

This is a one-story single-family residence constructed in 1949 in the Traditional Ranch style. It is clad with board and batten, wood clapboard, brick, and smooth stucco, and capped with a composition shingle, cross-gable roof with a medium pitch. Roof features include boxed eaves. The property is on a corner and includes an integral two-car garage. Alterations include: replacement windows.

1237. 4033 Olympiad Dr Contributor

This is a one-story single-family residence constructed in 1952 in the Minimal Ranch style. It is clad with board and batten, wood clapboard and brick, and capped with a composition shingle, cross-hipped roof with a low pitch. Roof features include wide, boxed eaves. The property is generally flat and level and includes an integral two-car garage. Alterations include: garage door replaced.

1238. 4040 Olympiad Dr Contributor

This is a two-story single-family residence constructed in 1949 in the American Colonial Revival style. It is clad with smooth stucco, and capped with a composition shingle, side-gable roof with a medium pitch. The property is generally flat and level and includes an integral two-car garage. Alterations include: garage door replaced, perimeter fence added, some replacement windows.

1239. 4041 Olympiad Dr Contributor

This is a two-story single-family residence constructed in 1949 in the Minimal Traditional style. It is clad with smooth stucco, wood clapboard and flagstone, and capped with a composition shingle, cross-hipped roof with a medium pitch. Roof features include boxed eaves. The property is generally flat and level and includes an integral two-car garage. Alterations include: garage door replaced.

1240. 4044 Olympiad Dr Contributor

This is a one-story single-family residence constructed in 1949 in the Minimal Ranch style. It is clad with wood clapboard, brick and smooth stucco, and capped with a clay tile, cross-hipped roof with a medium pitch. Roof features include boxed eaves. The property is generally flat and level and includes an integral two-car garage. Alterations include: incompatible roofing material, non-original door, security door added, driveway and entryway modified with stamped concrete.

1241. 4049 Olympiad Dr Contributor

This is a two-story single-family residence constructed in 1951 in the Minimal Traditional style. It is clad with wood clapboard, brick and smooth stucco, and capped with a composition shingle, side-gable roof with a steep pitch. Roof features include wall dormers. The property is generally flat and level and includes an integral two-car garage. Alterations include: garage door replaced, replacement windows.

1242. 4052 Olympiad Dr Contributor

This is a one-story single-family residence constructed in 1950 in the American Colonial Revival Ranch style. It is clad with board and batten, wood clapboard, brick, and smooth stucco, and capped with a wood shake, crossgable roof with a medium pitch. Roof features include dormers. The property is generally flat and level and includes an integral two-car garage. Alterations include: screen door added, driveway and entry path replaced with brick.

1243. 4055 Olympiad Dr Contributor

This is a one-and-a-half-story single-family residence constructed in 1952 in the Traditional Ranch style. It is clad with wood clapboard, brick and smooth stucco, and capped with a composition shingle, combination side-gable on hip roof with a steep pitch. Roof features include wide, boxed eaves, and a dormer. The property is generally flat and level and includes an integral two-car garage. Alterations include: garage door replaced.

National Register of Historic Places Continuation Sheet

View Park Historic District
Name of Property
Los Angeles County, CA
County and State
Name of multiple listing (if applicable)

Section number ___7 Page _166

This is a one-story single-family residence constructed in 1954 in the Oriental Ranch style. It is clad with fieldstone and smooth stucco, and capped with a wood shake, cross-hipped roof with a medium pitch. Roof features include flared eaves, canted fascia boards, and wide, boxed eaves. The property is generally flat and level and includes an integral two-car garage. Alterations include: non-original door, security gate added to porch, stone veneer over original wall finish.

1245. 4061 Olympiad Dr Contributor

This is a two-story single-family residence constructed in 1950 in the Traditional Ranch style. It is clad with board and batten, wood clapboard and brick, and capped with a wood shingle, combination roof with a steep pitch. Roof features include dormers, a dovecote, and exposed rafter tails. The property is generally flat and level and includes an integral two-car garage. Alterations include: no major alterations.

1246. 4102 Olympiad Dr Contributor

This is a one-story single-family residence constructed in 1954 in the Traditional Ranch style. It is clad with board and batten, wood clapboard, brick, and smooth stucco, and capped with a composition shingle, cross gable-on-hip roof with a medium pitch. Roof features include exposed rafter tails, and scalloped bargeboards. The property is generally flat and level and includes an integral two-car garage. Alterations include: no major alterations.

1247. 4107 Olympiad Dr Contributor

This is a two-story single-family residence constructed in 1952 in the Contemporary Ranch style. It is clad with wood clapboard, smooth stucco and flagstone, and capped with a composition shingle, combination hipped and shed roof with a low pitch. Roof features include wide, boxed eaves. The property is generally flat and level and includes an integral two-car garage. Alterations include: garage door replaced.

1248. 4108 Olympiad Dr Contributor

This is a one-story single-family residence constructed in 1954 in the Contemporary Ranch style. It is clad with board and batten, fieldstone and smooth stucco, and capped with a composition shingle, cross gable-on-hip roof with a medium pitch. Roof features include wide, boxed eaves. The property is generally flat and level and includes an integral two-car garage. Alterations include: replacement windows.

1249. 4111 Olympiad Dr Contributor

This is a one-story single-family residence constructed in 1950 in the Contemporary Ranch style. It is clad with board and batten and flagstone, and capped with a composition shingle, hipped roof with a low pitch. Roof features include canted fascia boards, and wide, boxed eaves. The property is generally flat and level and includes an integral two-car garage. Alterations include: security door added, security window bars.

1250. 4117 Olympiad Dr Contributor

This is a two-story single-family residence constructed in 1949 in the Traditional Ranch style. It is clad with smooth stucco, wood shingle, clapboard, and flagstone, and capped with a composition shingle, cross-hipped roof with a medium pitch. Roof features include open eaves. The property is generally flat and level and includes an integral two-car garage. Alterations include: garage door replaced, security door added, some replacement windows.

1251. 4120 Olympiad Dr Contributor

This is a one-story single-family residence constructed in 1950 in the American Colonial Revival style. It is clad with brick and wood clapboard, and capped with a composition shingle, side-gable roof with a steep pitch. Roof features include dormers. The property is generally flat and level and includes a detached two-car garage. Alterations include: no major alterations.

National Register of Historic Places Continuation Sheet

View Park Historic District
Name of Property
Los Angeles County, CA
County and State
Name of multiple listing (if applicable)

Section number ___7 Page _167

This is a one-story single-family residence constructed in 1950 in the Contemporary Ranch style. It is clad with brick and wood vertical board, and capped with a composition shingle, cross-hipped roof with a low pitch. Roof features include wide, boxed eaves. The property is generally flat and level and includes an integral two-car garage. Alterations include: garage door replaced, replacement windows.

1253. 4130 Olympiad Dr Contributor

This is a two-story single-family residence constructed in 1950 in the American Colonial Revival Ranch style. It is clad with wood clapboard, and capped with a composition shingle, side-gable roof with a medium pitch. Roof features include wall dormers. The property is on a corner and includes an integral two-car garage. Alterations include: garage door replaced, some replacement windows.

1254. 4135 Olympiad Dr Contributor

This is a one-and-a-half-story single-family residence constructed in 1952 in the Traditional Ranch style. It is clad with brick and wood clapboard, and capped with a composition shingle, cross-gable roof with a steep pitch. Roof features include bargeboards, and boxed eaves. The property is generally flat and level and includes an integral two-car garage. Alterations include: non-original door.

1255. 4140 Olympiad Dr Contributor

This is a one-story single-family residence constructed in 1950 in the Minimal Ranch style. It is clad with wood vertical board, flagstone and smooth stucco, and capped with a composition shingle, cross-hipped roof with a medium pitch. The property is on a corner and includes a detached two-car garage. Alterations include: non-original door.

1256. 4141 Olympiad Dr Contributor

This is a one-and-a-half-story single-family residence constructed in 1951 in the Traditional Ranch style. It is clad with wood vertical board, smooth stucco and brick, and capped with a composition shingle, cross-gable roof with a steep pitch. Roof features include a dormer. The property is generally flat and level and includes an integral two-car garage. Alterations include: garage door replaced, non-original door, replacement windows, skylights added, solar panels added.

1257. 4145 Olympiad Dr Contributor

This is a one-story single-family residence constructed in 1952 in the Traditional Ranch style. It is clad with smooth stucco, board and batten, brick and wood clapboard, and capped with a composition shingle, cross-gable and hipped roof with a steep pitch. Roof features include exposed rafter tails. The property is generally flat and level and includes an integral two-car garage. Alterations include: no major alterations.

1258. 4148 Olympiad Dr Contributor

This is a two-story single-family residence constructed in 1950 in the American Colonial Revival style. It is clad with wood channel drop siding, brick and smooth stucco, and capped with a composition shingle, side-gable roof with a medium pitch. The property is generally flat and level and includes a detached two-car garage. Alterations include: non-original door.

1259. 4154 Olympiad Dr Contributor

This is a two-story single-family residence constructed in 1950 in the American Colonial Revival style. It is clad with wood clapboard, brick and smooth stucco, and capped with a composition shingle, side-gable roof with a medium pitch. Roof features include boxed eaves. The property is generally flat and level and includes a detached two-car garage. Alterations include: driveway gate added, some replacement windows.

1260. 4155 Olympiad Dr Contributor

This is a one-and-a-half-story single-family residence constructed in 1952 in the American Colonial Ranch style. It is clad with wood clapboard, and capped with a composition shake, side-gable roof with a steep pitch. Roof

National Register of Historic Places Continuation Sheet

View Park Historic District
Name of Property
Los Angeles County, CA
County and State
Name of multiple listing (if applicable)

Section number <u>7</u> Page <u>168</u>

features include boxed eaves, and dormers. The property is generally flat and level and includes an integral two-car garage. Alterations include: garage door replaced, incompatible roofing material, some replacement windows.

1261. 4160 Olympiad Dr Contributor

This is a two-story single-family residence constructed in 1952 in the French Revival style. It is clad with smooth stucco and brick, and capped with a composition shingle, hipped roof with a steep pitch. Roof features include wall dormers. The property is on a corner and includes an integral two-car garage. Alterations include: garage door replaced, replacement windows.

1262. 4161 Olympiad Dr Contributor

This is a one-story single-family residence constructed in 1954 in the Minimal Ranch style. It is clad with smooth stucco, wood vertical board and flagstone, and capped with a composition shingle, hipped roof with a medium pitch. Roof features include boxed eaves. The property is on a corner and includes an integral three-car garage. Alterations include: garage door replaced.

1263. 4204 Olympiad Dr Contributor

This is a one-story single-family residence constructed in 1960 in the Contemporary Ranch style. It is clad with smooth stucco and fieldstone, and capped with a composition shingle, cross-hipped roof with a medium pitch. Roof features include wide, boxed eaves. The property is on a corner and includes an integral three-car garage. Alterations include: addition over garage, security gate added to porch, security window bars.

1264. 4205 Olympiad Dr Contributor

This is a one-story single-family residence constructed in 1956 in the Contemporary Ranch style. It is clad with textured stucco, wood clapboard and fieldstone, and capped with a composition shingle, hipped roof with a medium pitch. Roof features include exposed rafter tails, and wide eaves. The property is on a corner and includes an integral two-car garage. Alterations include: garage door replaced, non-original door.

1265. 4211 Olympiad Dr Non-Contributor

This property is a single-family residence built in 2004. It is a Non-Contributor to the View Park Historic District because it was constructed outside the period of significance.

1266. 4214 Olympiad Dr Contributor

This is a one-story single-family residence constructed in 1958 in the Traditional Ranch style. It is clad with board and batten, brick and smooth stucco, and capped with a composition shake, cross gable-on-hip roof with a medium pitch. Roof features include exposed rafter tails. The property is generally flat and level and includes an integral two-car garage. Alterations include: no major alterations.

1267. 4219 Olympiad Dr Contributor

This is a one-story single-family residence constructed in 1956 in the Oriental Ranch style. It is clad with smooth stucco and fieldstone, and capped with a composition shake, cross-hipped roof with a medium pitch. Roof features include wide, boxed eaves, and canted fascia boards. The property is generally flat and level and includes an integral two-car garage. Alterations include: some replacement windows.

1268. 4222 Olympiad Dr Contributor

This is a one-story single-family residence constructed in 1956 in the Oriental Ranch style. It is clad with smooth stucco and fieldstone, and capped with a wood shake, cross-hipped roof with a steep pitch. Roof features include wide, boxed eaves, and canted fascia boards. The property is generally flat and level and includes an integral two-car garage. Alterations include: no major alterations.

National Register of Historic Places Continuation Sheet

View Park Historic District
Name of Property
Los Angeles County, CA
County and State
Name of multiple listing (if applicable)

Section number <u>7</u> Page <u>169</u>

1269. 4229 Olympiad Dr Contributor

This is a one-story single-family residence constructed in 1958 in the Oriental Ranch style. It is clad with smooth stucco and fieldstone, and capped with a composition shake, cross-hipped roof with a medium pitch. Roof features include wide, boxed eaves, and canted fascia boards. The property is generally flat and level and includes an integral two-car garage. Alterations include: no major alterations.

1270. 4230 Olympiad Dr Contributor

This is a one-story single-family residence constructed in 1956 in the Contemporary Ranch style. It is clad with smooth stucco and fieldstone, and capped with a composition tile, cross-hipped roof with a medium pitch. Roof features include wide, boxed eaves, and canted fascia boards. The property is generally flat and level and includes an integral two-car garage. Alterations include: garage door replaced, porch rail added, security window bars, some replacement windows.

1271. 4235 Olympiad Dr Contributor

This is a one-story single-family residence constructed in 1956 in the Oriental Ranch style. It is clad with fieldstone and folded wood vertical board, and capped with a composition shake, cross-hipped roof with a medium pitch. Roof features include flared eaves, wide, boxed eaves, and canted fascia boards. The property is generally flat and level and includes an integral two-car garage. Alterations include: some replacement windows, driveway replaced with pavers.

1272. 4238 Olympiad Dr Contributor

This is a one-story single-family residence constructed in 1957 in the Contemporary Ranch style. It is clad with smooth stucco and fieldstone, and capped with a composition shake, cross-gable roof with a medium pitch. Roof features include wide eaves, and exposed rafter tails. The property is generally flat and level and includes an integral two-car garage. Alterations include: security gate added to porch, security window bars, some replacement windows.

1273. 4244 Olympiad Dr Contributor

This is a one-story single-family residence constructed in 1956 in the Traditional Ranch style. It is clad with board on board, fieldstone, smooth stucco, and wood clapboard, and capped with a composition shingle, cross-gable roof with a medium pitch. Roof features include exposed rafter tails, and a dovecote. The property is generally flat and level and includes an integral two-car garage. Alterations include: garage door replaced, non-original door, replacement windows, security gate added to porch.

1274. 4245 Olympiad Dr Contributor

This is a one-story single-family residence constructed in 1956 in the Contemporary Ranch style. It is clad with smooth stucco and fieldstone, and capped with a composition tile, cross-hipped roof with a medium pitch. Roof features include wide, boxed eaves, and canted fascia boards. The property is generally flat and level and includes an integral two-car garage. Alterations include: garage door replaced, driveway and entry paved with stone.

1275. 4252 Olympiad Dr Contributor

This is a one-story single-family residence constructed in 1956 in the Oriental Ranch style. It is clad with smooth stucco and flagstone, and capped with a composition tile, cross-hipped roof with a medium pitch. Roof features include flared eaves, wide, boxed eaves, and canted fascia boards. The property is generally flat and level and includes an integral two-car garage. Alterations include: non-original door, security window bars.

1276. 4255 Olympiad Dr Contributor

This is a one-story single-family residence constructed in 1956 in the Contemporary Ranch style. It is clad with smooth stucco, and capped with a composition shingle, cross-hipped roof with a medium pitch. Roof features include wide, boxed eaves, and canted fascia boards. The property is generally flat and level and includes an integral two-car garage. Alterations include: entry floor tiled, garage door replaced, some replacement windows.

National Register of Historic Places Continuation Sheet

View Park Historic District
Name of Property
Los Angeles County, CA
County and State
Name of multiple listing (if applicable)

Section number 7 Page 170

1277. 4260 Olympiad Dr Non-Contributor

This property is a single-family residence built in 1957 in the Mid-Century Modern style. It is a Non-Contributor to the View Park Historic District because it has been altered. Alterations include: garage door replaced, non-original door, replacement windows, window surrounds added, molding applied to eaves, decorative elements added.

1278. 4263 Olympiad Dr Contributor

This is a one-story single-family residence constructed in 1956 in the Oriental Ranch style. It is clad with board and batten, fieldstone and wood vertical board, and capped with a composition shake, cross-hipped roof with a medium pitch. Roof features include wide, boxed eaves, and canted fascia boards. The property is generally flat and level and includes an integral two-car garage. Alterations include: no major alterations.

1279. 4304 Olympiad Dr Contributor

This is a one-story single-family residence constructed in 1963 in the Contemporary Ranch style. It is clad with board and batten, fieldstone and smooth stucco, and capped with a composition shingle, combination gable and hipped roof with a low pitch. Roof features include open eaves, and fascia boards. The property is generally flat and level and includes an integral three-car garage. Alterations include: security screen added to entry porch and windows.

1280. 4305 Olympiad Dr Contributor

This is a one-story single-family residence constructed in 1957 in the Oriental Ranch style. It is clad with smooth stucco and fieldstone, and capped with a composition shake, cross-hipped roof with a medium pitch. Roof features include wide, boxed eaves, and canted fascia boards. The property is generally flat and level and includes an integral two-car garage. Alterations include: non-original door, security gate added to porch, security window bars, driveway paved with stone.

1281. 4310 Olympiad Dr Contributor

This is a one-story single-family residence constructed in 1957 in the Oriental Ranch style. It is clad with smooth stucco and fieldstone, and capped with a composition shake, cross-hipped roof with a steep pitch. Roof features include wide, boxed eaves, and canted fascia boards. The property is generally flat and level and includes an integral two-car garage. Alterations include: no major alterations.

1282. 4315 Olympiad Dr Contributor

This is a one-story single-family residence constructed in 1956 in the Traditional Ranch style. It is clad with board and batten, wood clapboard, fieldstone, and smooth stucco, and capped with a composition shake, cross-gable and shed roof with a medium pitch. Roof features include a dovecote, and exposed rafter tails. The property is generally flat and level and includes an integral two-car garage. Alterations include: garage door replaced.

1283. 4318 Olympiad Dr Non-Contributor

This property is a single-family residence built in 1962 in the Contemporary Ranch style. It is a Non-Contributor to the View Park Historic District because it has been altered. Alterations include: security gate added to porch, security window bars, addition over garage.

1284. 4323 Olympiad Dr Contributor

This is a one-story single-family residence constructed in 1958 in the Contemporary Ranch style. It is clad with textured stucco, and capped with a composition shake, cross-hipped roof with a medium pitch. Roof features include wide, boxed eaves. The property is generally flat and level and includes an integral two-car garage. Alterations include: garage door replaced, replacement windows, security gate added to porch.

1285. 4330 Olympiad Dr Contributor

This is a one-story single-family residence constructed in 1960 in the Oriental Ranch style. It is clad with smooth

OMB No. 1024-0018

United States Department of the Interior National Park Service

National Register of Historic Places Continuation Sheet

View Park Historic District
Name of Property
Los Angeles County, CA
County and State
Name of multiple listing (if applicable)

~		_	_	4-4
Section	number	- /	Page	1/1

stucco and fieldstone, and capped with a composition shingle, combination roof with a medium pitch. Roof features include wide, boxed eaves, and fascia boards. The property is moderately sloped and includes an integral two-car garage. Alterations include: garage door replaced, door added to entry porch, entry patio enclosed.

1286. 4336 Olympiad Dr Contributor

This is a one-story single-family residence constructed in 1958 in the Traditional Ranch style. It is clad with wood clapboard, fieldstone and smooth stucco, and capped with a composition shake, combination roof with a medium pitch. Roof features include wide, boxed eaves, and fascia boards. The property is on a sloped corner and includes an integral two-car garage. Alterations include: garage door replaced, some replacement windows, columns possibly added.

National Register of Historic Places Continuation Sheet

View Park Historic District
Name of Property
Los Angeles County, CA
County and State
Name of multiple listing (if applicable)

Section number ___7 Page _172

Orinda Ave

1287. 4804 Orinda Ave

Contributor

This is a one-story single-family residence constructed in 1938 in the Minimal Traditional style. It is clad with wood clapboard, smooth stucco and flagstone, and capped with a composition shingle, cross-hipped roof with a low pitch. Roof features include exposed rafter tails. The property is on a corner and includes an integral two-car garage. Alterations include: garage door replaced, secondary door infilled, shutters removed.

1288. 4814 Orinda Ave

Contributor

This is a one-and-a-half-story single-family residence constructed in 1949 in the American Colonial Revival Ranch style. It is clad with wood clapboard, and capped with a composition shingle, side-gable roof with a medium pitch. Roof features include dormers. The property is generally flat and level and includes an integral two-car garage. Alterations include: garage door replaced, security window bars, some replacement windows.

1289. 4817 Orinda Ave

Contributor

This is a two-story single-family residence constructed in 1951 in the American Colonial Revival style. It is clad with smooth stucco, wood clapboard and brick, and capped with a composition shingle, cross-gable roof with a medium pitch. Roof features include boxed eaves. The property is moderately sloped and includes a detached two-car garage. Alterations include: some replacement windows.

1290. 4820 Orinda Ave

Contributor

This is a two-story single-family residence constructed in 1948 in the American Colonial Revival style. It is clad with smooth stucco and brick, and capped with a composition shingle, hipped roof with a medium pitch. Roof features include wall dormers. The property is generally flat and level. Alterations include: driveway gate added, some replacement windows.

1291. 4823 Orinda Ave

Contributor

This is a one-story single-family residence constructed in 1941 in the Minimal Traditional style. It is clad with smooth stucco and flagstone, and capped with a clay tile, cross-hipped roof with a medium pitch. Roof features include boxed eaves. The property is moderately sloped and includes an integral two-car garage. Alterations include: incompatible roofing material, security window bars, windows added to garage door.

1292. 4826 Orinda Ave

Contributor

This is a one-story single-family residence constructed in 1938 in the Minimal Traditional style. It is clad with smooth stucco and wood channel drop siding, and capped with a composition shingle, combination gable and hipped roof with a medium pitch. The property is generally flat and level and includes an integral two-car garage. Alterations include: security gate added to porch, some replacement windows, entry courtyard veneered with stone.

1293. 4829 Orinda Ave

Contributor

This is a two-and-a-half-story single-family residence constructed in 1946 in the Minimal Traditional style with Streamline Moderne elements. It is clad with textured stucco, and capped with a composition shingle, combination roof with a low pitch. Roof features include boxed eaves. The property is generally flat and level and includes an integral two-car garage. Alterations include: garage door replaced, security door added, some replacement windows, balcony enclosed.

1294. 4830 Orinda Ave

Contributor

This is a two-story single-family residence constructed in 1938 in the Minimal Traditional style. It is clad with textured stucco, wood clapboard and brick, and capped with a composition shingle, cross-hipped roof with a low pitch. The property is generally flat and level and includes an integral two-car garage. Alterations include:

National Register of Historic Places Continuation Sheet

View Park Historic District
Name of Property
Los Angeles County, CA
County and State
Name of multiple listing (if applicable)

Section number 7 Page 173

perimeter fence added, some replacement windows.

1295. 4835 Orinda Ave

Contributor

This is a two-story single-family residence constructed in 1948 in the Minimal Traditional style. It is clad with textured stucco, and capped with a composition shingle, cross-hipped roof with a medium pitch. Roof features include boxed eaves. The property is generally flat and level and includes an integral two-car garage. Alterations include: entry steps veneered with stone, garage door replaced, non-original door, some replacement windows.

1296. 4838 Orinda Ave

Contributor

This is a two-story single-family residence constructed in 1940 in the American Colonial Revival style. It is clad with textured stucco and wood clapboard, and capped with a composition shingle, combination gable and hipped roof with a medium pitch. The property is generally flat and level and includes a detached two-car garage. Alterations include: driveway gate added, non-original door, some replacement windows.

1297. 4841 Orinda Ave

Non-Contributor

This property is a single-family residence built in 1940 in the Minimal Traditional style. It is a Non-Contributor to the View Park Historic District because it has been altered. Alterations include: addition to upper story, garage door replaced, non-original door, security gate added to porch, some replacement windows, stone veneer over original wall finish, entry steps and floor veneered with stone, some windows infilled with glass block, driveway repaved with stone.

1298. 4844 Orinda Ave

Contributor

This is a one-story single-family residence constructed in 1939 in the Minimal Traditional style. It is clad with wood shingle, wood clapboard and flagstone, and capped with a composition shingle, cross-hipped roof with a low pitch. Roof features include exposed rafter tails. The property is generally flat and level and includes an integral two-car garage. Alterations include: some replacement windows.

1299. 4847 Orinda Ave

Non-Contributor

This property is a single-family residence built in 1948 in the Minimal Traditional style. It is a Non-Contributor to the View Park Historic District because it has been altered. Alterations include: driveway gate added, non-original door, some replacement windows, second story appears to be an addition.

1300. 4850 Orinda Ave

Contributor

This is a one-story single-family residence constructed in 1940 in the Minimal Traditional style. It is clad with textured stucco and flagstone, and capped with a composition shingle, cross-hipped roof with a steep pitch. Roof features include boxed eaves. The property is generally flat and level and includes an integral two-car garage. Alterations include: garage door replaced, security door added, some replacement windows.

1301. 4853 Orinda Ave

Contributor

This is a two-story single-family residence constructed in 1950 in the American Colonial Revival Ranch style. It is clad with brick, wood clapboard and smooth stucco, and capped with a composition shingle, side-gable roof with a medium pitch. Roof features include dormers. The property is moderately sloped and includes a detached two-car garage. Alterations include: driveway gate added, garage door replaced, replacement windows.

1302. 4856 Orinda Ave

Contributor

This is a two-story single-family residence constructed in 1948 in the Minimal Traditional style. It is clad with smooth stucco, brick and wood channel drop siding, and capped with a composition shingle, combination gable and hipped roof with a medium pitch. Roof features include boxed eaves, and wall dormers. The property is generally flat and level and includes a detached two-car garage. Alterations include: driveway gate added, non-original door.

OMB No. 1024-0018

United States Department of the Interior National Park Service

National Register of Historic Places Continuation Sheet

View Park Historic District
Name of Property
Los Angeles County, CA
County and State
Name of multiple listing (if applicable)

Section number ___7 Page _174

1303. 4859 Orinda Ave

Contributor

This is a one-story single-family residence constructed in 1942 in the Minimal Traditional style. It is clad with smooth stucco, half timbering and flagstone, and capped with a composition shingle, cross-hipped roof with a medium pitch. Roof features include a wall dormer, and exposed rafter tails. The property is moderately sloped and includes a detached two-car garage. Alterations include: driveway gate added, security door added.

1304. 4902 Orinda Ave

Contributor

This is a one-story single-family residence constructed in 1949 in the Minimal Traditional style. It is clad with textured stucco, fieldstone and wood channel drop siding, and capped with a composition shingle, combination gable and hipped roof with a medium pitch. The property is generally flat and level and includes a detached two-car garage. Alterations include: driveway gate added, possible stone veneer, replacement windows, security door added, stucco over original wall finish.

1305. 4903 Orinda Ave

Contributor

This is a one-and-a-half-story single-family residence constructed in 1950 in the Traditional Ranch style. It is clad with board and batten, smooth stucco and wood clapboard, and capped with a composition shingle, cross-gable on hip roof with a medium pitch. Roof features include a dovecote, a dormer, and exposed rafter tails. The property is generally flat and level and includes an integral two-car garage. Alterations include: garage door replaced, landscape/hardscape altered.

1306. 4908 Orinda Ave

Contributor

This is a two-story single-family residence constructed in 1948 in the American Colonial Revival style. It is clad with smooth stucco and wood channel drop siding, and capped with a composition shingle, side-gable roof with a medium pitch. Roof features include boxed eaves. The property is generally flat and level and includes a detached two-car garage. Alterations include: garage door replaced, replacement windows, security door added, security window bars.

1307. 4911 Orinda Ave

Contributor

This is a one-story single-family residence constructed in 1948 in the Minimal Traditional style. It is clad with wood channel drop siding, fieldstone and textured stucco, and capped with a composition shingle, cross-hipped roof with a low pitch. Roof features include boxed eaves. The property is moderately sloped and includes an integral two-car garage. Alterations include: garage door replaced, security door added, security window bars, some replacement windows, texture coating applied to cladding.

1308. 4914 Orinda Ave

Non-Contributor

This property is a single-family residence built in 1940 in the Minimal Traditional style with American Colonial Revival elements. It is a Non-Contributor to the View Park Historic District because it has been altered. Alterations include: driveway gate added, entry steps tiled, non-original door, some replacement windows, stone veneer over original wall finish, stucco over original wall finish, walkway tiled.

1309. 4917 Orinda Ave

Contributor

This is a one-story single-family residence constructed in 1948 in the Minimal Traditional style. It is clad with board and batten, wood clapboard, flagstone, and textured stucco, and capped with a composition shingle, cross-hipped roof with a steep pitch. Roof features include boxed eaves. The property is moderately sloped and includes an integral two-car garage. Alterations include: garage door replaced, security door added, security window bars.

1310, 4920 Orinda Ave

Contributor

This is a two-story single-family residence constructed in 1950 in the American Colonial Revival style. It is clad with smooth stucco, and capped with a composition shingle, side-gable roof with a low pitch. Alterations include: no major alterations.

National Register of Historic Places Continuation Sheet

View Park Historic District
Name of Property
Los Angeles County, CA
County and State
Name of multiple listing (if applicable)

Section number 7 Page 175

1311. 4923 Orinda Ave

Non-Contributor

This property is a single-family residence built in 1948. It is a Non-Contributor to the View Park Historic District because it has been altered. Alterations include: garage door replaced, non-original door, replacement windows, skylight added, windows filled in.

1312. 4926 Orinda Ave

Contributor

This is a two-story single-family residence constructed in 1949 in the Minimal Traditional style. It is clad with smooth stucco and wood clapboard, and capped with a composition shingle, hipped roof with a medium pitch. Roof features include boxed eaves. The property is generally flat and level and includes an integral two-car garage. Alterations include: garage door replaced.

1313, 4929 Orinda Ave

Non-Contributor

This property is a single-family residence built in 1941. It is a Non-Contributor to the View Park Historic District because it has been altered. Alterations include: brick veneer over original wall finish, entry modified, entry steps veneered with brick, garage door replaced, non-original door, porch rail added, replacement windows, security door added.

1314. 4934 Orinda Ave

Contributor

This is a one-story single-family residence constructed in 1948 in the Minimal Traditional style. It is clad with textured stucco, and capped with a composition shingle, cross-hipped roof with a medium pitch. Roof features include boxed eaves. The property is generally flat and level. Alterations include: awnings added, security door added, security window bars.

1315. 4937 Orinda Ave

Contributor

This is a two-story single-family residence constructed in 1941 in the Minimal Traditional style. It is clad with wood clapboard, textured stucco and flagstone, and capped with a composition shingle, cross-hipped roof with a medium pitch. Roof features include boxed eaves. The property is moderately sloped and includes an integral two-car garage. Alterations include: non-original door, some replacement windows, retaining wall added.

1316. 4938 Orinda Ave

Contributor

This is a one-story single-family residence constructed in 1949 in the Minimal Traditional style with Spanish Colonial Revival elements. It is clad with textured stucco, and capped with a clay tile, cross-hipped roof with a low pitch. Roof features include exposed rafter tails. The property is generally flat and level and includes an integral two-car garage. Alterations include: non-original door, replacement windows, security window bars, driveway clad with pavers.

1317. 4944 Orinda Ave

Contributor

This is a two-story single-family residence constructed in 1950 in the Traditional Ranch style. It is clad with board and batten, wood clapboard, stucco, and brick, and capped with a composition shingle, combination roof with a medium pitch. Roof features include a dovecote, and open eaves. The property is generally flat and level and includes an integral two-car garage. Alterations include: garage door replaced, security door added, some replacement windows.

1318. 4947 Orinda Ave

Contributor

This is a split level single-family residence constructed in 1950 in the Contemporary Ranch style. It is clad with smooth stucco and flagstone, and capped with a rolled asphalt, combination hipped and shed roof with a medium pitch. Roof features include wide, boxed eaves. The property is moderately sloped and includes an integral two-car garage. Alterations include: garage door replaced, non-original door.

National Register of Historic Places Continuation Sheet

View Park Historic District
Name of Property
Los Angeles County, CA
County and State
Name of multiple listing (if applicable)

Section number ___7 Page _176

1319, 4950 Orinda Ave

Contributor

This is a one-story single-family residence constructed in 1940 in the Minimal Traditional style with American Colonial Revival elements. It is clad with smooth stucco and brick, and capped with a composition shingle, crossgable roof with a medium pitch. Roof features include open eaves. The property is generally flat and level. Alterations include: driveway gate added.

1320. 4956 Orinda Ave

Non-Contributor

This property is a single-family residence built in 1940. It is a Non-Contributor to the View Park Historic District because it has been altered. Alterations include: entry steps veneered with brick, garage door replaced, non-original door, porch rail added, replacement windows, stucco over original wall finish.

1321. 4957 Orinda Ave

Contributor

This is a two-story single-family residence constructed in 1950 in the Minimal Traditional style. It is clad with wood clapboard, textured stucco and brick, and capped with a composition shingle, combination gable and hipped roof with a medium pitch. Roof features include open eaves. The property is on a sloped corner and includes an integral three-car garage. Alterations include: garage door replaced, non-original door, replacement windows, chimney veneered with stone.

1322. 4962 Orinda Ave

Contributor

This is a one-story single-family residence constructed in 1952 in the Contemporary Ranch style. It is clad with wood clapboard, textured stucco and flagstone, and capped with a composition shingle, combination gable and hipped roof with a medium pitch. Roof features include wide, boxed eaves. The property is on a sloped corner and includes an integral two-car garage. Alterations include: garage door replaced, some replacement windows.

National Register of Historic Places Continuation Sheet

View Park Historic District
Name of Property
Los Angeles County, CA
County and State
Name of multiple listing (if applicable)

Section number 7 Page 177

Palmero Boulevard

1323. 4200 Palmero Blvd

Contributor

This is a two-story single-family residence constructed in 1941 in the Minimal Traditional style. It is clad with textured stucco and brick, and capped with a composition shingle, cross-hipped roof with a medium pitch. Roof features include exposed rafter tails. The property is on a corner and includes an integral two-car garage. Alterations include: security door added, security window bars, some replacement windows.

1324. 4204 Palmero Blvd

Contributor

This is a one-story single-family residence constructed in 1937 in the Minimal Traditional style. It is clad with textured stucco and wood channel drop siding, and capped with a composition shingle, combination gable and hipped roof with a medium pitch. Roof features include exposed rafter tails. The property is generally flat and level. Alterations include: driveway gate added, garage door replaced, security door added, security window bars, some replacement windows, stucco over original wall finish.

1325. 4205 Palmero Blvd

Contributor

This is a one-story single-family residence constructed in 1935 in the Minimal Traditional style. It is clad with textured stucco, wood clapboard and wood vertical board, and capped with a composition shingle, combination gable and hipped roof with a medium pitch. Roof features include exposed rafter tails. The property is generally flat and level and includes a detached two-car garage. Alterations include: security door added, some replacement windows.

1326. 4210 Palmero Blvd

Non-Contributor

This property is a single-family residence built in 1936. It is a Non-Contributor to the View Park Historic District because it has been altered. Alterations include: driveway gate added, entry modified, garage door replaced, landscape/hardscape altered, non-original door, porch modified, replacement windows, stone veneer over original wall finish.

1327. 4213 Palmero Blvd

Contributor

This is a two-story single-family residence constructed in 1935 in the Minimal Traditional style with Monterey Revival elements. It is clad with smooth stucco, wood vertical board and wood clapboard, and capped with a composition shingle, cross-hipped roof with a medium pitch. Roof features include exposed rafter tails. The property is generally flat and level and includes a detached two-car garage. Alterations include: garage door replaced, replacement windows.

1328. 4214 Palmero Blvd

Non-Contributor

This property is a single-family residence built in 1938. It is a Non-Contributor to the View Park Historic District because it has been altered. Alterations include: driveway gate added, non-original door, replacement windows, stucco over original wall finish, addition to façade.

1329. 4216 Palmero Blvd

Contributor

This is a one-story single-family residence constructed in 1937 in the Minimal Traditional style with Mission Revival elements. It is clad with smooth stucco, and capped with a composition shingle, cross-hipped roof with a medium pitch. Roof features include a parapet wall. The property is generally flat and level and includes a detached two-car garage. Alterations include: driveway gate added, garage door replaced, replacement windows, security door added.

1330. 4219 Palmero Blvd

Contributor

This is a three-story single-family residence constructed in 1937 in the Spanish Colonial Revival style. It is clad with smooth stucco, and capped with a clay tile, hipped roof with a medium pitch. Roof features include exposed

National Register of Historic Places Continuation Sheet

View Park Historic District
Name of Property
Los Angeles County, CA
County and State
Name of multiple listing (if applicable)

Section number <u>7</u> Page <u>178</u>

rafter tails. The property is moderately sloped and includes a detached garage. Alterations include: driveway gate added, perimeter wall and entry gate added, possible rooftop addition.

1331. 4220 Palmero Blvd Contributor

This is a two-story single-family residence constructed in 1937 in the Minimal Traditional style. It is clad with textured stucco and wood channel drop siding, and capped with a composition shingle, combination gable and hipped roof with a medium pitch. The property is generally flat and level and includes a detached two-car garage. Alterations include: second story porch enclosed on primary façade.

1332. 4223 Palmero Blvd Contributor

This is a one-story single-family residence constructed in 1937 in the Traditional Ranch style. It is clad with wood vertical board and smooth stucco, and capped with a composition shingle, hipped roof with a medium pitch. Roof features include exposed rafter tails. The property is moderately sloped and includes an integral two-car garage. Alterations include: no major alterations.

1333. 4224 Palmero Blvd Contributor

This is a two-story single-family residence constructed in 1937 in the Minimal Traditional style. It is clad with textured stucco and brick, and capped with a composition shingle, hipped roof with a medium pitch. Roof features include boxed eaves. The property is generally flat and level and includes an integral two-car garage. Alterations include: brick veneer over original wall finish, garage door replaced, security window bars, some replacement windows, stucco over original wall finish.

1334, 4228 Palmero Blvd Contributor

This is a two-story single-family residence constructed in 1936 in the Spanish Colonial Revival style. It is clad with textured stucco, and capped with a clay tile, combination gable and hipped roof with a medium pitch. Roof features include exposed purlins and rafter tails, and scalloped bargeboards. The property is generally flat and level and includes a detached two-car garage. Alterations include: security door added, security window bars.

1335, 4231 Palmero Blvd Contributor

This is a one-story single-family residence constructed in 1950 in the Minimal Traditional style. It is clad with wood clapboard and wood vertical board, and capped with a composition shingle, combination gable and hipped roof with a medium pitch. Roof features include exposed rafter tails. The property is moderately sloped and includes an integral two-car garage. Alterations include: garage door replaced, landscape/hardscape altered, walkway veneered with brick.

1336. 4234 Palmero Blvd Contributor

This is a two-story single-family residence constructed in 1937 in the Minimal Traditional style. It is clad with textured stucco, and capped with a composition shingle, combination gable and hipped roof with a medium pitch. Roof features include exposed rafter tails, boxed eaves, and a decorative roof vent. The property is generally flat and level and includes an integral two-car garage. Alterations include: no major alterations.

1337. 4239 Palmero Blvd Contributor

This is a one-story single-family residence constructed in 1949 in the Minimal Traditional style. It is clad with textured stucco, and capped with a composition shingle, cross-hipped roof with a medium pitch. Roof features include boxed eaves, and dormers. The property is moderately sloped and includes an integral two-car garage. Alterations include: security door added, security window bars, some replacement windows.

1338. 4240 Palmero Blvd Contributor

This is a two-story single-family residence constructed in 1937 in the Spanish Colonial Revival style. It is clad with

National Register of Historic Places Continuation Sheet

View Park Historic District
Name of Property
Los Angeles County, CA
County and State
Name of multiple listing (if applicable)

Section number 7 Page 179

textured stucco, and capped with a clay tile, combination roof with a medium pitch. Roof features include exposed rafter tails. The property is generally flat and level and includes a detached garage. Alterations include: driveway gate added, stucco over original wall finish, window filled in.

1339. 4246 Palmero Blvd Contributor

This is a two-story single-family residence constructed in 1936 in the Minimal Traditional style. It is clad with smooth stucco, wood channel drop siding and brick, and capped with a composition shingle, cross-gable roof with a steep pitch. The property is generally flat and level and includes an integral two-car garage. Alterations include: some replacement windows.

1340. 4247 Palmero Blvd Contributor

This is a one-story single-family residence constructed in 1942 in the Minimal Traditional style. It is clad with textured stucco and flagstone, and capped with a composition shingle, cross-hipped roof with a steep pitch. Roof features include exposed rafter tails. The property is on a steeply sloped corner and includes an integral two-car garage. Alterations include: security door added, security window bars, some replacement windows, fence added.

1341. 4252 Palmero Blvd Non-Contributor

This property is a single-family residence built in 1939. It is a Non-Contributor to the View Park Historic District because it has been altered. Alterations include: decorative elements added, garage door replaced, incompatible roofing material, porch modified, replacement windows, stucco over original wall finish.

1342. 4261 Palmero Blvd Contributor

This is a three-story single-family residence constructed in 1936 in the Minimal Traditional style. It is clad with textured stucco, wood channel drop siding and wood vertical board, and capped with a composition shingle, combination gable and hipped roof with a medium pitch. Roof features include exposed rafter tails. The property is on a steeply sloped corner and includes an integral two-car garage. Alterations include: security door added, security window bars.

1343. 4262 Palmero Blvd Contributor

This is a one-story single-family residence constructed in 1952 in the Traditional Ranch style. It is clad with rustic wood, wood vertical board and brick, and capped with a composition shingle, combination gable and hipped roof with a steep pitch. Roof features include exposed rafter tails. The property is generally flat and level and includes an integral two-car garage. Alterations include: garage door replaced, security door added, security window bars.

1344. 4269 Palmero Blvd Contributor

This is a one-story single-family residence constructed in 1940 in the Minimal Traditional style. It is clad with textured stucco, and capped with a composition shingle, hipped roof with a medium pitch. Roof features include exposed rafter tails. The property is moderately sloped and includes an integral two-car garage. Alterations include: entry floor tiled, entry steps tiled, garage door replaced, security door added, some replacement windows.

1345. 4272 Palmero Blvd Contributor

This is a one-story single-family residence constructed in 1929 in the Spanish Colonial Revival style. It is clad with textured stucco, and capped with a clay tile, combination roof with a medium pitch. Roof features include exposed rafter tails. The property is generally flat and level and includes a detached two-car garage. Alterations include: driveway gate added, garage door replaced, replacement windows.

1346. 4278 Palmero Blvd Contributor

This is a two-story single-family residence constructed in 1935 in the Minimal Traditional style. It is clad with smooth stucco and wood clapboard, and capped with a composition shingle, cross-hipped roof with a medium pitch. Roof features include exposed rafter tails. The property is on a corner and includes an integral two-car

National Register of Historic Places Continuation Sheet

View Park Historic District
Name of Property
Los Angeles County, CA
County and State
Name of multiple listing (if applicable)

Section number 7 Page 180

garage. Alterations include: addition to rear, driveway gate added, security door added, security window bars.

1347. 4281 Palmero Blvd Contributor

This is a split level single-family residence constructed in 1949 in the Traditional Ranch style. It is clad with smooth stucco and flagstone, and capped with a composition shingle, cross-hipped roof with a medium pitch. Roof features include open eaves. The property is on a corner and includes an integral two-car garage. Alterations include: no major alterations.

1348. 4302 Palmero Blvd Non-Contributor

This property is a single-family residence built in 1937 in the Spanish Colonial Revival style. It is a Non-Contributor to the View Park Historic District because it has been altered. Alterations include: entry floor tiled, porch modified, porch rail added, security door added, some replacement windows, walkway tiled, security window screens added, fence added, tile cladding added to façade.

1349. 4308 Palmero Blvd Contributor

This is a two-story single-family residence constructed in 1939 in the Minimal Traditional style. It is clad with textured stucco, wood channel drop siding and flagstone, and capped with a composition shingle, cross-gable roof with a medium pitch. Roof features include exposed rafter tails. The property is generally flat and level and includes an integral two-car garage. Alterations include: incompatible roofing material, security door added, skylights added, some replacement windows.

1350. 4316 Palmero Blvd Contributor

This is a two-story single-family residence constructed in 1934 in the Spanish Colonial Revival style. It is clad with textured stucco, and capped with a composition shingle, cross-gable roof with a medium pitch. Roof features include exposed rafter tails. The property is generally flat and level and includes an integral three-car garage. Alterations include: some replacement windows.

1351. 4317 Palmero Blvd Contributor

This is a three-story single-family residence constructed in 1932 in the Spanish Colonial Revival style with Monterey Revival elements. It is clad with smooth stucco and wood clapboard, and capped with a composition shingle, combination roof with a medium pitch. Roof features include exposed rafter tails, and scalloped bargeboards. The property is steeply sloped and includes an integral three-car garage. Alterations include: decorative elements added, some replacement windows, security gate added to entry steps.

1352. 4321 Palmero Blvd Contributor

This is a three-story single-family residence constructed in 1946 in the Spanish Colonial Revival style. It is clad with smooth stucco, wood vertical board and brick, and capped with a clay tile, combination roof with a medium pitch. Roof features include exposed rafter tails. The property is steeply sloped and includes an integral three-car garage. Alterations include: security door added, some replacement windows.

1353. 4322 Palmero Blvd Contributor

This is a two-story single-family residence constructed in 1937 in the Spanish Colonial Revival style. It is clad with textured stucco, and capped with a clay tile, combination roof with a medium pitch. Roof features include exposed rafter tails. The property is steeply sloped and includes an integral two-car garage. Alterations include: garage door replaced, landscape/hardscape altered, some replacement windows.

1354. 4325 Palmero Blvd Contributor

This is a two-story single-family residence constructed in 1929 in the Spanish Colonial Revival style. It is clad with smooth stucco, and capped with a clay tile, combination roof with a medium pitch. Roof features include exposed rafter tails. The property is steeply sloped and includes an integral three-car garage. Alterations include: no major alterations.

National Register of Historic Places Continuation Sheet

View Park Historic District
Name of Property
Los Angeles County, CA
County and State
Name of multiple listing (if applicable)

Section number ___7 Page _181

1355. 4328 Palmero Blvd Contributor

This is a two-story single-family residence constructed in 1929 in the Spanish Colonial Revival style. It is clad with smooth stucco, and capped with a clay tile, clipped-gable roof with a medium pitch. Roof features include exposed rafter tails. The property is moderately sloped and includes an integral two-car garage. Alterations include: perimeter wall added, railing replaced on balcony.

1356. 4334 Palmero Blvd Contributor

This is a two-story single-family residence constructed in 1934 in the Spanish Colonial Revival style. It is clad with textured stucco, and capped with a clay tile, side-gable roof with a medium pitch. Roof features include exposed rafter tails. The property is moderately sloped and includes an integral two-car garage. Alterations include: garage door replaced, walkway veneered with brick.

1357. 4338 Palmero Blvd Contributor

This is a two-story single-family residence constructed in 1939 in the Minimal Traditional style. It is clad with textured stucco and brick, and capped with a composition shingle, hipped roof with a medium pitch. Roof features include boxed eaves. The property is steeply sloped and includes an integral two-car garage. Alterations include: garage door replaced, some replacement windows.

OMB No. 1024-0018

United States Department of the InteriorNational Park Service

National Register of Historic Places Continuation Sheet

View Park Historic District
Name of Property
Los Angeles County, CA
County and State
Name of multiple listing (if applicable)

Section number 7 Page 182

Parkglen Avenue

1358. 4804 Parkglen Ave Contributor

This is a one-story single-family residence constructed in 1958 in the Contemporary Ranch style. It is clad with board and batten, smooth stucco, fieldstone, slumped cinderblock, and wood clapboard, and capped with a composition shingle, cross-hipped roof with a medium pitch. Roof features include wide, boxed eaves, and canted fascia boards. The property is on a corner and includes an integral three-car garage. Alterations include: addition to rear, garage door replaced, non-original door, some replacement windows.

1359. 4811 Parkglen Ave Contributor

This is a one-story single-family residence constructed in 1960 in the Contemporary Ranch style. It is clad with smooth stucco and brick, and capped with a composition shingle, cross gable-on-hip roof with a medium pitch. Roof features include wide, boxed eaves, and canted fascia boards. The property is moderately sloped and includes an integral two-car garage. Alterations include: entry steps veneered with brick, garage door replaced, landscape/hardscape altered, non-original door, replacement windows, driveway replaced with pavers.

1360. 4816 Parkglen Ave Contributor

This is a one-story single-family residence constructed in 1958 in the Contemporary Ranch style. It is clad with smooth stucco, board and batten and fieldstone, and capped with a composition shingle, cross gable-on-hip roof with a medium pitch. Roof features include wide, boxed eaves, and canted fascia boards. The property is generally flat and level and includes an integral two-car garage. Alterations include: garage door replaced, solar panels added.

1361. 4821 Parkglen Ave Contributor

This is a one-story single-family residence constructed in 1960 in the Contemporary Ranch style. It is clad with smooth stucco and fieldstone, and capped with a composition shingle, combination gable and hipped roof with a medium pitch. Roof features include wide, boxed eaves. The property is moderately sloped and includes an integral two-car garage. Alterations include: driveway expanded, garage door replaced, security door added, security window bars.

1362. 4824 Parkglen Ave Contributor

This is a two-story single-family residence constructed in 1963 in the Contemporary Ranch style. It is clad with board and batten and smooth stucco, and capped with a composition shingle, cross gable-on-hip roof with a medium pitch. Roof features include wide, oven eaves. The property is moderately sloped and includes an integral three-car garage. Alterations include: no major alterations.

1363. 4827 Parkglen Ave Contributor

This is a one-story single-family residence constructed in 1959 in the Contemporary Ranch style. It is clad with smooth stucco and textured stucco, and capped with a composition shake, cross-hipped roof with a medium pitch. Roof features include wide, boxed eaves, and canted fascia boards. The property is moderately sloped and includes an integral two-car garage. Alterations include: security door added, security window bars. The residence was constructed by builder Homer C. Valentine.

1364. 4834 Parkglen Ave Contributor

This is a one-story single-family residence constructed in 1959 in the Contemporary Ranch style. It is clad with textured stucco and fieldstone, and capped with a composition shake, cross-hipped roof with a medium pitch. Roof features include wide, boxed eaves. The property is moderately sloped and includes an integral two-car garage. Alterations include: garage door replaced, non-original door, some replacement windows.

1365. 4835 Parkglen Ave

Contributor

National Register of Historic Places Continuation Sheet

View Park Historic District
Name of Property
Los Angeles County, CA
County and State
Name of multiple listing (if applicable)

Section number ___7 Page _183

This is a one-story single-family residence constructed in 1959 in the Traditional Ranch style. It is clad with wood clapboard, board and batten, brick, and smooth stucco, and capped with a composition shake, cross-gable roof with a medium pitch. Roof features include wide eaves, and exposed rafter tails. The property is moderately sloped and includes an integral three-car garage. Alterations include: garage door replaced.

1366. 4840 Parkglen Ave Contributor

This is a two-story single-family residence constructed in 1962 in the Contemporary Ranch style. It is clad with board and batten, fieldstone and smooth stucco, and capped with a composition shingle, cross gable-on-hip roof with a medium pitch. Roof features include wide, open eaves, and flared eaves. The property is moderately sloped and includes an integral three-car garage. Alterations include: garage door replaced, non-original door, replacement windows, security gate added to porch, security window bars, driveway and entry clad with pavers.

1367. 4845 Parkglen Ave Contributor

This is a one-story single-family residence constructed in 1963 in the Contemporary Ranch style. It is clad with smooth stucco and fieldstone, and capped with a composition shake, cross-hipped roof with a medium pitch. Roof features include wide, boxed eaves. The property is steeply sloped and includes an integral three-car garage. Alterations include: garage door replaced, landscape/hardscape altered, security gate added to porch, security window bars, driveway replaced with pavers.

1368. 4850 Parkglen Ave Contributor

This is a one-story single-family residence constructed in 1959 in the Contemporary Ranch style. It is clad with textured stucco and fieldstone, and capped with a composition shingle, cross-hipped roof with a medium pitch. Roof features include wide, boxed eaves, and canted fascia boards. The property is generally flat and level and includes an integral two-car garage. Alterations include: security gate added to porch, some replacement windows.

1369. 4853 Parkglen Ave Contributor

This is a one-story single-family residence constructed in 1963 in the Contemporary Ranch style. It is clad with board on board, fieldstone and smooth stucco, and capped with a clay tile, cross-hipped roof with a medium pitch. Roof features include wide, boxed eaves. The property is moderately sloped and includes an integral two-car garage. Alterations include: garage door replaced, incompatible roofing material, landscape/hardscape altered, non-original door, driveway and entry replaced with pavers.

1370. 4858 Parkglen Ave Non-Contributor

This property is a single-family residence built in 1959. It is a Non-Contributor to the View Park Historic District because it has been altered. Alterations include: addition over garage, garage door replaced, replacement windows, sconces added.

1371. 4859 Parkglen Ave Contributor

This is a one-story single-family residence constructed in 1966 in the Contemporary Ranch style. It is clad with smooth stucco and flagstone, and capped with a composition shake, cross gable-on-hip roof with a medium pitch. Roof features include wide, boxed eaves. The property is moderately sloped and includes an integral two-car garage. Alterations include: garage door replaced, non-original door, replacement windows.

1372. 4904 Parkglen Ave Contributor

This is a one-story single-family residence constructed in 1959 in the Contemporary Ranch style. It is clad with textured stucco and fieldstone, and capped with a composition shake, cross-hipped roof with a medium pitch.

Roof features include wide, boxed eaves, and canted fascia boards. The property is generally flat and level and includes an integral three-car garage. Alterations include: garage door replaced, replacement windows.

National Register of Historic Places Continuation Sheet

View Park Historic District
Name of Property
Los Angeles County, CA
County and State
Name of multiple listing (if applicable)

Section number ___7 Page _184

1373. 4905 Parkglen Ave Contributor

This is a one-story single-family residence constructed in 1961 in the Contemporary Ranch style. It is clad with board and batten and smooth stucco, and capped with a composition shake, cross-hipped roof with a medium pitch. Roof features include wide, boxed eaves, and canted fascia boards. The property is moderately sloped and includes an integral two-car garage. Alterations include: non-original door, security window bars, some replacement windows, windows filled in.

1374. 4910 Parkglen Ave Non-Contributor

This property is a single-family residence built in 1960. It is a Non-Contributor to the View Park Historic District because it has been altered. Alterations include: brick veneer over original wall finish, entry modified, garage door replaced, incompatible roofing material, landscape/hardscape altered, security gate added to porch, block wall enclosing façade.

1375. 4915 Parkglen Ave Contributor

This is a one-story single-family residence constructed in 1962 in the Contemporary Ranch style. It is clad with board and batten, brick and smooth stucco, and capped with a composition shake, cross-hipped roof with a medium pitch. Roof features include wide, boxed eaves, and canted fascia boards. The property is moderately sloped and includes an integral two-car garage. Alterations include: garage door replaced.

1376. 4920 Parkglen Ave Contributor

This is a one-story single-family residence constructed in 1959 in the Contemporary Ranch style. It is clad with wood vertical board, fieldstone and smooth stucco, and capped with a composition shingle, cross-hipped roof with a medium pitch. Roof features include wide, boxed eaves. The property is generally flat and level and includes an integral three-car garage. Alterations include: non-original door, security gate added to porch, security window bars.

1377. 4925 Parkglen Ave Contributor

This is a one-story single-family residence constructed in 1961 in the Contemporary Ranch style. It is clad with smooth stucco and fieldstone, and capped with a composition shake, cross-hipped roof with a medium pitch. Roof features include wide, boxed eaves, and canted fascia boards. The property is moderately sloped and includes an integral two-car garage. Alterations include: security door added, some replacement windows.

1378. 4930 Parkglen Ave Contributor

This is a one-story single-family residence constructed in 1959 in the Contemporary Ranch style. It is clad with smooth stucco and fieldstone, and capped with a composition shake, cross gable-on-hip roof with a medium pitch. Roof features include wide, boxed eaves. The property is generally flat and level and includes an integral three-car garage. Alterations include: landscape/hardscape altered, replacement windows, driveway and entry clad with stone.

1379. 4935 Parkglen Ave Contributor

This is a one-story single-family residence constructed in 1959 in the Contemporary Ranch style. It is clad with smooth stucco, fieldstone and river rock, and capped with a composition shake, cross-hipped roof with a medium pitch. Roof features include wide, boxed eaves, and canted fascia boards. The property is moderately sloped and includes an integral three-car garage. Alterations include: non-original door, driveway replaced with pavers.

1380. 4938 Parkglen Ave Contributor

This is a one-story single-family residence constructed in 1959 in the Contemporary Ranch style. It is clad with smooth stucco and fieldstone, and capped with a composition shake, cross-hipped roof with a medium pitch. Roof

National Register of Historic Places Continuation Sheet

View Park Historic District
Name of Property
Los Angeles County, CA
County and State
Name of multiple listing (if applicable)

Section number ___7 Page _185_

features include wide, boxed eaves, and canted fascia boards. The property is generally flat and level and includes an integral three-car garage. Alterations include: garage door replaced, security gate added to porch, security window bars, driveway replaced with pavers.

1381. 4941 Parkglen Ave Contributor

This is a one-story single-family residence constructed in 1962 in the Contemporary Ranch style. It is clad with smooth stucco and fieldstone, and capped with a composition shingle, cross-hipped roof with a low pitch. Roof features include wide, boxed eaves. The property is moderately sloped and includes an integral two-car garage. Alterations include: security door added.

1382. 4946 Parkglen Ave Non-Contributor

This property is a single-family residence built in 1962. It is a Non-Contributor to the View Park Historic District because it has been altered. Alterations include: addition to upper story, garage door replaced, incompatible roofing material, some replacement windows.

1383. 4949 Parkglen Ave Contributor

This is a one-story single-family residence constructed in 1964 in the Contemporary Ranch style. It is clad with smooth stucco and fieldstone, and capped with a composition shingle, cross-hipped roof with a medium pitch. Roof features include wide, boxed eaves. The property is moderately sloped and includes an integral two-car garage. Alterations include: garage door replaced, security gate added to porch, some replacement windows.

1384. 4954 Parkglen Ave Contributor

This is a one-story single-family residence constructed in 1966 in the Contemporary Ranch style. It is clad with board and batten and fieldstone, and capped with a composition tile, cross gable-on-hip roof with a medium pitch. Roof features include wide, boxed eaves, and canted fascia boards. The property is on a corner and includes a detached three-car garage. Alterations include: garage door replaced, incompatible roofing material, security door added, security window bars, solar panels added.

1385. 4959 Parkglen Ave Contributor

This is a one-story single-family residence constructed in 1965 in the Contemporary Ranch style. It is clad with smooth stucco and fieldstone, and capped with a composition shake, cross-hipped roof with a medium pitch. Roof features include wide, boxed eaves. The property is on a sloped corner and includes an integral two-car garage. Alterations include: security window bars.

National Register of Historic Places Continuation Sheet

View Park Historic District
Name of Property
Los Angeles County, CA
County and State
Name of multiple listing (if applicable)

Section number ___7 Page _186

Presidio Drive

1386. 4407 Presidio Dr

Contributor

This is a two-story multi-family residence (an apartment house) constructed in 1954 in the Mid-Century Modern style. It is clad with textured stucco, brick and wood vertical board, and capped with a composition shingle, cross-hipped roof with a low pitch. Roof features include wide, boxed eaves. The property is on a corner and includes an integral garages. Alterations include: garage door replaced.

1387. 4415 Presidio Dr

Contributor

This is a two-story multi-family residence (an apartment house) constructed in 1948 in the Minimal Traditional style. It is clad with textured stucco, and capped with a composition shingle, cross-hipped roof with a low pitch. Roof features include open eaves. The property is generally flat and level and includes a detached garage. Alterations include: replacement windows, security door added.

1388. 4416 Presidio Dr

Contributor

This is a one-story single-family residence constructed in 1951 in the Contemporary Ranch style. It is clad with smooth stucco and flagstone, and capped with a composition shingle, hipped roof with a low pitch. Roof features include wide, boxed eaves. The property is generally flat and level and includes an integral two-car garage. Alterations include: garage door replaced, security gate added to porch.

1389. 4424 Presidio Dr

Non-Contributor

This property is a single-family residence built in 1950. It is a Non-Contributor to the View Park Historic District because it has been altered. Alterations include: completely altered from its original appearance.

1390. 4425 Presidio Dr

Contributor

This is a one-story single-family residence constructed in 1953 in the Contemporary Ranch style. It is clad with wood vertical board, smooth stucco and flagstone, and capped with a composition shingle, cross-hipped roof with a low pitch. Roof features include wide, boxed eaves. The property is moderately sloped and includes an integral two-car garage. Alterations include: garage door replaced, non-original door.

1391. 4430 Presidio Dr

Contributor

This is a one-story single-family residence constructed in 1948 in the Minimal Ranch style. It is clad with wood vertical board, brick and smooth stucco, and capped with a composition shingle, cross-hipped roof with a medium pitch. Roof features include open eaves. The property is moderately sloped and includes an integral two-car garage. Alterations include: garage door replaced.

1392. 4433 Presidio Dr

Contributor

This is a one-story single-family residence constructed in 1951 in the Minimal Ranch style. It is clad with textured stucco, and capped with a composition shingle, cross-hipped roof with a medium pitch. Roof features include exposed rafter tails. The property is moderately sloped and includes an integral two-car garage. Alterations include: security door added.

1393. 4438 Presidio Dr

Non-Contributor

This property is a single-family residence built in 1948. It is a Non-Contributor to the View Park Historic District because it has been altered. Alterations include: garage door replaced, non-original door, replacement windows, security window bars, stucco over original wall finish, windows resized.

1394. 4441 Presidio Dr

Non-Contributor

This property is a single-family residence built in 1947. It is a Non-Contributor to the View Park Historic District because it has been altered. Alterations include: awning added, brick veneer over original wall finish, garage door

National Register of Historic Places Continuation Sheet

View Park Historic District
Name of Property
Los Angeles County, CA
County and State
Name of multiple listing (if applicable)

Section number 7 Page 187

replaced, replacement windows, security door added, security window bars, carport added, driveway and entry veneered with tile.

1395, 4448 Presidio Dr Contributor

This is a one-story single-family residence constructed in 1947 in the Minimal Ranch style. It is clad with smooth stucco and flagstone, and capped with a composition shingle, cross gable-on-hip roof with a medium pitch. Roof features include exposed rafter tails. The property is generally flat and level and includes an integral two-car garage. Alterations include: security door added, security window bars.

1396. 4449 Presidio Dr Contributor

This is a one-story single-family residence constructed in 1961 in the Contemporary Ranch style. It is clad with smooth stucco, and capped with a composition shake, cross-hipped roof with a low pitch. Roof features include wide, boxed eaves. The property is moderately sloped and includes an integral two-car garage. Alterations include: incompatible roofing material, landscape/hardscape altered, security door added, security window bars.

1397. 4502 Presidio Dr Contributor

This is a one-story single-family residence constructed in 1947 in the Minimal Ranch style. It is clad with textured stucco and brick, and capped with a composition shingle, cross-hipped roof with a medium pitch. Roof features include open eaves. The property is moderately sloped and includes an integral two-car garage. Alterations include: garage door replaced, security window bars, some replacement windows, lattice wall added above garage.

1398, 4503 Presidio Dr Contributor

This is a one-story single-family residence constructed in 1947 in the Minimal Ranch style. It is clad with smooth stucco and wood vertical board, and capped with a composition shingle, side-gable roof with a medium pitch. The property is moderately sloped and includes an integral two-car garage. Alterations include: replacement windows, security window bars.

1399. 4510 Presidio Dr Contributor

This is a one-story single-family residence constructed in 1947 in the Minimal Ranch style. It is clad with textured stucco, and capped with a composition shingle, cross gable-on-hip roof with a medium pitch. Roof features include open eaves. The property is generally flat and level and includes an integral two-car garage. Alterations include: non-original door, security door added.

1400. 4518 Presidio Dr Contributor

This is a one-story single-family residence constructed in 1946 in the Minimal Traditional style. It is clad with textured stucco, wood clapboard and flagstone, and capped with a composition shingle, combination gable and hipped roof with a medium pitch. Roof features include open eaves. The property is generally flat and level and includes an integral two-car garage. Alterations include: garage door replaced, replacement windows, security door added, shutters removed.

1401. 4519 Presidio Dr Contributor

This is a one-story single-family residence constructed in 1950 in the Traditional Ranch style. It is clad with wood clapboard, wood vertical board and smooth stucco, and capped with a composition shingle, side-gable roof with a steep pitch. Roof features include a wall dormer, and scalloped bargeboards. The property is moderately sloped and includes an integral two-car garage. Alterations include: garage door replaced, non-original door.

1402. 4525 Presidio Dr Contributor

This is a one-story single-family residence constructed in 1950 in the Contemporary Ranch style. It is clad with

National Register of Historic Places Continuation Sheet

View Park Historic District
Name of Property
Los Angeles County, CA
County and State
Name of multiple listing (if applicable)

Section number ___7 Page _188

smooth stucco and brick, and capped with a composition shingle, gable-on-hip roof with a steep pitch. Roof features include boxed eaves. The property is moderately sloped and includes an integral two-car garage. Alterations include: no major alterations.

1403. 4526 Presidio Dr Contributor

This is a one-story single-family residence constructed in 1946 in the Minimal Ranch style. It is clad with textured stucco, and capped with a composition shingle, cross-hipped roof with a medium pitch. Roof features include exposed rafter tails. The property is generally flat and level and includes an integral two-car garage. Alterations include: garage door replaced, landscape/hardscape altered, security window bars.

1404. 4534 Presidio Dr Contributor

This is a one-story single-family residence constructed in 1946 in the Minimal Ranch style. It is clad with textured stucco and wood clapboard, and capped with a composition shingle, combination gable and hipped roof with a medium pitch. Roof features include wide, boxed eaves. The property is generally flat and level and includes an integral two-car garage. Alterations include: garage door replaced, security door added, security window bars.

1405. 4539 Presidio Dr Contributor

This is a two-story single-family residence constructed in 1949 in the Minimal Traditional style. It is clad with wood clapboard, smooth stucco and flagstone, and capped with a composition shingle, hipped roof with a medium pitch. Roof features include boxed eaves. The property is generally flat and level and includes an integral two-car garage. Alterations include: garage door replaced, security door added, security window bars.

1406, 4544 Presidio Dr Contributor

This is a one-story single-family residence constructed in 1946 in the Minimal Ranch style. It is clad with textured stucco, fieldstone and wood clapboard, and capped with a composition shingle, side-gable roof with a medium pitch. Roof features include open eaves. The property is generally flat and level and includes an integral two-car garage. Alterations include: garage door replaced, security window bars, some replacement windows.

1407, 4545 Presidio Dr Contributor

This is a one-story single-family residence constructed in 1949 in the Minimal Traditional style. It is clad with smooth stucco, wood vertical board and flagstone, and capped with a composition shingle, cross-hipped roof with a medium pitch. Roof features include boxed eaves. The property is on a sloped corner and includes an integral two-car garage. Alterations include: landscape/hardscape altered, non-original door.

1408. 4600 Presidio Dr Contributor

This is a one-story single-family residence constructed in 1956 in the Contemporary Ranch style. It is clad with textured stucco and fieldstone, and capped with a composition shingle, cross-hipped roof with a low pitch. Roof features include wide, boxed eaves, and fascia boards. The property is moderately sloped and includes an integral two-car garage. Alterations include: no major alterations.

1409. 4609 Presidio Dr Contributor

This is a two-story single-family residence constructed in 1947 in the Minimal Traditional style. It is clad with textured stucco and wood clapboard, and capped with a composition shingle, side-gable roof with a medium pitch. Roof features include exposed rafter tails. The property is on a sloped corner and includes an integral two-car garage. Alterations include: awning added, landscape/hardscape altered, replacement windows, security door added, security window bars, stucco over original wall finish.

1410. 4617 Presidio Dr Contributor

This is a one-story single-family residence constructed in 1948 in the Minimal Traditional style. It is clad with textured stucco, and capped with a composition shingle, cross-hipped roof with a medium pitch. Roof features

National Register of Historic Places Continuation Sheet

View Park Historic District
Name of Property
Los Angeles County, CA
County and State
Name of multiple listing (if applicable)

Section number ___7 Page _189

include exposed rafter tails. The property is moderately sloped and includes an integral two-car garage. Alterations include: replacement windows, security door added, security window bars.

1411. 4626 Presidio Dr

Non-Contributor

This property is a single-family residence built c2010s. It is a Non-Contributor to the View Park Historic District because it was constructed outside the period of significance.

1412. 4627 Presidio Dr Contributor

This is a two-story single-family residence constructed in 1948 in the Contemporary Ranch style. It is clad with wood clapboard and fieldstone, and capped with a composition shingle, side-gable roof with a low pitch. Roof features include wide, boxed eaves. The property is moderately sloped and includes an integral two-car garage. Alterations include: replacement windows, security window bars.

1413. 4637 Presidio Dr

Contributor

This is a one-story single-family residence constructed in 1948 in the Minimal Traditional style. It is clad with smooth stucco and wood vertical board, and capped with a composition shingle, cross-hipped roof with a medium pitch. Roof features include exposed rafter tails. The property is moderately sloped and includes an integral two-car garage. Alterations include: garage door replaced.

1414. 4647 Presidio Dr

Contributor

This is a one-story single-family residence constructed in 1947 in the Minimal Traditional style. It is clad with smooth stucco and flagstone, and capped with a composition shingle, cross-gable roof with a medium pitch. The property is moderately sloped and includes a detached two-car garage. Alterations include: replacement windows, security door added, windows resized.

1415. 4655 Presidio Dr

Contributor

This is a one-story single-family residence constructed in 1955 in the Minimal Ranch style. It is clad with smooth stucco, and capped with a composition shingle, cross-hipped roof with a low pitch. Roof features include wide, boxed eaves. The property is on a sloped corner and includes an integral three-car garage. Alterations include: replacement windows, security door added.

1416. 4701 Presidio Dr

Contributor

This is a one-story single-family residence constructed in 1952 in the Minimal Traditional style. It is clad with smooth stucco, flagstone and wood clapboard, and capped with a composition shingle, cross-hipped roof with a medium pitch. Roof features include boxed eaves. The property is on a sloped corner and includes an integral three-car garage. Alterations include: garage door replaced.

1417. 4715 Presidio Dr

Contributor

This is a one-story single-family residence constructed in 1956 in the Minimal Ranch style. It is clad with smooth stucco and flagstone, and capped with a composition shingle, hipped roof with a medium pitch. Roof features include boxed eaves. The property is on a sloped corner and includes an integral two-car garage. Alterations include: garage door replaced, replacement windows, security door added.

1418. 4812 Presidio Dr

Contributor

This is a one-story single-family residence constructed in 1939 in the Minimal Traditional style with French Revival elements. It is clad with smooth stucco and fieldstone, and capped with a composition shingle, cross-hipped roof with a medium pitch. Roof features include a tower. The property is moderately sloped and includes an integral two-car garage. Alterations include: garage door replaced, security door added, security window bars, some replacement windows.

National Register of Historic Places Continuation Sheet

View Park Historic District
Name of Property
Los Angeles County, CA
County and State
Name of multiple listing (if applicable)

Section number ___7 Page _190

1419. 4817 Presidio Dr

Non-Contributor

This property is a single-family residence built in 1938. It is a Non-Contributor to the View Park Historic District because it has been altered. Alterations include: addition to upper story, driveway gate added, landscape/hardscape altered, porch modified, replacement windows, stucco over original wall finish, carport added.

1420. 4823 Presidio Dr

Contributor

This is a one-story single-family residence constructed in 1941 in the Minimal Traditional style. It is clad with textured stucco, fieldstone and brick, and capped with a composition shake, cross-hipped roof with a medium pitch. The property is moderately sloped and includes an integral two-car garage. Alterations include: brick veneer over original wall finish, garage door replaced, landscape/hardscape altered, non-original door, some replacement windows.

1421. 4829 Presidio Dr

Non-Contributor

This property is a single-family residence built in 1941 in the Tudor Revival style. It is a Non-Contributor to the View Park Historic District because it has been altered. Alterations include: garage door replaced, some replacement windows, windows resized.

1422, 4830 Presidio Dr

Contributor

This is a one-story single-family residence constructed in 1948 in the Minimal Traditional style. It is clad with wood clapboard and brick, and capped with a composition shingle, cross-gable roof with a medium pitch. The property is on a sloped corner and includes an integral two-car garage. Alterations include: garage door replaced, non-original door, replacement windows.

1423. 4835 Presidio Dr

Contributor

This is a one-story single-family residence constructed in 1949 in the Minimal Traditional style. It is clad with textured stucco and wood channel drop siding, and capped with a composition shingle, cross-hipped roof with a low pitch. Roof features include open eaves. The property is moderately sloped and includes an integral two-car garage. Alterations include: garage door replaced, replacement windows.

1424. 4836 Presidio Dr

Contributor

This is a split level single-family residence constructed in 1949 in the Minimal Ranch style. It is clad with wood vertical board, flagstone and smooth stucco, and capped with a composition shake, cross-hipped roof with a medium pitch. The property is moderately sloped and includes an integral two-car garage. Alterations include: garage door replaced, some replacement windows, porch gated.

1425. 4839 Presidio Dr

Contributor

This is a one-story single-family residence constructed in 1948 in the Minimal Traditional style. It is clad with textured stucco, and capped with a composition shingle, cross-hipped roof with a low pitch. Roof features include open eaves. The property is moderately sloped and includes an integral two-car garage. Alterations include: garage door replaced, some replacement windows, screen door added, walkway and entry porch modified.

1426. 4842 Presidio Dr

Contributor

This is a one-story single-family residence constructed in 1939 in the French Revival style. It is clad with smooth stucco and brick, and capped with a composition shingle, cross-hipped roof with a steep pitch. Roof features include a dormer, and decorative roof vents. The property is generally flat and level and includes an integral two-car garage. Alterations include: landscape/hardscape altered, security door added, shutters added.

1427. 4847 Presidio Dr

Contributor

This is a one-story single-family residence constructed in 1950 in the Traditional Ranch style. It is clad with board

National Register of Historic Places Continuation Sheet

View Park Historic District
Name of Property
Los Angeles County, CA
County and State
Name of multiple listing (if applicable)

Section number ___7 Page _191

and batten, fieldstone and wood clapboard, and capped with a composition shingle, cross-gable roof with a medium pitch. Roof features include boxed eaves. The property is moderately sloped and includes an integral two-car garage. Alterations include: garage door replaced, security door added, security window bars, walkway and porch veneered with stone.

1428, 4848 Presidio Dr Contributor

This is a two-story single-family residence constructed in 1941 in the Minimal Traditional style. It is clad with textured stucco, and capped with a composition shingle, hipped roof with a low pitch. The property is generally flat and level and includes a detached two-car garage. Alterations include: awning added, driveway gate added, garage door replaced, non-original door, stucco over original wall finish, balcony railing added.

1429. 4853 Presidio Dr Contributor

This is a two-story single-family residence constructed in 1949 in the Minimal Ranch style with Contemporary Ranch elements. It is clad with wood channel drop siding and smooth stucco, and capped with a composition shingle, combination hipped and flat roof with a low and flat pitch. Roof features include wide eaves, and pierced roof. The property is moderately sloped and includes a detached two-car garage. Alterations include: garage door replaced, replacement windows, security door added, security window bars, solar panels added to roof, walkway and porch veneered.

1430. 4854 Presidio Dr Contributor

This is a one-story single-family residence constructed in 1941 in the Tudor Revival style. It is clad with smooth stucco and half timbering, and capped with a composition shingle, combination gable and hipped roof with a steep pitch. Roof features include scalloped bargeboards, and exposed rafter tails. The property is moderately sloped and includes an integral two-car garage. Alterations include: awning added, security window bars, some replacement windows.

1431. 4859 Presidio Dr Contributor

This is a one-story single-family residence constructed in 1941 in the Spanish Colonial Revival style. It is clad with textured stucco and flagstone, and capped with a clay tile, cross-hipped roof with a low pitch. Roof features include exposed rafter tails. The property is moderately sloped and includes a detached three-car garage and porte cochere. Alterations include: driveway gate added, security gate added to porch, some replacement windows, one garage bay converted.

1432. 4860 Presidio Dr Contributor

This is a one-story single-family residence constructed in 1941 in the Minimal Traditional style. It is clad with smooth stucco and brick, and capped with a clay tile, cross-hipped roof with a medium pitch. The property is generally flat and level and includes a detached two-car garage. Alterations include: awning added, entry floor tiled, garage door replaced, incompatible roofing material, landscape/hardscape altered, non-original door, security window bars, porch gate added.

1433. 4865 Presidio Dr Contributor

This is a two-story single-family residence constructed in 1941 in the American Colonial Revival style. It is clad with textured stucco and wood shingle, and capped with a composition shingle, side-gable roof with a medium pitch. Roof features include open eaves. The property is moderately sloped and includes an integral two-car garage. Alterations include: garage door replaced, non-original door.

1434. 4866 Presidio Dr Contributor

This is a two-story single-family residence constructed in 1940 in the Minimal Traditional style. It is clad with textured stucco, and capped with a composition shingle, cross-gable roof with a medium pitch. Roof features

National Register of Historic Places Continuation Sheet

View Park Historic District
Name of Property
Los Angeles County, CA
County and State
Name of multiple listing (if applicable)

Section number 7 Page 192

include boxed eaves. The property is generally flat and level and includes a detached two-car garage. Alterations include: driveway gate added, garage door replaced, security door added.

1435. 4871 Presidio Dr

Contributor

This is a one-story single-family residence constructed in 1952 in the Contemporary Ranch style. It is clad with wood vertical board and brick, and capped with a rolled asphalt, shed roof with a low pitch. Roof features include wide eaves, and canted fascia boards. The property is moderately sloped and includes an integral two-car garage. Alterations include: awnings added, garage door replaced.

1436, 4872 Presidio Dr

Non-Contributor

This property is a single-family residence built in 1940 in the Minimal Traditional style. It is a Non-Contributor to the View Park Historic District because it has been altered. Alterations include: brick veneer over original wall finish, garage door replaced, landscape/hardscape altered, non-original door, porch rail added, replacement windows, security door added, security window bars, front yard paved.

1437. 4877 Presidio Dr

Non-Contributor

This property is a single-family residence built in 1941. It is a Non-Contributor to the View Park Historic District because it has been altered. Alterations include: completely altered from its original appearance.

1438. 4878 Presidio Dr

Contributor

This is a two-story single-family residence constructed in 1939 in the American Colonial Revival Ranch style. It is clad with smooth stucco and brick, and capped with a composition shingle, combination gable and hipped roof with a steep pitch. Roof features include a decorative roof vent. The property is generally flat and level and includes an integral two-car garage. Alterations include: non-original door, skylights added, some replacement windows, shutters added, window surrounds altered.

1439. 4883 Presidio Dr

Contributor

This is a one-story single-family residence constructed in 1941 in the American Colonial Revival Ranch style. It is clad with wood clapboard, brick and textured stucco, and capped with a composition shingle, side-gable roof with a medium pitch. Roof features include dormers, and a wall dormer. The property is moderately sloped and includes a detached two-car garage. Alterations include: garage door replaced, non-original door, some replacement windows.

1440. 4884 Presidio Dr

Contributor

This is a one-story single-family residence constructed in 1950 in the Minimal Traditional style. It is clad with wood channel drop siding and flagstone, and capped with a composition shingle, cross-hipped roof with a medium pitch. The property is on a corner and includes an integral two-car garage. Alterations include: garage door replaced, security door added.

1441. 4889 Presidio Dr

Contributor

This is a one-story single-family residence constructed in 1941 in the Minimal Traditional style with French Revival elements. It is clad with textured stucco and flagstone, and capped with a composition shingle, cross-hipped roof with a medium pitch. Roof features include exposed rafter tails. The property is moderately sloped and includes a detached two-car garage. Alterations include: security door added.

1442. 4903 Presidio Dr

Non-Contributor

This property is a single-family residence built in 1942 in the Minimal Traditional style. It is a Non-Contributor to the View Park Historic District because it has been altered. Alterations include: garage door replaced, non-original door, replacement windows, window surrounds modified.

National Register of Historic Places Continuation Sheet

View Park Historic District
Name of Property
Los Angeles County, CA
County and State
Name of multiple listing (if applicable)

Section number 7 Page 193

1443. 4904 Presidio Dr

Contributor

This is a one-story single-family residence constructed in 1949 in the Minimal Traditional style. It is clad with wood channel drop siding, flagstone and smooth stucco, and capped with a composition shingle, cross-hipped roof with a low pitch. Roof features include boxed eaves. The property is on a corner and includes a detached two-car garage. Alterations include: garage door replaced, security door added, some replacement windows.

1444. 4909 Presidio Dr

Non-Contributor

This property is a single-family residence built in 1941. It is a Non-Contributor to the View Park Historic District because it has been altered. Alterations include: completely altered from its original appearance.

1445. 4910 Presidio Dr

Non-Contributor

This property is a single-family residence built in 1939. It is a Non-Contributor to the View Park Historic District because it has been altered. Alterations include: completely altered from its original appearance.

1446. 4913 Presidio Dr

Contributor

This is a one-and-a-half-story single-family residence constructed in 1938 in the Minimal Traditional style. It is clad with textured stucco, wood vertical board, flagstone, and wood channel drop siding, and capped with a composition shingle, cross-gable roof with a medium pitch. Roof features include exposed rafter tails. The property is moderately sloped and includes an integral two-car garage. Alterations include: porch rail added.

1447. 4918 Presidio Dr

Contributor

This is a one-story single-family residence constructed in 1939 in the Minimal Traditional style. It is clad with wood clapboard, fieldstone and smooth stucco, and capped with a composition shingle, cross-hipped roof with a medium pitch. Roof features include wide fascia boards, and boxed eaves. The property is moderately sloped and includes an integral two-car garage. Alterations include: driveway expanded, garage door replaced, non-original door, replacement windows.

1448. 4921 Presidio Dr

Contributor

This is a one-story single-family residence constructed in 1949 in the Minimal Ranch style. It is clad with textured stucco and flagstone, and capped with a composition shingle, cross-hipped roof with a medium pitch. Roof features include open eaves. The property is moderately sloped and includes an integral two-car garage. Alterations include: garage door replaced, replacement windows.

1449. 4924 Presidio Dr

Non-Contributor

This property is a single-family residence built in 1940. It is a Non-Contributor to the View Park Historic District because it has been altered. Alterations include: completely altered from its original appearance.

1450. 4927 Presidio Dr

Contributor

This is a one-story single-family residence constructed in 1947 in the Minimal Traditional style. It is clad with wood clapboard, textured stucco and flagstone, and capped with a composition shingle, side-gable roof with a medium

pitch. Roof features include open and boxed eaves, and decorative roof vents. The property is moderately sloped and includes a detached two-car garage. Alterations include: replacement windows, security door added.

1451. 4930 Presidio Dr

Non-Contributor

This property is a single-family residence built in 1940 in the Spanish Colonial Revival style. It is a Non-Contributor to the View Park Historic District because it has been altered. Alterations include: decorative elements added, garage door replaced, non-original door, replacement windows.

National Register of Historic Places Continuation Sheet

View Park Historic District
Name of Property
Los Angeles County, CA
County and State
Name of multiple listing (if applicable)

Section number ___7 Page _194

1452, 4933 Presidio Dr

Contributor

This is a one-story single-family residence constructed in 1949 in the Minimal Traditional style. It is clad with smooth stucco, wood clapboard and vinyl siding, and capped with a composition shingle, combination roof with a medium and low pitch. Roof features include exposed rafter tails. The property is moderately sloped and includes an integral two-car garage and carport. Alterations include: driveway gate added, non-original door, addition over garage dating to period of significance.

1453. 4936 Presidio Dr

Contributor

This is a one-story single-family residence constructed in 1938 in the Spanish Colonial Revival style. It is clad with textured stucco, and capped with a clay tile, combination side-gable and flat roof with a medium and flat pitch. The property is moderately sloped and includes a detached two-car garage. Alterations include: garage door replaced, security door added, security window bars, some replacement windows.

1454, 4941 Presidio Dr

Contributor

This is a one-story single-family residence constructed in 1951 in the Minimal Traditional style. It is clad with textured stucco and brick, and capped with a composition shingle, cross-hipped roof with a medium pitch. Roof features include open eaves. The property is moderately sloped and includes an integral two-car garage. Alterations include: garage door replaced, replacement windows, security door added, skylight added.

1455, 4944 Presidio Dr

Contributor

This is a one-story single-family residence constructed in 1940 in the Minimal Traditional style. It is clad with smooth stucco, wood channel drop siding and brick, and capped with a composition shingle, cross-hipped roof with a medium pitch. The property is moderately sloped and includes an integral two-car garage. Alterations include: garage door replaced, landscape/hardscape altered, non-original door, some replacement windows, balustrade removed from second story porch.

1456. 4952 Presidio Dr

Contributor

This is a two-story single-family residence constructed in 1948 in the American Colonial Revival style. It is clad with smooth stucco and wood clapboard, and capped with a composition shingle, side-gable roof with a medium pitch. Roof features include boxed eaves. The property is on a sloped corner and includes a detached two-car garage. Alterations include: garage door replaced, some replacement windows, detached dwelling unit at rear of garage.

1457. 5001 Presidio Dr

Contributor

This is a one-story single-family residence constructed in 1938 in the Minimal Traditional style. It is clad with textured stucco, brick and wood channel drop siding, and capped with a composition shingle, cross-hipped roof with a medium pitch. Roof features include boxed eaves. The property is on a sloped corner and includes an integral two-car garage. Alterations include: garage door replaced, replacement windows, security door added, texture coating over original wall finish.

1458. 5011 Presidio Dr

Contributor

This is a one-story single-family residence constructed in 1938 in the Minimal Traditional style. It is clad with wood channel drop siding, textured stucco and flagstone, and capped with a composition shingle, combination gable and hipped roof with a medium pitch. Roof features include boxed eaves. The property is moderately sloped and includes an integral two-car garage. Alterations include: garage door replaced, some replacement windows.

1459. 5023 Presidio Dr

Contributor

This is a one-story single-family residence constructed in 1938 in the Minimal Traditional style. It is clad with smooth stucco, wood clapboard and flagstone, and capped with a composition shingle, cross-hipped roof with a

National Register of Historic Places Continuation Sheet

View Park Historic District
Name of Property
Los Angeles County, CA
County and State
Name of multiple listing (if applicable)

Section number ___7 Page _195_

medium pitch. Roof features include exposed rafter tails. The property is on a sloped corner and includes an integral two-car garage. Alterations include: garage door replaced, some replacement windows.

1460. 5024 Presidio Dr Contributor

This is a one-story single-family residence constructed in 1939 in the Minimal Traditional style. It is clad with smooth stucco and wood channel drop siding, and capped with a composition shingle, cross-hipped roof with a medium pitch. Roof features include a cupola, and exposed rafter tails. The property is on a sloped corner and includes an integral one-car garage. Alterations include: security door added, some replacement windows.

1461. 5100 Presidio Dr Contributor

This is a one-story single-family residence constructed in 1940 in the Minimal Traditional style. It is clad with textured stucco, wood clapboard and wood vertical board, and capped with a composition shingle, cross gable-on-hip roof with a medium pitch. Roof features include exposed rafter tails. The property is on a sloped corner and includes an integral two-car garage. Alterations include: garage door replaced.

1462. 5101 Presidio Dr Contributor

This is a one-story single-family residence constructed in 1950 in the Contemporary Ranch style. It is clad with smooth stucco and board and batten, and capped with a rolled asphalt, front-gable roof with a low pitch. Roof features include open eaves. The property is on a sloped corner and includes a detached two-car garage. Alterations include: garage door replaced.

1463. 5104 Presidio Dr Contributor

This is a two-story single-family residence constructed in 1940 in the Minimal Traditional style. It is clad with textured stucco, wood shingle and wood clapboard, and capped with a composition shingle, combination sidegable and shed roof with a medium pitch. The property is moderately sloped and includes an integral two-car garage. Alterations include: replacement windows, security door added.

1464. 5111 Presidio Dr Contributor

This is a one-and-a-half-story single-family residence constructed in 1951 in the Minimal Traditional style. It is clad with textured stucco and flagstone, and capped with a composition shingle, cross-hipped roof with a medium pitch. Roof features include boxed eaves. The property is moderately sloped and includes an integral two-car garage. Alterations include: garage door replaced, security door added, security window bars.

National Register of Historic Places Continuation Sheet

View Park Historic District
Name of Property
Los Angeles County, CA
County and State
Name of multiple listing (if applicable)

Section number ___7 Page _196

South Mullen Avenue

1465. 4411 S Mullen Ave

Contributor

This is a one-story single-family residence constructed in 1942 in the Minimal Traditional style. It is clad with wood channel drop siding, textured stucco and fieldstone, and capped with a composition shingle, cross-hipped roof with a low pitch. Roof features include boxed eaves. The property is moderately sloped and includes an integral two-car garage. Alterations include: garage door replaced.

1466. 4417 S Mullen Ave

Contributor

This is a one-story single-family residence constructed in 1941 in the Minimal Traditional style. It is clad with textured stucco and brick, and capped with a composition shingle, hipped roof with a steep pitch. The property is moderately sloped and includes an integral two-car garage. Alterations include: non-original door.

1467, 418 S Mullen Ave

Contributor

This is a two-story single-family residence constructed in 1939 in the Minimal Traditional style. It is clad with brick, smooth stucco and wood channel drop siding, and capped with a composition shingle, cross-hipped roof with a low pitch. Roof features include exposed rafter tails. The property is moderately sloped and includes an integral two-car garage. Alterations include: garage door replaced, security door added, security window bars.

1468. 4422 S Mullen Ave

Non-Contributor

This property is a single-family residence built in 1940. It is a Non-Contributor to the View Park Historic District because it has been altered. Alterations include: completely altered from its original appearance.

1469. 4425 S Mullen Ave

Contributor

This is a one-story single-family residence constructed in 1940 in the Minimal Traditional style. It is clad with textured stucco, wood channel drop siding and brick, and capped with a composition shingle, cross-hipped roof with a medium pitch. Roof features include boxed eaves. The property is moderately sloped and includes an integral two-car garage. Alterations include: brick veneer over original wall finish, garage door replaced, landscape/hardscape altered, non-original door, replacement windows.

1470. 4430 S Mullen Ave

Contributor

This is a one-story single-family residence constructed in 1934 in the Minimal Traditional style. It is clad with smooth stucco and wood vertical board, and capped with a composition shingle, cross-hipped roof with a medium pitch. Roof features include exposed rafter tails. The property is moderately sloped and includes an integral two-car garage. Alterations include: garage door replaced, security window bars.

1471. 4433 S Mullen Ave

Non-Contributor

This property is a single-family residence built in 1940 in the Minimal Traditional style. It is a Non-Contributor to the View Park Historic District because it has been altered. Alterations include: addition to rear, garage door replaced, landscape/hardscape altered, non-original door, replacement windows, stucco over original wall finish, entry veneered with stone.

1472, 4436 S Mullen Ave

Contributor

This is a one-story single-family residence constructed in 1949 in the Minimal Traditional style. It is clad with textured stucco and wood clapboard, and capped with a composition shingle, cross-hipped roof with a medium pitch. Roof features include boxed eaves. The property is moderately sloped and includes an integral two-car garage. Alterations include: garage door replaced, porch rail added, some replacement windows.

National Register of Historic Places Continuation Sheet

View Park Historic District
Name of Property
Los Angeles County, CA
County and State
Name of multiple listing (if applicable)

Section number <u>7</u> Page <u>197</u>

This property is a single-family residence built in 1937. It is a Non-Contributor to the View Park Historic District because it has been altered. Alterations include: completely altered from its original appearance.

1474. 4445 S Mullen Ave Non-Contributor

This property is a single-family residence built in 1940. It is a Non-Contributor to the View Park Historic District because it has been altered. Alterations include: completely altered from its original appearance.

1475. 4501 S Mullen Ave Contributor

This is a two-story single-family residence constructed in 1928 in the Spanish Colonial Revival style. It is clad with textured stucco and fieldstone, and capped with a clay tile, combination roof with a low pitch. Roof features include exposed rafter tails. The property is moderately sloped and includes an integral two-car garage. Alterations include: garage door replaced, landscape/hardscape altered, non-original door, non-original secondary door, some replacement windows, stone veneer over original wall finish, stucco over original wall finish.

1476. 4506 S Mullen Ave Contributor

This is a two-story single-family residence constructed in 1935 in the Monterey Revival style. It is clad with textured stucco, wood channel drop siding and wood vertical board, and capped with a composition shingle, side-gable roof with a medium pitch. Roof features include exposed rafter tails. The property is moderately sloped and includes a detached two-car garage. Alterations include: garage door replaced.

1477. 4510 S Mullen Ave Contributor

This is a one-story single-family residence constructed in 1949 in the Contemporary Ranch style. It is clad with smooth stucco and wood clapboard, and capped with a rock surface, hipped roof with a low pitch. Roof features include wide, boxed eaves. The property is moderately sloped and includes an integral one-car garage and carport. Alterations include: no major alterations.

1478. 4511 S Mullen Ave Contributor

This is a one-story single-family residence constructed in 1938 in the Minimal Traditional style with Streamline Moderne elements. It is clad with textured stucco, fieldstone and wood channel drop siding, and capped with a composition shingle, cross-hipped and flat roof with a medium and flat pitch. The property is moderately sloped and includes an integral two-car garage. Alterations include: garage door replaced, replacement windows, stucco over original wall finish.

1479. 4516 S Mullen Ave Contributor

This is a one-story single-family residence constructed in 1939 in the Minimal Traditional style with Spanish Colonial Revival elements. It is clad with smooth stucco and wood clapboard, and capped with a composition shingle, combination gable and hipped roof with a medium pitch. The property is moderately sloped and includes an integral two-car garage. Alterations include: landscape/hardscape altered, security door added, security window bars.

1480. 4517 S Mullen Ave Non-Contributor

This property is a single-family residence built in 1940 in the American Colonial Revival style. It is a Non-Contributor to the View Park Historic District because it has been altered. Alterations include: garage door replaced, non-original door, replacement windows, stucco over original wall finish.

1481. 4522 S Mullen Ave Contributor

This is a one-story single-family residence constructed in 1951 in the Minimal Ranch style. It is clad with smooth stucco and wood channel drop siding, and capped with a composition shingle, cross-hipped roof with a low pitch. Roof features include boxed eaves. The property is moderately sloped and includes an integral two-car garage. Alterations include: garage door replaced, security door added.

OMB No. 1024-0018

United States Department of the Interior National Park Service

National Register of Historic Places Continuation Sheet

View Park Historic District
Name of Property
Los Angeles County, CA
County and State
Name of multiple listing (if applicable)

Section number <u>7</u> Page <u>198</u>

1482. 4525 S Mullen Ave Contributor

This is a two-story single-family residence constructed in 1938 in the American Colonial Revival style. It is clad with textured stucco, wood clapboard and brick, and capped with a composition shingle, hipped roof with a low pitch. Roof features include exposed rafter tails, and wall dormers. The property is moderately sloped and includes an integral two-car garage. Alterations include: garage door replaced, non-original door, some replacement windows.

1483. 4528 S Mullen Ave Contributor

This is a one-story single-family residence constructed in 1939 in the Minimal Traditional style. It is clad with smooth stucco and wood channel drop siding, and capped with a composition shingle, combination gable and hipped roof with a medium pitch. Roof features include open eaves. The property is moderately sloped and includes an integral two-car garage. Alterations include: awning added, garage door replaced.

1484. 4531 S Mullen Ave Contributor

This is a one-story single-family residence constructed in 1947 in the Minimal Traditional style. It is clad with smooth stucco and brick, and capped with a composition shingle, cross-hipped roof with a low pitch. Roof features include exposed rafter tails. The property is moderately sloped and includes an integral two-car garage. Alterations include: some replacement windows.

1485. 4536 S Mullen Ave Contributor

This is a one-story single-family residence constructed in 1937 in the Minimal Traditional style. It is clad with textured stucco and wood clapboard, and capped with a composition shingle, combination gable and hipped roof with a medium pitch. Roof features include a decorative roof vent, and exposed rafter tails. The property is moderately sloped and includes an integral two-car garage. Alterations include: driveway veneered.

1486. 4541 S Mullen Ave Contributor

This is a one-story single-family residence constructed in 1937 in the Minimal Traditional style. It is clad with wood clapboard, textured stucco and wood vertical board, and capped with a composition shingle, combination sidegable and shed roof with a medium pitch. Roof features include exposed rafter tails. The property is moderately sloped and includes an integral two-car garage. Alterations include: garage door replaced, replacement windows.

1487. 4544 S Mullen Ave Contributor

This is a one-story single-family residence constructed in 1937 in the Minimal Traditional style. It is clad with smooth stucco, wood clapboard and wood vertical board, and capped with a composition shingle, cross-hipped roof with a low pitch. Roof features include boxed eaves. The property is moderately sloped and includes an integral two-car garage. Alterations include: garage door replaced, landscape/hardscape altered, some replacement windows.

1488. 4547 S Mullen Ave Contributor

This is a one-story single-family residence constructed in 1938 in the Spanish Colonial Revival style. It is clad with smooth stucco, and capped with a clay tile, combination roof with a low pitch. Roof features include exposed rafter tails, and a tower. The property is moderately sloped and includes an integral one-car garage. Alterations include: porte cochere converted to garage.

1489. 4550 S Mullen Ave Contributor

This is a one-story single-family residence constructed in 1952 in the Traditional Ranch style. It is clad with board and batten and wood clapboard, and capped with a composition shingle, cross-gable roof with a medium pitch. Roof features include exposed rafter tails. The property is moderately sloped and includes an integral two-car

National Register of Historic Places Continuation Sheet

View Park Historic District
Name of Property
Los Angeles County, CA
County and State
Name of multiple listing (if applicable)

Section number 7 Page 199

garage. Alterations include: garage door replaced, replacement windows.

1490. 4557 S Mullen Ave

Non-Contributor

This property is a single-family residence built in 1936. It is a Non-Contributor to the View Park Historic District because it has been altered. Alterations include: completely altered from its original appearance.

1491. 4560 S Mullen Ave Contributor

This is a one-story single-family residence constructed in 1937 in the Traditional Ranch style. It is clad with textured stucco, wood clapboard and brick, and capped with a composition shake, cross-hipped roof with a medium pitch. Roof features include a decorative vent. The property is generally flat and level and includes an integral two-car garage. Alterations include: awning added, garage door replaced, security door added, security window bars.

1492. 4563 S Mullen Ave Contributor

This is a one-story single-family residence constructed in 1937 in the Traditional Ranch style. It is clad with smooth stucco, wood vertical board and wood clapboard, and capped with a composition shingle, cross-hipped roof with a medium pitch. Roof features include exposed rafter tails. The property is on a steeply sloped corner and includes an integral two-car garage. Alterations include: shutters removed.

1493. 4570 S Mullen Ave Contributor

This is a one-story single-family residence constructed in 1936 in the Tudor Revival style with Traditional Ranch elements. It is clad with smooth stucco, half timbering and wood channel drop siding, and capped with a composition shingle, combination gable and hipped roof with a steep pitch. Roof features include a tower, flared eaves; an eyebrow dormer; a dovecote, and exposed rafter tails. The property is on a corner and includes an integral two-car garage. Alterations include: awning added, some replacement windows.

1494. 4611 S Mullen Ave Contributor

This is a one-story single-family residence constructed in 1930 in the Spanish Colonial Revival style. It is clad with smooth stucco, and capped with a clay tile, combination roof with a medium pitch. Roof features include exposed rafter tails, and a tower. The property is moderately sloped and includes a detached garage. Alterations include: driveway gate added.

1495. 4616 S Mullen Ave Contributor

This property contains Monteith Park, a neighborhood park developed circa 1925. The park occupies a triangular parcel and comprises expansive lawns and irregularly spaced trees. Of note is a mature Morton Bay fig tree, near the northeast boundary of the park. The park contains permanent and movable furniture, such as benches, tables and chairs.

1496. 4617 S Mullen Ave Contributor

This is a two-story single-family residence constructed in 1932 in the Spanish Colonial Revival style. It is clad with smooth stucco, and capped with a clay tile, cross-gable roof with a medium pitch. Roof features include exposed rafter tails. The property is moderately sloped and includes a detached two-car garage and porte cochere. Alterations include: driveway gate added, garage door replaced.

1497. 4621 S Mullen Ave Contributor

This is a two-story single-family residence constructed in 1936 in the Monterey Revival style. It is clad with textured stucco and wood clapboard, and capped with a composition shingle, side-gable roof with a low pitch. Roof features include exposed rafter tails. The property is moderately sloped and includes an integral two-car garage. Alterations include: garage door replaced, non-original door, porch rail added, some replacement windows.

National Register of Historic Places Continuation Sheet

View Park Historic District
Name of Property
Los Angeles County, CA
County and State
Name of multiple listing (if applicable)

Section number ___7 Page _200

1498. 4631 S Mullen Ave

Contributor

This is a two-story single-family residence constructed in 1933 in the Tudor Revival style. It is clad with textured stucco, half timbering and brick, and capped with a composition shingle, cross-gable roof with a steep pitch. Roof features include flared eaves, exposed rafter tails, and bargeboards. The property is on a steeply sloped corner and includes a detached two-car garage. Alterations include: no major alterations.

1499. 4702 S Mullen Ave

Contributor

This is a one-story single-family residence constructed in 1948 in the Minimal Ranch style. It is clad with smooth stucco, wood channel drop siding and brick, and capped with a composition shingle, side-gable roof with a medium pitch. Roof features include boxed eaves. The property is generally flat and level and includes an integral two-car garage. Alterations include: garage door replaced, security door added, security window bars, walkway railing added.

1500. 4703 S Mullen Ave

Contributor

This is a two-story single-family residence constructed in 1940 in the Spanish Colonial Revival style. It is clad with textured stucco, and capped with a clay tile, cross-hipped and shed roof with a low pitch. Roof features include exposed rafter tails. The property is on a sloped corner and includes an integral two-car garage. Alterations include: garage door replaced, non-original door, perimeter fence added, replacement windows.

1501. 4710 S Mullen Ave

Contributor

This is a split level single-family residence constructed in 1950 in the Minimal Ranch style with Spanish Colonial Revival elements. It is clad with smooth stucco, and capped with a clay tile, cross-hipped roof with a low pitch. Roof features include boxed eaves. The property is moderately sloped and includes an integral two-car garage. Alterations include: entry steps tiled, garage door replaced, security door added, security window bars.

1502. 4711 S Mullen Ave

Contributor

This is a one-story single-family residence constructed in 1934 in the Spanish Colonial Revival style. It is clad with textured stucco, and capped with a clay tile, cross-gable roof with a low pitch. Roof features include scalloped bargeboards, and exposed rafter tails. The property is generally flat and level and includes a detached two-car garage. Alterations include: garage door replaced, security door added, security window bars, some replacement windows, stucco over original wall finish.

1503. 4718 S Mullen Ave

Contributor

This is a split level single-family residence constructed in 1947 in the Minimal Traditional style. It is clad with wood clapboard, and capped with a composition shingle, cross-hipped roof with a medium pitch. Roof features include exposed rafter tails. The property is moderately sloped and includes an integral two-car garage. Alterations include: entry steps veneered with brick, garage door replaced, driveway clad with pavers.

1504. 4719 S Mullen Ave

Contributor

This is a one-story single-family residence constructed in 1932 in the Spanish Colonial Revival style. It is clad with smooth stucco, and capped with a clay tile, combination roof with a medium pitch. Roof features include exposed

rafter tails. The property is generally flat and level and includes a detached two-car garage. Alterations include: security door added, some replacement windows.

1505. 4724 S Mullen Ave

Contributor

This is a one-story single-family residence constructed in 1947 in the Minimal Traditional style. It is clad with smooth stucco, and capped with a composition shingle, cross-hipped roof with a medium pitch. Roof features include open eaves. The property is generally flat and level and includes an integral two-car garage. Alterations

National Register of Historic Places Continuation Sheet

View Park Historic District
Name of Property
Los Angeles County, CA
County and State
Name of multiple listing (if applicable)

Section number ___7 Page _201_

include: security door added.

1506. 4732 S Mullen Ave

Contributor

This is a one-story single-family residence constructed in 1948 in the Minimal Traditional style. It is clad with smooth stucco, and capped with a composition shingle, hipped roof with a medium pitch. Roof features include open eaves. The property is generally flat and level and includes an integral two-car garage. Alterations include: landscape/hardscape altered, non-original door.

1507. 4733 S Mullen Ave

Non-Contributor

This property is a single-family residence built in 1938. It is a Non-Contributor to the View Park Historic District because it has been altered. Alterations include: completely altered from its original appearance.

1508, 4736 S Mullen Ave

Contributor

This is a one-story single-family residence constructed in 1948 in the Minimal Traditional style. It is clad with textured stucco, wood channel drop siding and brick, and capped with a composition shingle, cross-gable roof with a medium pitch. The property is moderately sloped and includes an integral two-car garage. Alterations include: garage door replaced, replacement windows, stucco over original wall finish.

1509. 4740 S Mullen Ave

Non-Contributor

This property is a single-family residence built in 1937 in the Minimal Traditional style. It is a Non-Contributor to the View Park Historic District because it has been altered. Alterations include: driveway gate added, garage door replaced, landscape/hardscape altered, non-original door, porch modified, replacement windows, entry floor and steps veneered with brick.

1510, 4805 S Mullen Ave

Non-Contributor

This property is a single-family residence built in 1938. It is a Non-Contributor to the View Park Historic District because it has been altered. Alterations include: garage door replaced, landscape/hardscape altered, non-original door, perimeter fence added, replacement windows, security door added, security window bars, stone veneer over original wall finish, stucco over original wall finish.

1511. 4812 S Mullen Ave

Contributor

This is a one-story single-family residence constructed in 1931 in the Spanish Colonial Revival style. It is clad with textured stucco, and capped with a clay tile, cross-gable roof with a low pitch. Roof features include exposed purlins and rafter tails, and a tower. The property is on a sloped corner and includes an integral two-car garage. Alterations include: some replacement windows, stucco over original wall finish.

National Register of Historic Places Continuation Sheet

View Park Historic District
Name of Property
Los Angeles County, CA
County and State
Name of multiple listing (if applicable)

Section number ___7 Page _202

South Verdun Ave

1512. 4812 S Verdun Ave

Non-Contributor

This property is a single-family residence built in 1962 in the Contemporary Ranch style. It is a Non-Contributor to the View Park Historic District because it has been altered. Alterations include: addition to upper story, garage door replaced, non-original door, replacement windows, security gate added to porch, security window bars, windows filled in.

1513. 4900 S Verdun Ave

Non-Contributor

This property is a public utility site built in 1940. It is a Non-Contributor to the View Park Historic District because it is a public utility property.

1514, 4906 S Verdun Ave

Contributor

This is a one-story single-family residence constructed in 1965 in the Contemporary Ranch style. It is clad with smooth stucco and fieldstone, and capped with a composition shingle, cross-hipped roof with a medium pitch. Roof features include wide, boxed eaves. The property is moderately sloped and includes an integral three-car garage. Alterations include: security gate added to porch, courtyard enclosure possibly an alteration.

1515. 4914 S Verdun Ave

Contributor

This is a one-story single-family residence constructed in 1962 in the Mid-Century Modern style. It is clad with pecky cedar vertical board, fieldstone and smooth stucco, and capped with a rolled asphalt, flat roof with a flat pitch. Roof features include a pierced roof, boxed eaves, and fascia boards. The property is moderately sloped and includes an integral three-car garage. Alterations include: no major alterations.

1516. 4915 S Verdun Ave

Contributor

This is a one-story single-family residence constructed in 1960 in the Contemporary Ranch style. It is clad with smooth stucco and fieldstone, and capped with a composition shingle, hipped roof with a low pitch. Roof features include wide, boxed eaves. The property is moderately sloped and includes an integral two-car garage. Alterations include: garage door replaced, non-original doors, replacement windows, security gate added to porch.

1517. 4922 S Verdun Ave

Contributor

This is a one-story single-family residence constructed in 1959 in the Contemporary Ranch style. It is clad with smooth stucco and fieldstone, and capped with a composition shingle, cross-hipped roof with a medium pitch. Roof features include wide, boxed eaves, and canted fascia boards. The property is moderately sloped and includes an integral two-car garage. Alterations include: driveway expanded, garage door replaced, non-original door, replacement windows, security gate added to porch.

1518. 4925 S Verdun Ave

Non-Contributor

This property is a single-family residence built in 1960. It is a Non-Contributor to the View Park Historic District because it has been altered. Alterations include: addition to upper story, garage door replaced, some replacement windows.

1519. 4930 S Verdun Ave

Non-Contributor

This property is a single-family residence built in 1972. It is a Non-Contributor to the View Park Historic District because it was constructed outside the period of significance.

1520. 4935 S Verdun Ave

Contributor

This is a one-story single-family residence constructed in 1963 in the Contemporary Ranch style. It is clad with smooth stucco and fieldstone, and capped with a composition shingle, cross-hipped roof with a low pitch. Roof features include wide, boxed eaves. The property is steeply sloped and includes an integral two-car garage.

National Register of Historic Places Continuation Sheet

View Park Historic District
Name of Property
Los Angeles County, CA
County and State
Name of multiple listing (if applicable)

Section number ___7 Page _203

Alterations include: garage door replaced, security gate added to porch, some replacement windows.

Contributor

1521. 4940 S Verdun Ave

This is a one-story single-family residence constructed in 1963 in the Contemporary Ranch style. It is clad with wood vertical board and flagstone, and capped with a composition shingle, cross-hipped roof with a low pitch. Roof features include wide, open eaves. The property is moderately sloped and includes an integral two-car garage. Alterations include: landscape/hardscape altered, security gate added to porch, security window bars, driveway replaced with pavers.

1522, 4943 S Verdun Ave Contributor

This is a one-and-a-half-story single-family residence constructed in 1963 in the Contemporary Ranch style. It is clad with textured stucco, wood vertical board and fieldstone, and capped with a rolled asphalt, flat roof with a flat pitch. Roof features include wide, boxed eaves. The property is steeply sloped and includes an integral two-car garage. Alterations include: security gate added to porch, security window bars.

1523. 4946 S Verdun Ave Contributor

This is a one-story single-family residence constructed in 1962 in the Contemporary Ranch style. It is clad with smooth stucco and fieldstone, and capped with a composition shingle, combination gable and hipped roof with a low pitch. Roof features include wide, boxed eaves, and exposed beams. The property is steeply sloped and includes an integral two-car garage. Alterations include: garage door replaced, security gate added to porch, security window bars, retaining wall added.

1524, 4949 S Verdun Ave Contributor

This is a one-story single-family residence constructed in 1963 in the Contemporary Ranch style. It is clad with smooth stucco and fieldstone, and capped with a composition shake, cross-hipped roof with a low pitch. Roof features include wide, boxed eaves. The property is steeply sloped and includes an integral two-car garage. Alterations include: garage door replaced, landscape/hardscape altered, security door added, security window bars.

1525. 4952 S Verdun Ave Contributor

This is a tri-level single-family residence constructed in 1963 in the Contemporary Ranch style. It is clad with smooth stucco, fieldstone and wood clapboard, and capped with a composition shingle, cross-gable roof with a medium pitch. Roof features include exposed purlins, and boxed eaves. The property is moderately sloped and includes an integral two-car garage. Alterations include: driveway expanded, garage door replaced, landscape/hardscape altered, replacement windows, security door added.

1526. 4961 S Verdun Ave Contributor

This is a one-story single-family residence constructed in 1971 in the Contemporary Ranch style. It is clad with smooth stucco and brick, and capped with a rolled asphalt, flat roof with a flat pitch. The property is moderately sloped and includes an integral two-car garage. Alterations include: garage door replaced.

1527. 4962 S Verdun Ave Contributor

This is a one-and-a-half-story single-family residence constructed in 1966 in the Contemporary Ranch style. It is clad with smooth stucco and fieldstone, and capped with a composition shake, cross-hipped roof with a low pitch. Roof features include wide, boxed eaves. The property is moderately sloped and includes an integral three-car garage. Alterations include: security gate added to porch.

1528. 4965 S Verdun Ave Contributor

This is a split level single-family residence constructed in 1963 in the Contemporary Ranch style. It is clad with smooth stucco and fieldstone, and capped with a composition shingle, combination gable and hipped roof with a

National Register of Historic Places Continuation Sheet

View Park Historic District
Name of Property
Los Angeles County, CA
County and State
Name of multiple listing (if applicable)

	Section	number	7	Page	204
--	---------	--------	---	------	-----

medium pitch. Roof features include wide, boxed eaves. The property is on a steeply sloped corner and includes an integral three-car garage. Alterations include: garage door replaced, security door added.

1529. 4968 S Verdun Ave Non-Contributor

This property is a single-family residence built in 1971. It is a Non-Contributor to the View Park Historic District because it was constructed outside the period of significance.

National Register of Historic Places Continuation Sheet

View Park Historic District
Name of Property
Los Angeles County, CA
County and State
Name of multiple listing (if applicable)

Section number ___7 Page _205

South Victoria Avenue

1530. 4101 S Victoria Ave

Contributor

This is a one-story single-family residence constructed in 1938 in the Minimal Traditional style. It is clad with textured stucco, wood channel drop siding, wood vertical board, and flagstone, and capped with a composition shingle, cross-hipped roof with a medium pitch. Roof features include boxed eaves, and a decorative roof vent. The property is on a corner and includes a detached two-car garage. Alterations include: some replacement windows, gate added to breezeway.

1531. 4114 S Victoria Ave

Contributor

This is a two-story multi-family residence (a duplex) constructed in 1937 in the Spanish Colonial Revival style. It is clad with smooth stucco, and capped with a clay tile, cross-gable roof with a medium pitch. The property is generally flat and level. Alterations include: security door added, security gate added to porch, security window bars.

1532. 4117 S Victoria Ave

Contributor

This is a one-and-a-half-story single-family residence constructed in 1949 in the Minimal Traditional style. It is clad with wood channel drop siding and smooth stucco, and capped with a composition shingle, side-gable roof with a medium pitch. The property is generally flat and level and includes an integral two-car garage. Alterations include: security door added, some replacement windows, wall added to front yard.

1533. 4118 S Victoria Ave

Contributor

This is a two-story multi-family residence (a fourplex) constructed in 1939 in the Spanish Colonial Revival style. It is clad with smooth stucco, and capped with a clay tile, cross-gable roof with a medium pitch. Roof features include exposed rafter tails. The property is generally flat and level. Alterations include: no major alterations.

1534. 4123 S Victoria Ave

Contributor

This is a one-story single-family residence constructed in 1938 in the Minimal Traditional style. It is clad with smooth stucco, wood channel drop siding and wood vertical board, and capped with a composition shingle, cross-hipped roof with a medium pitch. Roof features include exposed rafter tails. The property is generally flat and level and includes a detached two-car garage. Alterations include: garage door replaced.

1535. 4124 S Victoria Ave

Contributor

This is a two-story multi-family residence (an apartment house) constructed in 1940 in the Minimal Traditional style. It is clad with textured stucco, and capped with a clay tile, cross-hipped roof with a low pitch. The property is generally flat and level. Alterations include: security door added, security window bars.

1536. 4129 S Victoria Ave

Contributor

This is a one-story single-family residence constructed in 1938 in the Spanish Colonial Revival style. It is clad with textured stucco, and capped with a clay tile, combination roof with a medium pitch. Roof features include scalloped bargeboards, and exposed purlins and rafter tails. The property is generally flat and level and includes a detached two-car garage. Alterations include: driveway gate added, replacement windows, security door added.

1537. 4130 S Victoria Ave

Contributor

This is a two-story multi-family residence (a triplex) constructed in 1937 in the Minimal Traditional style. It is clad with textured stucco and flagstone, and capped with a composition shingle, cross-hipped roof with a low pitch. Roof features include exposed rafter tails. The property is generally flat and level. Alterations include: security door added, some replacement windows.

1538. 4135 S Victoria Ave

Non-Contributor

National Register of Historic Places Continuation Sheet

View Park Historic District
Name of Property
Los Angeles County, CA
County and State
Name of multiple listing (if applicable)

Section number ___7 Page _206

This property is a single-family residence built in 1936 in the Minimal Traditional style. It is a Non-Contributor to the View Park Historic District because it has been altered. Alterations include: landscape/hardscape altered, replacement windows, security door added, stucco over original wall finish, windows resized, security window screens added.

1539, 4136 S Victoria Ave Contributor

This is a two-story multi-family residence (a triplex) constructed in 1937 in the Minimal Traditional style. It is clad with smooth stucco, wood clapboard, brick, and wood vertical board, and capped with a composition shingle, combination gable and hipped roof with a medium pitch. The property is generally flat and level. Alterations include: replacement windows.

1540. 4139 S Victoria Ave Non-Contributor

This property is a single-family residence built in 1938 in the Minimal Traditional style. It is a Non-Contributor to the View Park Historic District because it has been altered. Alterations include: decorative elements added, garage door replaced, security window bars, some replacement windows, stucco over original wall finish, entry porch possibly modified.

1541. 4142 S Victoria Ave Contributor

This is a two-story multi-family residence (a duplex) constructed in 1938 in the French Revival style. It is clad with smooth stucco and flagstone, and capped with a composition shingle, cross-hipped roof with a steep pitch. Roof features include a tower, and exposed rafter tails. The property is generally flat and level. Alterations include: security door added, security window bars.

1542. 4143 S Victoria Ave Contributor

This is a one-story single-family residence constructed in 1936 in the Minimal Traditional style. It is clad with smooth stucco and wood clapboard, and capped with a composition shingle, cross-gable roof with a medium pitch. Roof features include exposed rafter tails. The property is generally flat and level and includes a detached two-car garage. Alterations include: replacement windows, modification below front bay window.

1543. 4200 S Victoria Ave Contributor

This is a two-story multi-family residence (a duplex) constructed in 1937 in the Minimal Traditional style. It is clad with smooth stucco, and capped with a composition shingle, cross-hipped roof with a low pitch. Roof features include exposed rafter tails. The property is generally flat and level. Alterations include: security door added, security window bars, some replacement windows.

1544. 4201 S Victoria Ave Contributor

This is a one-story single-family residence constructed in 1937 in the Minimal Traditional style. It is clad with smooth stucco, wood channel drop siding and brick, and capped with a composition shingle, combination gable and hipped roof with a medium pitch. Roof features include a decorative vent. The property is generally flat and level and includes a detached two-car garage and porte cochere. Alterations include: driveway gate added, landscape/hardscape altered, security door added, security window bars, some replacement windows.

1545. 4204 S Victoria Ave Contributor

This is a two-story multi-family residence (a fourplex) constructed in 1942 in the Minimal Traditional style. It is clad with smooth stucco, and capped with a composition shingle, cross-hipped roof with a medium pitch. Roof features include open eaves. The property is generally flat and level. Alterations include: perimeter fence added, replacement windows, security door added, security window bars.

1546. 4207 S Victoria Ave Contributor

This is a one-story single-family residence constructed in 1937 in the Spanish Colonial Revival style. It is clad with

National Register of Historic Places Continuation Sheet

View Park Historic District
Name of Property
Los Angeles County, CA
County and State
Name of multiple listing (if applicable)

Section number ___7 Page _207

smooth stucco, and capped with a clay tile, cross-gable roof with a medium pitch. Roof features include a tower, exposed purlins and rafter tails, and scalloped bargeboards. The property is generally flat and level and includes a detached two-car garage and porte cochere. Alterations include: driveway gate added, garage door replaced, landscape/hardscape altered.

1547. 4208 S Victoria Ave Contributor

This is a two-story multi-family residence (a fourplex) constructed in 1942 in the Minimal Traditional style. It is clad with textured stucco, and capped with a composition shingle, cross-hipped roof with a medium pitch. The property is generally flat and level. Alterations include: perimeter fence added, security door added, security window bars.

1548. 4213 S Victoria Ave Contributor

This is a one-story single-family residence constructed in 1939 in the Minimal Traditional style. It is clad with smooth stucco, brick and wood channel drop siding, and capped with a composition shingle, cross-gable roof with a medium pitch. Roof features include exposed rafter tails. The property is generally flat and level and includes a detached two-car garage and porte cochere. Alterations include: driveway gate added, security door added, security window bars.

1549. 4215 S Victoria Ave Contributor

This is a one-story single-family residence constructed in 1940 in the Minimal Traditional style. It is clad with wood channel drop siding and flagstone, and capped with a composition shingle, side-gable roof with a medium pitch. The property is generally flat and level and includes a detached two-car garage and porte cochere. Alterations include: driveway gate added, landscape/hardscape altered, security door added, security window bars, texture coating on clapboard, awning/porte cochere added.

1550, 4216 S Victoria Ave Contributor

This is a one-story single-family residence constructed in 1937 in the Minimal Traditional style. It is clad with smooth stucco and wood vertical board, and capped with a composition shingle, cross-gable roof with a medium pitch. Roof features include exposed rafter tails. The property is generally flat and level and includes a detached two-car garage and porte cochere. Alterations include: driveway gate added, security door added, security window bars.

1551, 4220 S Victoria Ave Contributor

This is a two-story single-family residence constructed in 1937 in the American Colonial Revival style. It is clad with textured stucco and wood channel drop siding, and capped with a composition shingle, hipped roof with a medium pitch. The property is generally flat and level and includes a detached two-car garage. Alterations include: driveway gate added, non-original door, some replacement windows, stucco over original wall finish.

1552. 4223 S Victoria Ave Contributor

This is a one-story single-family residence constructed in 1927 in the Tudor Revival style. It is clad with textured stucco and half timbering, and capped with a composition shingle, combination cross-gable and hipped roof with a steep pitch. The property is generally flat and level and includes a detached two-car garage. Alterations include: awning added, garage door replaced, security door added, security window bars.

1553. 4224 S Victoria Ave Contributor

This is a one-story single-family residence constructed in 1937 in the Minimal Traditional style. It is clad with smooth stucco, wood channel drop siding and flagstone, and capped with a composition shingle, combination roof with a medium pitch. Roof features include scalloped bargeboards. The property is generally flat and level and includes a detached two-car garage. Alterations include: security door added, security window bars, addition to façade dating to period of significance.

National Register of Historic Places Continuation Sheet

View Park Historic District
Name of Property
Los Angeles County, CA
County and State
Name of multiple listing (if applicable)

Section number ___7 Page _208

1554. 4227 S Victoria Ave

Contributor

This is a one-story single-family residence constructed in 1930 in the Spanish Colonial Revival style. It is clad with textured stucco, and capped with a clay tile, combination cross-gable and flat roof with a medium pitch. The property is generally flat and level and includes a detached two-car garage. Alterations include: driveway gate added, stucco over original wall finish.

1555, 4232 S Victoria Ave

Contributor

This is a one-story single-family residence constructed in 1939 in the Minimal Traditional style. It is clad with smooth stucco, and capped with a side-gable roof with a low pitch. The property is generally flat and level. Alterations include: decorative elements added, security door added, security window bars, columns added to entry porch.

1556. 4233 S Victoria Ave

Contributor

This is a one-story single-family residence constructed in 1929 in the Tudor Revival style. It is clad with smooth stucco and half timbering, and capped with a composition shingle, cross-gable roof with a steep pitch. The property is generally flat and level and includes a detached two-car garage. Alterations include: security door added, security window bars, some replacement windows.

1557. 4236 S Victoria Ave

Contributor

This is a one-story single-family residence constructed in 1927 in the Spanish Colonial Revival style. It is clad with textured stucco, and capped with a clay tile, combination roof with a medium and flat pitch. The property is generally flat and level and includes a detached one-car garage. Alterations include: driveway gate added, security door added, security window bars, some replacement windows.

1558, 4237 S Victoria Ave

Contributor

This is a two-story single-family residence constructed in 1927 in the Spanish Colonial Revival style. It is clad with textured stucco, and capped with a clay tile, combination roof with a medium pitch. The property is generally flat and level and includes a detached two-car garage. Alterations include: decorative elements added, driveway gate added, entry floor tiled, entry steps tiled, garage door replaced, landscape/hardscape altered, security door added, security window bars.

1559. 4242 S Victoria Ave

Contributor

This is a one-story single-family residence constructed in 1927 in the Spanish Colonial Revival style. It is clad with textured stucco, and capped with a clay tile, combination roof with a medium and flat pitch. The property is generally flat and level and includes a detached two-car garage. Alterations include: driveway gate added, garage door replaced, security window bars, some replacement windows, stucco over original wall finish, screen door added.

1560. 4243 S Victoria Ave

Non-Contributor

This property is a single-family residence built in 1930 in the Spanish Colonial Revival style. It is a Non-Contributor to the View Park Historic District because it has been altered. Alterations include: completely altered from its original appearance.

1561. 4246 S Victoria Ave

Non-Contributor

This property is a single-family residence built in 1927 in the Spanish Colonial Revival style. It is a Non-Contributor to the View Park Historic District because it has been altered. Alterations include: decorative elements added, driveway gate added, security door added, security window bars, primary façade altered.

OMB No. 1024-0018

United States Department of the InteriorNational Park Service

National Register of Historic Places Continuation Sheet

View Park Historic District
Name of Property
Los Angeles County, CA
County and State
Name of multiple listing (if applicable)

Section number ___7 Page _209

1562. 4247 S Victoria Ave Contributor

This is a one-story single-family residence constructed in 1927 in the Spanish Colonial Revival style. It is clad with sculptured stucco, and capped with a clay tile, combination roof with a medium pitch. The property is generally flat and level and includes a detached two-car garage. Alterations include: awning added, driveway gate added, garage door replaced, security door added, security window bars.

1563. 4252 S Victoria Ave Contributor

This is a one-story single-family residence constructed in 1927 in the Tudor Revival style. It is clad with textured stucco and half timbering, and capped with a composition shingle, combination roof with a steep pitch. The property is generally flat and level and includes a detached two-car garage. Alterations include: awning added, porch modified, security door added, some replacement windows.

1564. 4253 S Victoria Ave Contributor

This is a one-story single-family residence constructed in 1927 in the Spanish Colonial Revival style. It is clad with textured stucco, and capped with a clay tile, combination roof with a medium and flat pitch. The property is generally flat and level and includes a detached one-car garage. Alterations include: driveway gate added, security door added, security window bars, side porch enclosed.

1565. 4256 S Victoria Ave Contributor

This is a one-story single-family residence constructed in 1927 in the Spanish Colonial Revival style. It is clad with smooth stucco, and capped with a clay tile, combination roof with a medium pitch. The property is generally flat and level and includes a detached two-car garage. Alterations include: entry steps tiled, security door added, security window bars.

1566. 4257 S Victoria Ave Contributor

This is a one-story single-family residence constructed in 1927 in the Spanish Colonial Revival style. It is clad with textured stucco, and capped with a clay tile, combination roof with a medium and flat pitch. Roof features include a tower. The property is generally flat and level and includes a detached two-car garage. Alterations include: security door added, security window bars, some replacement windows, stucco over original wall finish.

1567, 4262 S Victoria Ave Non-Contributor

This property is a single-family residence built in 1927. It is a Non-Contributor to the View Park Historic District because it has been altered. Alterations include: driveway gate added, replacement windows, security door added, windows resized.

1568. 4263 S Victoria Ave Contributor

This is a one-story single-family residence constructed in 1927 in the Spanish Colonial Revival style. It is clad with textured stucco, and capped with a clay tile, combination roof with a medium and flat pitch. The property is generally flat and level and includes a detached two-car garage. Alterations include: driveway gate added, garage door replaced, security door added, security window bars.

1569. 4267 S Victoria Ave Contributor

This is a one-story single-family residence constructed in 1936 in the Spanish Colonial Revival style. It is clad with textured stucco and brick, and capped with a clay tile, cross-gable roof with a medium pitch. Roof features include a tower, and exposed rafter tails. The property is on a corner and includes a detached two-car garage. Alterations include: landscape/hardscape altered, some replacement windows, stucco over original wall finish, screen door added.

1570. 4268 S Victoria Ave

Contributor

OMB No. 1024-0018

United States Department of the Interior National Park Service

National Register of Historic Places Continuation Sheet

View Park Historic District
Name of Property
Los Angeles County, CA
County and State
Name of multiple listing (if applicable)

Section number ___7 Page _210

This is a one-story single-family residence constructed in 1939 in the Spanish Colonial Revival style. It is clad with textured stucco, and capped with a clay tile, combination roof with a medium and flat pitch. Roof features include a tower, and scalloped bargeboards. The property is on a corner. Alterations include: security door added, security window bars, some replacement windows, stucco over original wall finish, windows resized.

1571, 4301 S Victoria Ave Contributor

This is a one-story single-family residence constructed in 1939 in the Minimal Traditional style. It is clad with smooth stucco, and capped with a composition shingle, cross-hipped roof with a medium pitch. Roof features

include boxed eaves. The property is on a corner and includes a detached two-car garage. Alterations include: security door added, security window bars, some replacement windows, security bars on side porch.

1572. 4308 S Victoria Ave Non-Contributor

This property is a single-family residence built in 1926. It is a Non-Contributor to the View Park Historic District because it has been altered. Alterations include: completely altered from its original appearance.

1573. 4309 S Victoria Ave Non-Contributor

This property is a single-family residence built in 1927 in the Spanish Colonial Revival style. It is a Non-Contributor to the View Park Historic District because it has been altered. Alterations include: driveway gate added, entry modified, garage door replaced, landscape/hardscape altered, porch rail added, security door added, some replacement windows, stucco over original wall finish, windows resized.

1574, 4312 S Victoria Ave Contributor

This is a one-story multi-family residence (a duplex) constructed in 1926 in the Spanish Colonial Revival style. It is clad with textured stucco, and capped with a clay tile, combination roof with a medium and flat pitch. The property is generally flat and level and includes a detached one-car garage. Alterations include: security door added, security window bars.

1575. 4313 S Victoria Ave Contributor

This is a one-story single-family residence constructed in 1927 in the Spanish Colonial Revival style. It is clad with textured stucco, and capped with a clay tile, flat roof with a flat pitch. The property is generally flat and level and includes a detached garage. Alterations include: driveway gate added, security window bars, some replacement windows, security screen obscuring front porch.

1576. 4318 S Victoria Ave Non-Contributor

This property is a single-family residence built in 1926. It is a Non-Contributor to the View Park Historic District because it has been altered. Alterations include: completely altered from its original appearance.

1577. 4319 S Victoria Ave Contributor

This is a one-story single-family residence constructed in 1926 in the Spanish Colonial Revival style. It is clad with textured stucco, and capped with a clay tile, combination roof with a medium and flat pitch. The property is generally flat and level and includes a detached two-car garage. Alterations include: driveway gate added, security window bars, some replacement windows, windows resized, security bars added to porch.

1578. 4322 S Victoria Ave Non-Contributor

This property is a single-family residence built in 1926. It is a Non-Contributor to the View Park Historic District because it has been altered. Alterations include: completely altered from its original appearance.

1579. 4323 S Victoria Ave Contributor

This is a one-story single-family residence constructed in 1926 in the Tudor Revival style. It is clad with textured

National Register of Historic Places Continuation Sheet

View Park Historic District
Name of Property
Los Angeles County, CA
County and State
Name of multiple listing (if applicable)

Section number ___7 Page _211

stucco and half timbering, and capped with a composition shingle, combination gable and hipped roof with a steep pitch. The property is generally flat and level and includes a detached two-car garage. Alterations include: driveway gate added, security door added, security window bars, some replacement windows, stucco over original wall finish.

1580, 4327 S Victoria Ave Contributor

This is a one-story single-family residence constructed in 1940 in the Spanish Colonial Revival style. It is clad with textured stucco, and capped with a clay tile, combination roof with a medium and flat pitch. The property is generally flat and level with a converted detached garage. Alterations include: driveway expanded, landscape/hardscape altered, security door added, security window bars, some replacement windows, stucco over original wall finish, garage converted to two-story ancillary building.

1581. 4328 S Victoria Ave Contributor

This is a one-story single-family residence constructed in 1926 in the Spanish Colonial Revival style. It is clad with textured stucco and fieldstone, and capped with a wood shake, combination roof with a medium and flat pitch. The property is generally flat and level and includes a detached two-car garage. Alterations include: some replacement windows, stone veneer added, secondary porch enclosed.

1582. 4332 S Victoria Ave Non-Contributor

This property is a single-family residence built in 1926. It is a Non-Contributor to the View Park Historic District because it has been altered. Alterations include: driveway gate added, entry floor tiled, non-original door, some replacement windows, windows resized, porch possibly enclosed.

1583. 4333 S Victoria Ave Contributor

This is a one-story single-family residence constructed in 1926 in the Spanish Colonial Revival style. It is clad with textured stucco, and capped with a clay tile, combination roof with a medium and flat pitch. The property is generally flat and level and includes a detached garage. Alterations include: awning added, driveway gate added, security door added, security window bars.

1584. 4338 S Victoria Ave Contributor

This is a one-story single-family residence constructed in 1926 in the Tudor Revival style. It is clad with half timbering and textured stucco, and capped with cross-hipped roof with a steep pitch. The property is generally flat and level. Alterations include: awning added, landscape/hardscape altered, non-original door, porch rail added, replacement windows, security window bars.

1585. 4339 S Victoria Ave Contributor

This is a one-story single-family residence constructed in 1926 in the French Revival style. It is clad with textured stucco, and capped with a composition shingle, cross-hipped roof with a steep pitch. Roof features include flared eaves. The property is generally flat and level and includes a detached one-car garage. Alterations include: awning added, security door added, security window bars, stucco over original wall finish.

1586. 4342 S Victoria Ave Contributor

This is a one-story single-family residence constructed in 1926 in the Spanish Colonial Revival style. It is clad with smooth stucco, and capped with a clay tile, combination roof with a medium and flat pitch. The property is generally flat and level and includes a detached one-car garage. Alterations include: driveway gate added, security door added, security window bars.

1587. 4343 S Victoria Ave Contributor

This is a one-story single-family residence constructed in 1926 in the Spanish Colonial Revival style. It is clad with smooth stucco, and capped with a clay tile, combination roof with a medium and flat pitch. The property is

National Register of Historic Places Continuation Sheet

View Park Historic District
Name of Property
Los Angeles County, CA
County and State
Name of multiple listing (if applicable)

Section number 7 Page 212

generally flat and level and includes an integral one-car garage. Alterations include: landscape/hardscape altered, security door added, security window bars, garage added at façade.

1588. 4348 S Victoria Ave

Non-Contributor

This property is a single-family residence built in 1926. It is a Non-Contributor to the View Park Historic District because it has been altered. Alterations include: driveway gate added, enclosed porch, security door added, security window bars.

1589. 4349 S Victoria Ave

Contributor

This is a one-story single-family residence constructed in 1934 in the Spanish Colonial Revival style. It is clad with textured stucco and flagstone, and capped with a clay tile, combination roof with a medium pitch. Roof features include a tower. The property is generally flat and level and includes a detached two-car garage. Alterations include: driveway gate added, garage door replaced, security door added, security window bars, some replacement windows, brick wall added.

1590, 4352 S Victoria Ave

Contributor

This is a one- and two-story multi-family residence (a triplex) constructed in 1930s in the Spanish Colonial Revival style. It is clad with smooth stucco, and capped with a clay tile, gable roof with a medium pitch. The property is generally flat and level. Alterations include: non-original door, perimeter fence added, replacement windows, security door added, security window bars.

1591. 4365 S Victoria Ave

Contributor

This is a one-story single-family residence constructed in 1952 in the Minimal Traditional style. It is clad with wood vertical board and brick, and capped with a composition shingle, cross-hipped roof with a low pitch. Roof features include scalloped stucco under eaves. The property is on a corner and includes a detached three-car garage. Alterations include: security door added, security window bars, wall added to rear yard.

1592. 4417 S Victoria Ave

Contributor

This is a one-story single-family residence constructed in 1935 in the Spanish Colonial Revival style. It is clad with textured stucco, and capped with a clay tile, cross-gable roof with a medium pitch. Roof features include a tower.

The property is generally flat and level and includes a detached garage and car port. Alterations include: driveway gate added, non-original door.

1593. 4424 S Victoria Ave

Contributor

This is a two-story multi-family residence (a triplex) constructed in 1930s in the Spanish Colonial Revival style. It is clad with textured stucco, and capped with a clay tile, combination roof with a medium and flat pitch. Roof features include exposed rafter tails. The property is generally flat and level. Alterations include: awnings added, screen doors added.

1594. 4428 S Victoria Ave

Contributor

This is a one- and two-story multi-family residence (a triplex) constructed in 1930s in the Spanish Colonial Revival style. It is clad with textured stucco, and capped with a clay tile, combination gable and hipped roof with a low pitch. Roof features include exposed rafter tails. The property is on a corner. Alterations include: awnings added, security door added, security window bars, some replacement windows.

1595. 4600 S Victoria Ave

Contributor

This is a one-story single-family residence constructed in 1926 in the Tudor Revival style. It is clad with textured stucco, and capped with a composition shingle, cross-gable roof with a steep pitch. Roof features include a tower, and flared eaves. The property is on a corner and includes a detached two-car garage. Alterations include: awning

National Register of Historic Places Continuation Sheet

View Park Historic District
Name of Property
Los Angeles County, CA
County and State
Name of multiple listing (if applicable)

Section number ___7 Page _213

added, garage door replaced, security door added, security window bars, some replacement windows.

1596. 4603 S Victoria Ave

Contributor

This is a one-story single-family residence constructed in 1939 in the Minimal Ranch style. It is clad with wood channel drop siding and board and batten, and capped with a composition shingle, cross-hipped roof with a low pitch. Roof features include boxed eaves. The property is on a corner and includes an integral two-car garage. Alterations include: garage door replaced, security door added, security window bars.

1597. 4604 S Victoria Ave

Contributor

This is a one-story single-family residence constructed in 1928 in the Spanish Colonial Revival style. It is clad with smooth stucco, and capped with a clay tile, combination roof with a medium and flat pitch. Roof features include a tower, and an arched wingwall over driveway. The property is generally flat and level and includes a detached two-car garage. Alterations include: driveway gate added, security door added, carport added.

1598. 4610 S Victoria Ave

Non-Contributor

This property is a single-family residence built in 1925. It is a Non-Contributor to the View Park Historic District because it has been altered. Alterations include: completely altered from its original appearance.

1599. 4614 S Victoria Ave

Contributor

This is a one-story single-family residence constructed in 1926 in the Tudor Revival style. It is clad with smooth stucco, and capped with a composition shingle, cross-gable roof with a steep pitch. The property is generally flat and level and includes a detached two-car garage. Alterations include: driveway gate added, security window bars, some replacement windows, stucco over original wall finish.

1600, 4615 S Victoria Ave

Contributor

This is a one-story single-family residence constructed in 1926 in the Spanish Colonial Revival style. It is clad with textured stucco, and capped with a composition shingle, cross-gable roof with a medium pitch. The property is generally flat and level and includes a detached two-car garage. Alterations include: driveway gate added, incompatible roofing material, non-original door, security window bars, some replacement windows, stucco over original wall finish.

1601. 4620 S Victoria Ave

Contributor

This is a one-story single-family residence constructed in 1925 in the French Revival style. It is clad with smooth stucco, and capped with a composition shingle, combination roof with a steep pitch. The property is generally flat and level and includes a detached two-car garage. Alterations include: awning added, driveway gate added, security window bars.

1602. 4621 S Victoria Ave

Contributor

This is a one-story single-family residence constructed in 1939 in the Minimal Traditional style. It is clad with smooth stucco and flagstone, and capped with a composition shingle, cross-hipped roof with a medium pitch.

Roof features include exposed rafter tails. The property is generally flat and level and includes a detached two-car garage. Alterations include: garage door replaced, security door added, some replacement windows.

1603. 4624 S Victoria Ave

Contributor

This is a one-story single-family residence constructed in 1925 in the Spanish Colonial Revival style. It is clad with textured stucco, and capped with a clay tile, combination roof with a medium and flat pitch. Roof features include a tower. The property is generally flat and level and includes a detached two-car garage. Alterations include: driveway gate added, some replacement windows, stucco over original wall finish, sliding glass door added to entry porch.

National Register of Historic Places Continuation Sheet

View Park Historic District
Name of Property
Los Angeles County, CA
County and State
Name of multiple listing (if applicable)

Section number ___7 Page _214

1604, 4627 S Victoria Ave

Non-Contributor

This property is a single-family residence built in 1925. It is a Non-Contributor to the View Park Historic District because it has been altered. Alterations include: awning added, decorative elements added, driveway gate added, landscape/hardscape altered, non-original door, replacement windows, skylights added.

1605, 4630 S Victoria Ave

Contributor

This is a one-story single-family residence constructed in 1925 in the Spanish Colonial Revival style. It is clad with smooth stucco, and capped with a clay tile, combination roof with a medium and flat pitch. The property is generally flat and level and includes a detached two-car garage. Alterations include: driveway gate added, landscape/hardscape altered, security door added.

1606, 4633 S Victoria Ave

Non-Contributor

This property is a single-family residence built in 1926. It is a Non-Contributor to the View Park Historic District because it has been altered. Alterations include: addition to rear, decorative elements added, replacement windows, addition to façade, hardware replaced on entry door, driveway clad.

1607. 4700 S Victoria Ave

Contributor

This is a one-story single-family residence constructed in 1925 in the Spanish Colonial Revival style. It is clad with textured stucco, and capped with a clay tile, combination roof with a medium and flat pitch. The property is generally flat and level and includes a detached two-car garage. Alterations include: driveway gate added, replacement windows, security window bars, porch tiled.

1608. 4701 S Victoria Ave

Contributor

This is a one-story single-family residence constructed in 1925 in the Spanish Colonial Revival style. It is clad with smooth stucco, and capped with a clay tile, combination roof with a medium pitch. Roof features include a parapet wall, and an arched wingwall over driveway. The property is generally flat and level and includes a detached two-car garage. Alterations include: driveway gate added, garage door replaced, entry re-clad.

1609. 4704 S Victoria Ave

Contributor

This is a one-story single-family residence constructed in 1925 in the Spanish Colonial Revival style. It is clad with textured stucco, and capped with a clay tile, combination roof with a medium and flat pitch. The property is generally flat and level and includes a detached two-car garage. Alterations include: driveway gate added, garage door replaced, replacement windows, security door added.

1610. 4705 S Victoria Ave

Contributor

This is a one-story single-family residence constructed in 1928 in the Spanish Colonial Revival style. It is clad with textured stucco, and capped with a clay tile, combination roof with a medium pitch. Roof features include an arched wingwall over driveway. The property is generally flat and level and includes a detached two-car garage. Alterations include: awning added, driveway gate added, security door added, security window bars.

1611. 4710 S Victoria Ave

Contributor

This is a one-story single-family residence constructed in 1925 in the Spanish Colonial Revival style. It is clad with textured stucco, and capped with a clay tile, combination roof with a medium and flat pitch. The property is generally flat and level and includes a detached two-car garage. Alterations include: awning added, driveway gate added, landscape/hardscape altered, security door added, some replacement windows.

1612. 4711 S Victoria Ave

Contributor

This is a one-story single-family residence constructed in 1925 in the Tudor Revival style. It is clad with smooth stucco and half timbering, and capped with a composition shingle, cross-gable roof with a steep pitch. The property is generally flat and level and includes a detached two-car garage. Alterations include: garage door

National Register of Historic Places Continuation Sheet

View Park Historic District
Name of Property
Los Angeles County, CA
County and State
Name of multiple listing (if applicable)

Section number ___7 Page _215

replaced, security door added, security window bars, some replacement windows, skylight added.

1613. 4714 S Victoria Ave

Contributor

This is a one-story single-family residence constructed in 1925 in the French Revival style. It is clad with smooth stucco, and capped with a composition shingle, cross clipped-gable roof with a medium pitch. Roof features include exposed purlins. The property is generally flat and level and includes a detached one-car garage. Alterations include: awning added, non-original door, security window bars, some replacement windows.

1614. 4715 S Victoria Ave

Non-Contributor

This property is a single-family residence built in 1925. It is a Non-Contributor to the View Park Historic District because it has been altered. Alterations include: addition to upper story, garage door replaced, landscape/hardscape altered, security door added, some replacement windows.

1615. 4721 S Victoria Ave

Contributor

This is a one-story single-family residence constructed in 1925 in the Tudor Revival style. It is clad with textured stucco, half timbering and brick, and capped with a composition shingle, cross-gable roof with a steep pitch. Roof features include a turret. The property is generally flat and level and includes a detached two-car garage. Alterations include: awning added, driveway gate added, landscape/hardscape altered, security door added, security window bars, some replacement windows.

1616. 4722 S Victoria Ave

Contributor

This is a one-story single-family residence constructed in 1925 in the Spanish Colonial Revival style. It is clad with textured stucco, and capped with a cross-gable roof with a medium pitch. The property is generally flat and level. Alterations include: driveway gate added, replacement windows, security door added.

1617. 4725 S Victoria Ave

Contributor

This is a one-story single-family residence constructed in 1925 in the Spanish Colonial Revival style. It is clad with textured stucco, and capped with a clay tile, combination roof with a medium pitch. Roof features include a tower.

The property is on a corner and includes a detached two-car garage. Alterations include: decorative elements added, garage door replaced, landscape/hardscape altered, security door added, security window bars.

1618. 4726 S Victoria Ave

Contributor

This is a one-story single-family residence constructed in 1941 in the Spanish Colonial Revival style. It is clad with smooth stucco, and capped with a clay tile, combination roof with a medium pitch. Roof features include a tower, scalloped bargeboards, and exposed purlins and rafter tails. The property is on a corner and includes a detached two-car garage. Alterations include: garage door replaced, security door added, security window bars.

1619. 4800 S Victoria Ave

Contributor

This is a one-story single-family residence constructed in 1940 in the Minimal Traditional style. It is clad with wood channel drop siding and textured stucco, and capped with a composition shingle, cross-hipped roof with a medium pitch. The property is on a corner and includes an integral two-car garage. Alterations include: addition to rear, awning added, non-original door, replacement windows, security door added, security window bars, perimeter fence added.

1620. 4804 S Victoria Ave

Contributor

This is a one-story single-family residence constructed in 1941 in the Minimal Traditional style. It is clad with wood channel drop siding and smooth stucco, and capped with a composition shingle, cross-hipped roof with a medium pitch. The property is generally flat and level and includes a detached four-car garage. Alterations include:

National Register of Historic Places Continuation Sheet

View Park Historic District
Name of Property
Los Angeles County, CA
County and State
Name of multiple listing (if applicable)

Section number ___7 Page _216

replacement windows, security door added, security window bars, two story addition to garage with living quarters.

1621. 4814 S Victoria Ave

Contributor

Contributor

Contributor

This is a one-story single-family residence constructed in 1927 in the Spanish Colonial Revival style. It is clad with smooth stucco, and capped with a clay tile, combination roof with a medium pitch. Roof features include a tower, and an arched wingwall over driveway. The property is generally flat and level and includes a detached two-car garage. Alterations include: driveway gate added, porch rail added, security window bars.

1622. 4820 S Victoria Ave

This is a one-story single-family residence constructed in 1929 in the Tudor Revival style. It is clad with smooth stucco and half timbering, and capped with a composition shingle, cross-gable roof with a steep pitch. Roof features include rolled eaves. The property is generally flat and level and includes a detached two-car garage and a porte cochere. Alterations include: security window bars, gate added to entry porch.

1623. 4826 S Victoria Ave

This is a one-story single-family residence constructed in 1925 in the Tudor Revival style. It is clad with brick and half timbering, and capped with a composition shingle, cross-gable roof with a steep pitch. Roof features include flared eaves, and bargeboards. The property is generally flat and level. Alterations include: awning added, driveway gate added, security door added, security window bars, some replacement windows.

1624. 4832 S Victoria Ave Contributor

This is a one-story single-family residence constructed in 1929 in the Spanish Colonial Revival style. It is clad with smooth stucco, and capped with a clay tile, combination roof with a medium pitch. Roof features include a tower. The property is generally flat and level. Alterations include: awning added, driveway gate added, security door added, security window bars, gate added at entry, concrete block wall added.

1625. 4836 S Victoria Ave Contributor

This is a one-story single-family residence constructed in 1929 in the Spanish Colonial Revival style. It is clad with textured stucco, and capped with a clay tile, combination roof with a medium pitch. Roof features include exposed rafter tails. The property is generally flat and level and includes a detached two-car garage. Alterations include: driveway gate added, garage door replaced, security door added, security window bars, entry tiled.

1626. 4842 S Victoria Ave Contributor

This is a one-story single-family residence constructed in 1925 in the Tudor Revival style. It is clad with brick and stone veneer, and capped with a composition shingle, combination roof with a steep pitch. The property is generally flat and level and includes a detached two-car garage. Alterations include: driveway gate added,

security door added, security window bars, some replacement windows, possible brick veneer over original wall finish.

1627. 4852 S Victoria Ave Contributor

This is a one-and-a-half-story single-family residence constructed in 1949 in the Minimal Traditional style. It is clad with smooth stucco, and capped with a composition shingle, cross-hipped roof with a steep pitch. The property is on a corner with an attached three-car garage. Alterations include: security door added, addition over garage.

1628. 4853 S Victoria Ave Contributor

This is a one-story single-family residence constructed in 1939 in the Minimal Traditional style. It is clad with smooth stucco, and capped with a composition shingle, cross-hipped roof with a medium pitch. The property is on a corner and includes an integral two-car garage. Alterations include: garage door replaced, some replacement windows, stone veneer over original wall finish, screen door added, security fence added to rear.

National Register of Historic Places Continuation Sheet

View Park Historic District
Name of Property
Los Angeles County, CA
County and State
Name of multiple listing (if applicable)

Section number 7 Page 217

1629. 4900 S Victoria Ave

Contributor

This is a one-story single-family residence constructed in 1937 in the Minimal Traditional style. It is clad with smooth stucco and wood clapboard, and capped with a composition shingle, cross-hipped roof with a low pitch. Roof features include exposed rafter tails. The property is on a corner and includes a detached two-car garage. Alterations include: non-original door, addition above garage.

1630. 4908 S Victoria Ave

Contributor

This is a one-story single-family residence constructed in 1928 in the Tudor Revival style. It is clad with brick and half timbering, and capped with a composition shingle, combination roof with a steep pitch. Roof features include flared eaves. The property is generally flat and level and includes a detached two-car garage and porte cochere. Alterations include: driveway gate added, garage door replaced, porch rail added, replacement windows, possible brick veneer over original wall finish.

1631. 4914 S Victoria Ave

Contributor

This is a two-and-a-half-story single-family residence constructed in 1939 in the Tudor Revival style. It is clad with half timbering, and capped with a cross-gable roof with a steep pitch. The property is moderately sloped and includes an integral two-car garage. Alterations include: garage door replaced, modified porch, non-original door, some replacement windows, entry steps tiled.

1632. 4920 S Victoria Ave

Contributor

This is a one-story single-family residence constructed in 1929 in the Tudor Revival style. It is clad with brick and textured stucco, and capped with a composition shingle, combination roof with a steep pitch. Roof features include a tower, and an eyebrow dormer. The property is generally flat and level and includes a detached two-car garage. Alterations include: driveway gate added, garage door replaced, possible brick veneer over original wall finish.

1633. 5006 S Victoria Ave

Contributor

This is a one-story single-family residence constructed in 1925 in the Tudor Revival style. It is clad with brick, and capped with a composition shingle, combination roof with a steep pitch. The property is moderately sloped and includes a detached two-car garage. Alterations include: driveway gate added, replacement windows, security door added.

1634. 5012 S Victoria Ave

Contributor

This is a one-story single-family residence constructed in 1927 in the Spanish Colonial Revival style. It is clad with smooth stucco, and capped with a clay tile, combination roof with a medium pitch. Roof features include a tower. The property is moderately sloped and includes a detached two-car garage. Alterations include: driveway gate added, security door added, some replacement windows, entry steps and porch re-clad, awnings added (possible reproductions of originals).

1635. 5016 S Victoria Ave

Contributor

This is a one-story single-family residence constructed in 1936 in the Spanish Colonial Revival style. It is clad with textured stucco, and capped with a clay tile, cross-gable roof with a medium pitch. Roof features include exposed rafter tails, brackets; a tower, and scalloped bargeboards. The property is moderately sloped and includes a detached two-car garage and porte cochere. Alterations include: awning added, garage door replaced, some replacement windows.

1636. 5024 S Victoria Ave

Contributor

This is a two-story single-family residence constructed in 1932 in the Spanish Colonial Revival style. It is clad with textured stucco, and capped with a clay tile, combination roof with a low pitch. Roof features include exposed rafter tails. The property is generally flat and level and includes a detached two-car garage. Alterations include:

National Register of Historic Places Continuation Sheet

View Park Historic District
Name of Property
Los Angeles County, CA
County and State
Name of multiple listing (if applicable)

Section	number	7	Page	218

driveway gate added, garage door replaced, security window bars, some replacement windows.

1637. 5030 S Victoria Ave

Contributor

This is a two-story single-family residence constructed in 1930 in the Spanish Colonial Revival style. It is clad with smooth stucco, and capped with a clay tile, combination roof with a medium pitch. Roof features include a tower, and exposed rafter tails. The property is generally flat and level and includes a detached two-car garage. Alterations include: addition to rear, driveway gate added, some replacement windows.

1638. 5100 S Victoria Ave

Contributor

This is a one-story single-family residence constructed in 1931 in the Spanish Colonial Revival style. It is clad with textured stucco, and capped with a clay tile, combination roof with a medium and flat pitch. Roof features include exposed rafter tails. The property is generally flat and level and includes a detached two-car garage. Alterations include: driveway gate added, some replacement windows.

1639. 5104 S Victoria Ave

Contributor

This is a one-story single-family residence constructed in 1932 in the Spanish Colonial Revival style. It is clad with smooth stucco, and capped with a clay tile, combination roof with a medium pitch. Roof features include exposed purlins and rafter tails, and a tower. The property is generally flat and level and includes a detached two-car garage. Alterations include: driveway gate added, non-original door, some replacement windows.

1640. 5108 S Victoria Ave

Non-Contributor

This property is a single-family residence built in 1927 in the Spanish Colonial Revival style. It is a Non-Contributor to the View Park Historic District because it has been altered. Alterations include: driveway gate added, security door added, some replacement windows, porch enclosed.

National Register of Historic Places Continuation Sheet

View Park Historic District
Name of Property
Los Angeles County, CA
County and State
Name of multiple listing (if applicable)

Section number ___7 Page _219

Southridge Avenue

1641. 4804 Southridge Ave Contributor

This is a one-story single-family residence constructed in 1959 in the Traditional Ranch style. It is clad with board and batten, wood clapboard, smooth stucco, and brick, and capped with a wood shake, side-gable roof with a steep pitch. Roof features include exposed purlins and rafter tails, and a dovecote. The property is on a corner and includes an integral three-car garage. Alterations include: security door added, security window bars.

1642. 4805 Southridge Ave Contributor

This is a one-story single-family residence constructed in 1960 in the Oriental Ranch style. It is clad with wood vertical board, smooth stucco and decorative concrete block, and capped with a composition shake, cross gable-on-hip roof with a medium pitch. Roof features include wide, boxed eaves, and exposed purlins. The property is on a sloped corner and includes an integral three-car garage. Alterations include: security window bars.

1643. 4812 Southridge Ave Contributor

This is a one-story single-family residence constructed in 1959 in the Contemporary Ranch style. It is clad with smooth stucco and fieldstone, and capped with a composition shingle, cross-hipped roof with a medium pitch. Roof features include wide, boxed eaves, and canted fascia boards. The property is moderately sloped and includes an integral three-car garage. Alterations include: garage door replaced, replacement windows, security door added, security window bars, solar panels added.

1644. 4815 Southridge Ave Contributor

This is a one-story single-family residence constructed in 1959 in the Oriental Ranch style. It is clad with smooth stucco, fieldstone and wood clapboard, and capped with a composition shingle, cross gable-on-hip roof with a steep pitch. Roof features include wide, boxed eaves. The property is moderately sloped and includes an integral three-car garage. Alterations include: no major alterations.

1645. 4820 Southridge Ave Contributor

This is a one-story single-family residence constructed in 1961 in the Contemporary Ranch style. It is clad with textured stucco, fieldstone and wood vertical board, and capped with a composition tile, cross-hipped roof with a medium pitch. Roof features include wide, boxed eaves, and canted fascia boards. The property is generally flat and level and includes an integral two-car garage. Alterations include: garage door replaced, incompatible roofing material, security gate added to porch, security window bars, stucco over original wall finish, shutters added.

1646. 4821 Southridge Ave Contributor

This is a one-story single-family residence constructed in 1959 in the Contemporary Ranch style. It is clad with smooth stucco and stone, and capped with a composition shingle, cross gable-on-hip roof with a medium pitch. Roof features include wide, boxed eaves. The property is steeply sloped and includes an integral three-car garage. Alterations include: garage door replaced, non-original door, some replacement windows, stone veneer over original wall finish, window surrounds added.

1647. 4829 Southridge Ave Contributor

This is a one-story single-family residence constructed in 1960 in the Contemporary Ranch style. It is clad with smooth stucco and wood vertical board, and capped with a composition shake, cross-gable roof with a medium pitch. Roof features include wide, boxed eaves. The property is steeply sloped and includes an integral two-car garage. Alterations include: non-original door, some replacement windows.

1648. 4830 Southridge Ave Contributor

This is a one-story single-family residence constructed in 1959 in the Contemporary Ranch style. It is clad with textured stucco, fieldstone and smooth stucco, and capped with a composition shake, cross-hipped roof with a

National Register of Historic Places Continuation Sheet

View Park Historic District
Name of Property
Los Angeles County, CA
County and State
Name of multiple listing (if applicable)

Section number ___7 Page _220

medium pitch. Roof features include wide, boxed eaves, and canted fascia boards. The property is moderately sloped and includes an integral three-car garage. Alterations include: security gate added to porch, security window bars.

1649. 4837 Southridge Ave Non-Contributor

This property is a single-family residence built in 1964. It is a Non-Contributor to the View Park Historic District because it is obscured by wall and heavy vegetation.

1650. 4840 Southridge Ave Contributor

This is a one-story single-family residence constructed in 1959 in the Contemporary Ranch style. It is clad with smooth stucco, and capped with a composition shingle, cross-hipped roof with a medium pitch. Roof features include wide, boxed eaves, and canted fascia boards. The property is moderately sloped and includes an integral three-car garage. Alterations include: garage door replaced, non-original door, replacement windows.

1651. 4845 Southridge Ave Non-Contributor

This property is a single-family residence built in 1960 in the Contemporary Ranch style. It is a Non-Contributor to the View Park Historic District because it has been altered. Alterations include: addition to upper story, landscape/hardscape altered, non-original door, security gate added to porch, some replacement windows, driveway replaced with pavers.

1652. 4848 Southridge Ave Contributor

This is a one-story single-family residence constructed in 1959 in the Contemporary Ranch style. It is clad with smooth stucco and fieldstone, and capped with a composition shake, cross-hipped roof with a medium pitch. Roof features include wide, boxed eaves. The property is moderately sloped and includes an integral three-car garage. Alterations include: garage door replaced, non-original door, replacement windows.

1653. 4853 Southridge Ave Contributor

This is a one-story single-family residence constructed in 1962 in the Contemporary Ranch style. It is clad with textured stucco and wood vertical board, and capped with a composition shingle, front-gable roof with a low pitch. Roof features include wide, boxed eaves, and fascia boards. The property is moderately sloped and includes an integral two-car garage. Alterations include: garage door replaced, replacement windows.

1654. 4856 Southridge Ave Contributor

This is a one-story single-family residence constructed in 1959 in the Oriental Ranch style. It is clad with textured stucco and fieldstone, and capped with a composition shingle, cross-hipped roof with a medium pitch. Roof features include wide, boxed eaves, and canted fascia boards. The property is moderately sloped and includes an integral three-car garage. Alterations include: garage door replaced, security gate added to porch, security window bars.

1655. 4863 Southridge Ave Contributor

This is a two-story single-family residence constructed in 1965 in the Contemporary Ranch style. It is clad with smooth stucco and fieldstone, and capped with a composition shingle, cross-hipped roof with a low pitch. Roof features include wide, boxed eaves. The property is steeply sloped and includes an integral four-car garage. Alterations include: garage door replaced, non-original door, some replacement windows, window surrounds added, decorative elements added.

1656. 4864 Southridge Ave Contributor

This is a one-story single-family residence constructed in 1959 in the Contemporary Ranch style. It is clad with smooth stucco and fieldstone, and capped with a composition shingle, cross-hipped roof with a medium pitch. Roof features include wide eaves. The property is moderately sloped and includes an integral three-car garage.

National Register of Historic Places Continuation Sheet

View Park Historic District
Name of Property
Los Angeles County, CA
County and State
Name of multiple listing (if applicable)

Section number ___7 Page _221_

Alterations include: replacement windows, security door added.

1657. 4904 Southridge Ave Contributor

This is a one-story single-family residence constructed in 1958 in the Traditional Ranch style. It is clad with board and batten, wood clapboard, smooth stucco, and brick, and capped with a composition tile, cross-gable roof with a medium pitch. Roof features include wide eaves, and exposed purlins and rafter tails. The property is moderately sloped and includes an integral three-car garage. Alterations include: incompatible roofing material, security gate added to porch, security window bars, some replacement windows.

1658. 4912 Southridge Ave Contributor

This is a one-story single-family residence constructed in 1959 in the Traditional Ranch style. It is clad with wood clapboard, wood vertical board, smooth stucco, and fieldstone, and capped with a composition shake, cross gable-on-hip roof with a medium pitch. Roof features include exposed purlins and rafter tails. The property is moderately sloped and includes an integral three-car garage. Alterations include: no major alterations.

1659. 4919 Southridge Ave Contributor

This is a one-story single-family residence constructed in 1965 in the Contemporary Ranch style. It is clad with smooth stucco and brick, and capped with a composition shingle, cross-hipped roof with a medium pitch. Roof features include wide, boxed eaves. The property is moderately sloped and includes an integral two-car garage. Alterations include: garage door replaced.

1660. 4920 Southridge Ave Non-Contributor

This property is a single-family residence built in 1962. It is a Non-Contributor to the View Park Historic District because it has been altered. Alterations include: completely altered from its original appearance.

1661. 4928 Southridge Ave Contributor

This is a one-story single-family residence constructed in 1959 in the Contemporary Ranch style. It is clad with smooth stucco and fieldstone, and capped with a composition shake, cross-hipped roof with a medium pitch. Roof features include wide, boxed eaves, and canted fascia boards. The property is moderately sloped and includes an integral three-car garage. Alterations include: garage door replaced, non-original door, replacement windows, security gate added to porch, driveway modified.

1662. 4929 Southridge Ave Contributor

This is a one-story single-family residence constructed in 1963 in the Contemporary Ranch style. It is clad with smooth stucco and fieldstone, and capped with a rock surface, cross-hipped roof with a medium pitch. Roof features include wide, boxed eaves, and fascia boards. The property is moderately sloped and includes an integral two-car garage. Alterations include: garage door replaced, security gate added to porch.

1663. 4936 Southridge Ave Contributor

This is a one-story single-family residence constructed in 1959 in the Contemporary Ranch style. It is clad with textured stucco and fieldstone, and capped with a composition shingle, cross-hipped roof with a medium pitch. Roof features include wide, boxed eaves, and canted fascia boards. The property is moderately sloped and includes an integral three-car garage. Alterations include: garage door replaced, non-original door, replacement windows, driveway modified.

1664. 4939 Southridge Ave Non-Contributor

This property is a single-family residence built in 1960 in the Contemporary Ranch style. It is a Non-Contributor to the View Park Historic District because it has been altered. Alterations include: addition over garage, some replacement windows, stucco over original wall finish.

OMB No. 1024-0018

United States Department of the Interior National Park Service

National Register of Historic Places Continuation Sheet

View Park Historic District
Name of Property
Los Angeles County, CA
County and State
Name of multiple listing (if applicable)

	Section	number	7	Page	222
--	---------	--------	---	------	-----

1665. 4944 Southridge Ave

Non-Contributor

This property is a single-family residence built in 1978. It is a Non-Contributor to the View Park Historic District because it was constructed outside the period of significance.

1666. 4949 Southridge Ave

Contributor

This is a one-story single-family residence constructed in 1959 in the Contemporary Ranch style. It is clad with smooth stucco and fieldstone, and capped with a composition shingle, cross-hipped roof with a low pitch. Roof features include wide, boxed eaves, and canted fascia boards. The property is generally flat and level and includes an integral three-car garage. Alterations include: security gate added to porch.

1667. 4955 Southridge Ave

Contributor

This is a one-story single-family residence constructed in 1963 in the Contemporary Ranch style. It is clad with smooth stucco and fieldstone, and capped with a composition shake, cross-hipped roof with a medium pitch. Roof features include boxed eaves, and canted fascia boards. The property is on a sloped corner and includes an integral two-car garage and carport. Alterations include: garage door replaced.

1668. 4956 Southridge Ave

Non-Contributor

This property is a single-family residence built in 1985. It is a Non-Contributor to the View Park Historic District because it was constructed outside the period of significance.

National Register of Historic Places Continuation Sheet

View Park Historic District
Name of Property
Los Angeles County, CA
County and State
Name of multiple listing (if applicable)

Section number ___7 Page _223

Stocker Street

1669. 3618 Stocker St

Contributor

This is a two-story multi-family residence (an apartment house) constructed in 1941 in the Minimal Traditional style with French Revival elements. It is clad with textured stucco, and capped with a composition shingle, cross-hipped roof with a medium pitch. Roof features include dormers. The property is on a corner. Alterations include: security doors added.

1670. 3662 Stocker St

Contributor

This is a one-story single-family residence constructed in 1941 in the American Colonial Revival Ranch style. It is clad with wood clapboard and smooth stucco, and capped with a composition shingle, side-gable roof with a medium pitch. Roof features include dormers. The property is generally flat and level and includes a detached two-car garage. Alterations include: driveway expanded, garage door replaced, security window bars, breezeway added between garage and residence.

1671. 3668 Stocker St

Contributor

This is a two-story multi-family residence (an apartment house) constructed in 1968 in the Mid-Century Modern style. It is clad with textured stucco and wood vertical board, and capped with a rolled asphalt, flat roof with a flat pitch. Roof features include wide, boxed eaves. The property is on a corner and includes a detached garage. Alterations include: security window bars.

1672. 3736 Stocker St

Contributor

This is a two-story multi-family residence (an apartment house) constructed in 1962 in the Mid-Century Modern style. It is clad with textured stucco and tile, and capped with a rolled asphalt, flat roof with a flat pitch. The property is on a corner and includes an integral carports and garage. Alterations include: no major alterations.

1673. 3836 Stocker St

Contributor

This is a two-story multi-family residence (an apartment house) constructed in 1950 in the Mid-Century Modern style. It is clad with textured stucco, and capped with a composition shingle, cross-hipped roof with a low pitch. Roof features include wide, boxed eaves. The property is on a corner with integrated and detached garages. Alterations include: garage door replaced, perimeter fence added, security gate added to porch, stucco over original wall finish.

National Register of Historic Places Continuation Sheet

View Park Historic District
Name of Property
Los Angeles County, CA
County and State
Name of multiple listing (if applicable)

Section number ___7 Page _224

Valley Ridge Avenue

1674. 4515 Valley Ridge Ave Non-Contributor

This property is a single-family residence built in 1979. It is a Non-Contributor to the View Park Historic District because it was constructed outside the period of significance.

1675. 4525 Valley Ridge Ave Non-Contributor

This property is a single-family residence built in 1980. It is a Non-Contributor to the View Park Historic District because it was constructed outside the period of significance.

1676. 4532 Valley Ridge Ave Non-Contributor

This property is a single-family residence built in 1982. It is a Non-Contributor to the View Park Historic District because it was constructed outside the period of significance.

1677. 4535 Valley Ridge Ave Non-Contributor

This property is a single-family residence built in 1985. It is a Non-Contributor to the View Park Historic District because it was constructed outside the period of significance.

1678. 4536 Valley Ridge Ave Non-Contributor

This property is a single-family residence built in 2001. It is a Non-Contributor to the View Park Historic District because it was constructed outside the period of significance.

1679. 4541 Valley Ridge Ave Non-Contributor

This property is a single-family residence built in 1976. It is a Non-Contributor to the View Park Historic District because it was constructed outside the period of significance.

1680. 4840 Valley Ridge Ave Non-Contributor

This property is a single-family residence built in 2005. It is a Non-Contributor to the View Park Historic District because it was constructed outside the period of significance.

1681. 4842 Valley Ridge Ave Contributor

This is a one-story single-family residence constructed in 1954 in the Traditional Ranch style. It is clad with board and batten, brick, smooth stucco, and wood channel drop siding, and capped with a composition shingle, cross gable-on-hip roof with a medium pitch. Roof features include exposed purlins, and open eaves. The property is generally flat and level and includes an integral two-car garage. Alterations include: garage door replaced, landscape/hardscape altered, non-original door, replacement windows, security door added, security window bars.

OMB No. 1024-0018

United States Department of the InteriorNational Park Service

National Register of Historic Places Continuation Sheet

View Park Historic District
Name of Property
Los Angeles County, CA
County and State
Name of multiple listing (if applicable)

Section number ___7 Page _225

Valleydale Avenue

1682. 4905 Valleydale Ave

Contributor

This is a one-story single-family residence constructed in 1956 in the Traditional Ranch style. It is clad with brick, board and batten and smooth stucco, and capped with a composition tile, cross gable-on-hip roof with a medium pitch. Roof features include wide, open eaves, and a decorative roof vent. The property is on a sloped corner and includes an integral two-car garage. Alterations include: incompatible roofing material, non-original door, replacement windows.

1683. 4911 Valleydale Ave

Contributor

This is a one-story single-family residence constructed in 1957 in the Contemporary Ranch style. It is clad with smooth stucco and fieldstone, and capped with a composition shingle, cross-hipped roof with a medium pitch. Roof features include wide, boxed eaves, and canted fascia boards. The property is moderately sloped and includes an integral three-car garage. Alterations include: non-original door, security window bars.

1684. 4921 Valleydale Ave

Contributor

This is a one-story single-family residence constructed in 1960 in the Contemporary Ranch style. It is clad with smooth stucco, wood vertical board and flagstone, and capped with a composition shingle, combination roof with a medium pitch. Roof features include wide, boxed eaves, fascia boards, and a pierced roof. The property is moderately sloped and includes an integral two-car garage. Alterations include: garage door replaced, non-original door, some replacement windows.

1685. 4925 Valleydale Ave

Non-Contributor

This property is a single-family residence built in 1964. It is a Non-Contributor to the View Park Historic District because it has been altered. Alterations include: completely altered from its original appearance.

1686. 4926 Valleydale Ave

Contributor

This is a one-story single-family residence constructed in 1958 in the Mid-Century Modern style. It is clad with brick, wood clapboard and smooth stucco, and capped with a rolled asphalt, flat roof with a flat pitch. Roof features include wide, boxed eaves. The property is generally flat and level and includes an integral two-car garage. Alterations include: non-original door.

1687. 4930 Valleydale Ave

Contributor

This is a one-story single-family residence constructed in 1957 in the Contemporary Ranch style. It is clad with board and batten, fieldstone and smooth stucco, and capped with a clay tile, cross gable-on-hip roof with a medium pitch. Roof features include canted fascia boards, and wide, boxed eaves. The property is generally flat and level and includes an integral three-car garage. Alterations include: incompatible roofing material.

1688. 4939 Valleydale Ave

Contributor

This is a one-story single-family residence constructed in 1957 in the Oriental Ranch style. It is clad with smooth stucco, textured stucco and fieldstone, and capped with a composition shingle, cross-hipped roof with a medium pitch. Roof features include wide, boxed eaves, and canted fascia boards. The property is moderately sloped and includes an integral two-car garage. Alterations include: garage door replaced, security door added.

1689. 4949 Valleydale Ave

Contributor

This is a one-story single-family residence constructed in 1958 in the Oriental Ranch style. It is clad with smooth stucco and fieldstone, and capped with a composition shingle, cross gable-on-hip roof with a medium pitch. Roof features include wide, boxed eaves, exposed purlins, and canted fascia boards. The property is on a corner and

includes an integral three-car garage. Alterations include: landscape/hardscape altered, replacement windows,

NPS Form	10 000 0	(Dov	8/2002)
MPS Form	10-900-a	rkev.	8/ZUUZ1

OMB No. 1024-0018

United States Department of the Interior National Park Service

National Register of Historic Places Continuation Sheet

View Park Historic District
Name of Property
Los Angeles County, CA
County and State
Name of multiple listing (if applicable)

Section number	7	Page	226

security door added, solar panels added.

National Register of Historic Places Continuation Sheet

View Park Historic District
Name of Property
Los Angeles County, CA
County and State
Name of multiple listing (if applicable)

Section number ___7 Page _227

Vista De Oro Avenue

1690. 4814 Vista De Oro Ave Contributor

This is a two-story single-family residence constructed in 1938 in the Minimal Traditional style. It is clad with textured stucco and wood channel drop siding, and capped with a composition shake, side-gable roof with a medium pitch. Roof features include exposed rafter tails. The property is generally flat and level and includes an integral two-car garage. Alterations include: some replacement windows, driveway and walkway paved.

1691. 4815 Vista De Oro Ave Contributor

This is a one-story single-family residence constructed in 1940 in the Minimal Traditional style. It is clad with textured stucco and flagstone, and capped with a composition shingle, cross-hipped roof with a medium pitch. Roof features include a dovecote. The property is moderately sloped and includes an integral two-car garage. Alterations include: security door added, some replacement windows.

1692. 4820 Vista De Oro Ave Contributor

This is a two-story single-family residence constructed in 1939 in the Minimal Traditional style with Monterey Revival elements. It is clad with textured stucco, and capped with a composition shingle, cross-hipped roof with a medium pitch. Roof features include boxed eaves. The property is generally flat and level and includes a detached two-car garage. Alterations include: driveway gate added.

1693. 4821 Vista De Oro Ave Non-Contributor

This property is a single-family residence built in 1946. It is a Non-Contributor to the View Park Historic District because it has been altered. Alterations include: completely altered from its original appearance.

1694. 4826 Vista De Oro Ave Contributor

This is a two-story single-family residence constructed in 1946 in the American Colonial Revival style. It is clad with smooth stucco and wood channel drop siding, and capped with a composition shingle, side-gable roof with a medium pitch. Roof features include wall dormers. The property is generally flat and level and includes a detached two-car garage. Alterations include: driveway gate added, garage door replaced, some replacement windows.

1695. 4827 Vista De Oro Ave Contributor

This is a one-story single-family residence constructed in 1947 in the Minimal Traditional style. It is clad with board and batten, wood clapboard and brick, and smooth stucco, and capped with a composition shingle, cross-hipped roof with a low pitch. Roof features include boxed eaves. The property is moderately sloped and includes a detached two-car garage. Alterations include: non-original door, security window bars, some replacement windows.

1696. 4832 Vista De Oro Ave Contributor

This is a two-story single-family residence constructed in 1940 in the Minimal Traditional style. It is clad with smooth stucco, and capped with a composition shingle, cross-gable roof with a medium pitch. Roof features include boxed eaves. The property is generally flat and level and includes an integral two-car garage. Alterations include: perimeter fence added, replacement windows.

1697. 4833 Vista De Oro Ave Contributor

This is a two-story single-family residence constructed in 1950 in the Minimal Traditional style with American Colonial Revival elements. It is clad with wood clapboard, flagstone and smooth stucco, and capped with a composition shingle, cross-hipped and shed roof with a low pitch. Roof features include boxed eaves. The property is moderately sloped and includes an integral two-car garage. Alterations include: garage door replaced. 1698. 4838 Vista De Oro Ave

Contributor

National Register of Historic Places Continuation Sheet

View Park Historic District
Name of Property
Los Angeles County, CA
County and State
Name of multiple listing (if applicable)

Section number ___7 Page _228

This is a two-story single-family residence constructed in 1941 in the American Colonial Revival style. It is clad with textured stucco and wood shingle, and capped with a composition shingle, side-gable roof with a low pitch. Roof features include open eaves. The property is generally flat and level and includes an integral two-car garage. Alterations include: garage door replaced.

1699, 4839 Vista De Oro Ave Contributor

This is a two-story single-family residence constructed in 1953 in the Minimal Traditional style with Spanish Colonial Revival elements. It is clad with textured stucco, and capped with a composition shingle, cross-hipped roof with a low pitch. Roof features include exposed rafter tails. The property is moderately sloped and includes an integral two-car garage. Alterations include: non-original door.

1700. 4844 Vista De Oro Ave Contributor

This is a two-story single-family residence constructed in 1941 in the American Colonial Revival style. It is clad with smooth stucco, wood clapboard and flagstone, and capped with a composition shingle, side-gable roof with a medium pitch. Roof features include boxed eaves. The property is generally flat and level and includes a detached two-car garage. Alterations include: driveway gate added, non-original door.

1701. 4847 Vista De Oro Ave Contributor

This is a one-story single-family residence constructed in 1947 in the Minimal Ranch style. It is clad with smooth stucco, flagstone and wood channel drop siding, and capped with a composition shingle, cross-gable on hip roof with a steep pitch. Roof features include open eaves, and flared eaves. The property is moderately sloped and includes an integral two-car garage. Alterations include: garage door replaced, non-original door.

1702. 4850 Vista De Oro Ave Contributor

This is a two-story single-family residence constructed in 1940 in the American Colonial Revival style. It is clad with wood shingle, and capped with a composition shingle, side-gable roof with a medium pitch. The property is generally flat and level and includes a detached two-car garage. Alterations include: driveway gate added, security window bars, some replacement windows.

1703. 4851 Vista De Oro Ave Contributor

This is a one-story single-family residence constructed in 1948 in the Minimal Ranch style. It is clad with smooth stucco, wood shingle and wood channel drop siding, and capped with a composition shingle, cross-gable on hip roof with a steep pitch. Roof features include exposed rafter tails, and flared eaves. The property is moderately sloped and includes an integral two-car garage. Alterations include: replacement windows.

1704. 4856 Vista De Oro Ave Contributor

This is a two-story single-family residence constructed in 1939 in the Minimal Traditional style. It is clad with textured stucco, wood clapboard and fieldstone, and capped with a composition shingle, cross-hipped roof with a medium pitch. Roof features include boxed eaves. The property is generally flat and level and includes an integral two-car garage. Alterations include: some replacement windows.

1705. 4857 Vista De Oro Ave Contributor

This is a two-story single-family residence constructed in 1949 in the Tudor Revival style. It is clad with textured stucco, half timbering, brick, and wood clapboard, and capped with a composition shingle, cross-gable roof with a steep pitch. Roof features include wall dormers. The property is moderately sloped and includes an integral two-car garage. Alterations include: garage door replaced, non-original door, some replacement windows.

1706. 4863 Vista De Oro Ave Contributor

This is a split level single-family residence constructed in 1949 in the Minimal Traditional style. It is clad with wood

National Register of Historic Places Continuation Sheet

View Park Historic District
Name of Property
Los Angeles County, CA
County and State
Name of multiple listing (if applicable)

Section number 7 Page 229

channel drop siding, textured stucco and brick, and capped with a composition shingle, cross-gable roof with a medium pitch. Roof features include boxed eaves, and a wall dormer. The property is moderately sloped and includes an integral two-car garage. Alterations include: garage door replaced, replacement windows, stucco over original wall finish.

1707. 4864 Vista De Oro Ave Contributor

This is a two-story single-family residence constructed in 1942 in the Spanish Colonial Revival style. It is clad with textured stucco, and capped with a clay tile, cross-gable and shed roof with a medium pitch. Roof features include exposed purlins and rafter tails. The property is generally flat and level and includes a detached two-car garage. Alterations include: garage door replaced, landscape/hardscape altered, perimeter fence added, replacement windows.

1708, 4869 Vista De Oro Ave Contributor

This is a one-story single-family residence constructed in 1950 in the Minimal Ranch style. It is clad with smooth stucco and fieldstone, and capped with a composition shingle, cross-hipped roof with a medium pitch. Roof features include boxed eaves. The property is moderately sloped and includes an integral two-car garage. Alterations include: garage door replaced, some replacement windows.

1709. 4874 Vista De Oro Ave Contributor

This is a one-story single-family residence constructed in 1941 in the Minimal Traditional style. It is clad with textured stucco and fieldstone, and capped with a composition tile, combination gable and hipped roof with a medium pitch. Roof features include open eaves, and a tower. The property is generally flat and level and includes a detached two-car garage. Alterations include: driveway gate added, entry floor veneered with stone, incompatible roofing material, non-original door, replacement windows, walkway veneered with stone.

1710. 4875 Vista De Oro Ave Contributor

This is a two-story single-family residence constructed in 1948 in the Minimal Traditional style with Dutch Colonial Revival elements. It is clad with wood clapboard, smooth stucco and fieldstone, and capped with a composition shingle, combination gambrel and gable roof with a medium pitch. Roof features include boxed eaves, and wall dormers. The property is generally flat and level and includes an integral two-car garage. Alterations include: garage door replaced, non-original door, some replacement windows.

1711. 4900 Vista De Oro Ave Non-Contributor

This property is a single-family residence built in 1941. It is a Non-Contributor to the View Park Historic District because it has been altered. Alterations include: completely altered from its original appearance.

1712. 4907 Vista De Oro Ave Non-Contributor

This property is a single-family residence built in 1942. It is a Non-Contributor to the View Park Historic District because it has been altered. Alterations include: completely altered from its original appearance.

1713. 4910 Vista De Oro Ave Contributor

This is a one-story single-family residence constructed in 1939 in the Minimal Traditional style with Spanish Colonial Revival elements. It is clad with textured stucco and flagstone, and capped with a clay tile, cross-hipped roof with a medium pitch. Roof features include scalloped bargeboards. The property is generally flat and level and includes an integral two-car garage. Alterations include: entry floor veneered with stone, garage door replaced, replacement windows, walkway veneered with stone, roof material is possibly unoriginal.

1714. 4911 Vista De Oro Ave Contributor

This is a one-story single-family residence constructed in 1939 in the Minimal Traditional style. It is clad with smooth stucco and wood clapboard, and capped with a composition shingle, cross-hipped roof with a medium

National Register of Historic Places Continuation Sheet

View Park Historic District
Name of Property
Los Angeles County, CA
County and State
Name of multiple listing (if applicable)

Section number ___7 Page _230

pitch. Roof features include open eaves. The property is generally flat and level and includes a detached two-car garage and porte cochere. Alterations include: garage door replaced, some replacement windows.

1715. 4916 Vista De Oro Ave Contributor

This is a one-story single-family residence constructed in 1940 in the Minimal Traditional style. It is clad with textured stucco, wood clapboard and brick, and capped with a composition shingle, cross-hipped roof with a low pitch. Roof features include boxed eaves. The property is generally flat and level and includes a detached two-car garage. Alterations include: driveway gate added, garage door replaced, security window bars, shutters removed.

1716. 4917 Vista De Oro Ave Contributor

This is a one-story single-family residence constructed in 1947 in the Minimal Ranch style. It is clad with textured stucco, fieldstone and board and batten, and capped with a composition shingle, cross-hipped roof with a medium pitch. Roof features include open eaves. The property is generally flat and level and includes an integral two-car garage. Alterations include: garage door replaced, landscape/hardscape altered, non-original door, some replacement windows.

1717. 4923 Vista De Oro Ave Contributor

This is a one-story single-family residence constructed in 1939 in the Minimal Traditional style. It is clad with smooth stucco, flagstone and wood channel drop siding, and capped with a composition shingle, cross-hipped roof with a medium pitch. Roof features include boxed eaves. The property is generally flat and level and includes an integral two-car garage. Alterations include: entry steps veneered with brick, possible stone veneer, some replacement windows.

1718. 4924 Vista De Oro Ave Contributor

This is a one-story single-family residence constructed in 1949 in the American Colonial Revival Ranch style. It is clad with smooth stucco, flagstone and wood channel drop siding, and capped with a composition shingle, crossgable roof with a medium pitch. Roof features include dormers, and a decorative roof vent. The property is generally flat and level and includes an integral two-car garage. Alterations include: garage door replaced, security door added, security window bars, some replacement windows.

1719. 4933 Vista De Oro Ave Contributor

This is a one-story single-family residence constructed in 1954 in the Minimal Traditional style. It is clad with wood vertical board, smooth stucco and brick, and capped with a composition shake, cross-hipped roof with a medium pitch.Roof features include boxed eaves. The property is moderately sloped and includes an integral two-car garage. Alterations include: garage door replaced.

1720. 4934 Vista De Oro Ave Contributor

This is a one-story single-family residence constructed in 1947 in the Minimal Traditional style. It is clad with textured stucco, brick and wood clapboard, and capped with a composition shingle, cross-gable roof with a medium pitch. Roof features include exposed rafter tails. Alterations include: driveway gate added, some replacement windows.

1721, 4939 Vista De Oro Ave Contributor

This is a one-story single-family residence constructed in 1948 in the Minimal Traditional style. It is clad with smooth stucco and flagstone, and capped with a composition shingle, cross-hipped roof with a medium pitch.

Roof features include exposed rafter tails. The property is moderately sloped and includes an integral two-car garage. Alterations include: no major alterations.

1722. 4943 Vista De Oro Ave

Contributor

National Register of Historic Places Continuation Sheet

View Park Historic District
Name of Property
Los Angeles County, CA
County and State
Name of multiple listing (if applicable)

Section number ___7 Page _231

This is a two-story single-family residence constructed in 1951 in the Minimal Traditional style with Tudor Revival elements. It is clad with textured stucco, half timbering, wood clapboard, and brick, and capped with a composition shingle, combination gable and hipped roof with a medium pitch. Roof features include exposed rafter tails, and dormers. The property is moderately sloped and includes an integral three-car garage. Alterations include: security window bars.

1723, 4951 Vista De Oro Ave Contributor

This is a one-story single-family residence constructed in 1940 in the Minimal Traditional style. It is clad with wood channel drop siding, flagstone and textured stucco, and capped with a composition shingle, cross-hipped roof with a medium pitch. Roof features include boxed eaves. The property is moderately sloped and includes an integral two-car garage. Alterations include: security door added, security window bars.

1724. 4957 Vista De Oro Ave Contributor

This is a one-story single-family residence constructed in 1940 in the Minimal Traditional style. It is clad with textured stucco and wood channel drop siding, and capped with a composition shingle, combination gable and hipped roof with a medium pitch. The property is moderately sloped and includes an integral two-car garage. Alterations include: garage door replaced, replacement windows, security window bars.

1725. 4965 Vista De Oro Ave Contributor

This is a one-story single-family residence constructed in 1948 in the Minimal Traditional style. It is clad with textured stucco and flagstone, and capped with a composition shingle, cross-hipped roof with a low pitch. Roof features include boxed eaves. The property is moderately sloped and includes an integral two-car garage. Alterations include: garage door replaced, stucco over original wall finish.

1726, 4971 Vista De Oro Ave Contributor

This is a one-story single-family residence constructed in 1949 in the Minimal Traditional style. It is clad with textured stucco, brick and wood channel drop siding, and capped with a wood shake, hipped roof with a medium pitch. Roof features include boxed eaves. The property is moderately sloped and includes an integral two-car garage. Alterations include: security window bars.

1727. 4972 Vista De Oro Ave Contributor

This is a one-and-a-half-story single-family residence constructed in 1940 in the Minimal Traditional style. It is clad with textured stucco, wood channel drop siding and brick, and capped with a composition shingle, hipped roof with a medium pitch. Roof features include open eaves. The property is moderately sloped and includes an integral two-car garage. Alterations include: non-original door, porch rail added, some replacement windows.

1728. 4979 Vista De Oro Ave Contributor

This is a one-and-a-half-story single-family residence constructed in 1940 in the Minimal Traditional style. It is clad with wood channel drop siding and smooth stucco, and capped with a composition shingle, combination gable and hipped roof with a medium pitch. Roof features include boxed eaves. The property is moderately sloped and includes an integral two-car garage. Alterations include: garage door replaced, non-original door, some replacement windows.

1729. 4982 Vista De Oro Ave Contributor

This is a one-story single-family residence constructed in 1941 in the Contemporary Ranch style. It is clad with textured stucco, and capped with a composition shingle, gable-on-hip roof with a low pitch. Roof features include wide eaves. The property is on a sloped corner and includes an integral two-car garage. Alterations include: security door added.

National Register of Historic Places Continuation Sheet

View Park Historic District
Name of Property
Los Angeles County, CA
County and State
Name of multiple listing (if applicable)

Section number ___7 Page _232

West 48th Street

1730. 3454 W 48th St

Contributor

This is a two-story single-family residence constructed in 1930 in the Spanish Colonial Revival style. It is clad with textured stucco, and capped with a clay tile, combination roof with a medium pitch. The property is moderately sloped with two detached and includes a two-car garage. Alterations include: stucco over original wall finish, balcony infilled during period of significance, perimeter wall added.

1731. 3464 W 48th St

Contributor

This is a one-and-a-half-story single-family residence constructed in 1925 in the Tudor Revival style. It is clad with smooth stucco, half timbering and brick, and capped with a composition shingle, combination gable and hipped roof with a steep pitch. Roof features include bargeboards, and exposed rafter tails. The property is moderately sloped and includes an integral two-car garage. Alterations include: awning added.

1732. 3470 W 48th St

Contributor

This is a one-and-a-half-story single-family residence constructed in 1937 in the Minimal Traditional style. It is clad with textured stucco, and capped with a composition shingle, hipped roof with a medium pitch. The property is moderately sloped and includes an integral three-car garage. Alterations include: landscape/hardscape altered, stucco over original wall finish.

1733. 3476 W 48th St

Contributor

This is a one-story single-family residence constructed in 1925 in the Spanish Colonial Revival style. It is clad with smooth stucco, and capped with a clay tile, cross-gable roof with a medium pitch. Roof features include exposed rafter tails, and an arched wingwall over driveway. The property is moderately sloped and includes a detached two-car garage. Alterations include: driveway gate added, security door added, some replacement windows, railing along driveway added.

1734. 3500 W 48th St

Contributor

This is a two-story single-family residence constructed in 1934 in the Spanish Colonial Revival style. It is clad with smooth stucco, and capped with a clay tile, cross-gable roof with a medium pitch. Roof features include exposed rafter tails. The property is moderately sloped and includes a detached two-car garage and porte cochere. Alterations include: decorative elements added, driveway gate added, garage door replaced, some replacement windows, walkway tiled.

1735. 3506 W 48th St

Non-Contributor

This property is a single-family residence built in 1949. It is a Non-Contributor to the View Park Historic District because it has been altered. Alterations include: landscape/hardscape altered, replacement windows, security door added, stucco over original wall finish.

1736. 3512 W 48th St

Contributor

This is a one-story single-family residence constructed in 1946 in the Minimal Traditional style. It is clad with smooth stucco, and capped with a composition shingle, cross-hipped roof with a medium pitch. Roof features include exposed rafter tails. The property is moderately sloped and includes a detached two-car garage. Alterations include: driveway gate added, replacement windows, security door added, security window bars.

1737. 3518 W 48th St

Contributor

This is a one-story single-family residence constructed in 1947 in the Minimal Traditional style. It is clad with smooth stucco, and capped with a composition shingle, cross-hipped roof with a medium pitch. Roof features

include boxed eaves. The property is moderately sloped and includes an integral two-car garage. Alterations

National Register of Historic Places Continuation Sheet

View Park Historic District
Name of Property
Los Angeles County, CA
County and State
Name of multiple listing (if applicable)

Section number	7	Page	233	

include: landscape/hardscape altered.

1738. 3522 W 48th St

Non-Contributor

This property is a single-family residence built in 1927. It is a Non-Contributor to the View Park Historic District because it has been altered. Alterations include: decorative elements added, garage door replaced, landscape/hardscape altered, some replacement windows, stone veneer over original wall finish, windows resized, entry veneered.

National Register of Historic Places Continuation Sheet

View Park Historic District
Name of Property
Los Angeles County, CA
County and State
Name of multiple listing (if applicable)

Section number ___7 Page _234

West Boulevard

1739. 4915 West Blvd

Contributor

This is a one-story single-family residence constructed in 1930 in the Spanish Colonial Revival style. It is clad with textured stucco, and capped with a clay tile, combination roof with a medium pitch. Roof features include a tower, clipped gable, exposed rafter tails, and bargeboards. The property is generally flat and level and includes a detached two-car garage and porte cochere. Alterations include: driveway gate added, landscape/hardscape altered, security door added, some replacement windows.

1740. 4916 West Blvd

Contributor

This is a two-story single-family residence constructed in 1932 in the Spanish Colonial Revival style. It is clad with textured stucco, and capped with a clay tile, combination roof with a medium pitch. Roof features include exposed rafter tails. The property is generally flat and level and includes a detached two-car garage. Alterations include: awning added, driveway gate added, garage door replaced, security window bars, some replacement windows, stucco over original wall finish, walkway and entry clad with brick and stone veneer.

1741, 4919 West Blvd

Contributor

This is a one-story single-family residence constructed in 1938 in the Minimal Traditional style. It is clad with textured stucco, and capped with a composition shingle, cross-hipped roof with a low pitch. The property is generally flat and level and includes an integral two-car garage. Alterations include: no major alterations.

1742. 4922 West Blvd

Non-Contributor

This property is a single-family residence built in 1948 in the Minimal Traditional style. It is a Non-Contributor to the View Park Historic District because it has been altered. Alterations include: awning added, garage door replaced, landscape/hardscape altered, replacement windows, security door added, garage finished with textured stucco.

1743. 4925 West Blvd

Contributor

This is a one-story single-family residence constructed in 1937 in the Minimal Traditional style. It is clad with textured stucco and wood vertical board, and capped with a composition shingle, cross-gable roof with a steep pitch. Roof features include boxed eaves. The property is generally flat and level and includes a detached two-car garage. Alterations include: driveway gate added, some replacement windows.

1744. 4928 West Blvd

Contributor

This is a one-story single-family residence constructed in 1928 in the Tudor Revival style. It is clad with textured stucco, and capped with a composition shingle, cross-gable roof with a steep pitch. Roof features include rolled and flared eaves, and an arched wingwall over driveway. The property is generally flat and level and includes a detached garage. Alterations include: awning added, driveway gate added, security door added, some replacement windows.

1745. 5002 West Blvd

Contributor

This is a two-story single-family residence constructed in 1932 in the Spanish Colonial Revival style. It is clad with smooth stucco and wood vertical board, and capped with a clay tile, combination roof with a medium pitch. The property is generally flat and level and includes a detached two-car garage. Alterations include: driveway gate added, landscape/hardscape altered, porch rail added, security door added, some replacement windows, enclosed second story porch on primary elevarion.

1746. 5005 West Blvd

Contributor

This is a one-story single-family residence constructed in 1925 in the Spanish Colonial Revival style. It is clad with textured stucco, and capped with a clay tile and composition shingle, combination roof with a medium pitch. Roof features include a parapet wall, and an arched wingwall over driveway. The property is generally flat and level and

OMB No. 1024-0018

United States Department of the Interior National Park Service

National Register of Historic Places Continuation Sheet

View Park Historic District
Name of Property
Los Angeles County, CA
County and State
Name of multiple listing (if applicable)

Section number ___7 Page _235

includes a detached two-car garage. Alterations include: driveway gate added, landscape/hardscape altered, porch rail added, security door added, security window bars, some replacement windows.

1747. 5006 West Blvd Contributor

This is a one-story single-family residence constructed in 1926 in the Spanish Colonial Revival style. It is clad with smooth stucco, and capped with a clay tile, combination roof with a medium pitch. The property is generally flat and level. Alterations include: landscape/hardscape altered, non-original door, entry appears to have been altered.

1748. 5011 West Blvd Contributor

This is a one-story single-family residence constructed in 1928 in the Spanish Colonial Revival style. It is clad with textured stucco, and capped with a composition shingle, combination roof with a medium pitch. Roof features include exposed rafter tails. The property is generally flat and level and includes a detached two-car garage and porte cochere. Alterations include: security window bars, some replacement windows, trellis under eave.

1749. 5012 West Blvd Contributor

This is a one-story single-family residence constructed in 1933 in the Spanish Colonial Revival style. It is clad with smooth stucco, and capped with a clay tile, combination roof with a medium pitch. Roof features include exposed rafter tails. The property is generally flat and level and includes a detached two-car garage. Alterations include: awning added, security window bars, gate added to front entry.

1750. 5014 West Blvd Contributor

This is a one-story single-family residence constructed in 1935 in the Spanish Colonial Revival style. It is clad with textured stucco, and capped with a clay tile, cross-gable roof with a medium pitch. Roof features include a tower, exposed purlins, and scalloped bargeboards. The property is generally flat and level and includes a detached two-car garage. Alterations include: awning added, landscape/hardscape altered, security door added, security window bars.

1751. 5015 West Blvd Contributor

This is a one-story single-family residence constructed in 1926 in the Spanish Colonial Revival style. It is clad with textured stucco, and capped with a clay tile, combination roof with a medium pitch. Roof features include a parapet wall, and an arched wingwall over driveway. The property is moderately sloped and includes a detached two-car garage. Alterations include: porch rail added, security door added, security window bars, some replacement windows.

1752. 5021 West Blvd Contributor

This is a two-story single-family residence constructed in 1925 in the Spanish Colonial Revival style. It is clad with smooth stucco, and capped with a clay tile, cross-gable roof with a medium pitch. Roof features include exposed purlins and rafter tails. The property is moderately sloped and includes a detached two-car garage. Alterations include: porch rail added, security window bars, some replacement windows.

1753. 5027 West Blvd Contributor

This is a two-story single-family residence constructed in 1932 in the Spanish Colonial Revival style. It is clad with textured stucco, and capped with a clay tile, cross-gable roof with a low pitch. Roof features include a tower, and exposed rafter tails. The property is generally flat and level and includes a detached two-car garage. Alterations include: security window bars, non-original secondary door.

1754. 5105 West Blvd Contributor

This is a two-story single-family residence constructed in 1927 in the Spanish Colonial Revival style. It is clad with textured stucco, and capped with a clay tile, combination roof with a medium pitch. The property is generally flat and level and includes an integral one-car garage. Alterations include: no major alterations.

National Register of Historic Places Continuation Sheet

View Park Historic District
Name of Property
Los Angeles County, CA
County and State
Name of multiple listing (if applicable)

Section number 7 Page 236

1755. 5108 West Blvd

Contributor

This is a one-story single-family residence constructed in 1939 in the Minimal Traditional style. It is clad with textured stucco and brick, and capped with a composition shingle, cross-hipped roof with a medium pitch. The property is generally flat and level. Alterations include: driveway gate added, replacement windows, security door added, security window bars.

1756. 5109 West Blvd

Contributor

This is a one-story single-family residence constructed in 1935 in the Minimal Traditional style. It is clad with smooth stucco, wood vertical board and wood clapboard, and capped with a composition shingle, cross-gable roof with a medium pitch. Roof features include exposed, decorative rafter tails. The property is generally flat and level and includes a detached two-car garage. Alterations include: driveway gate added.

National Register of Historic Places Continuation Sheet

View Park Historic District
Name of Property
Los Angeles County, CA
County and State
Name of multiple listing (if applicable)

Section number ___7 Page _237

Westmount Avenue

1757. 3452 Westmount Ave Contributor

This is a two-story single-family residence constructed in 1926 in the Spanish Colonial Revival style. It is clad with smooth stucco, and capped with a clay tile, combination roof with a medium pitch. Roof features include exposed rafter tails. The property is on a corner and includes a detached garage. Alterations include: awning added, entry steps tiled, some replacement windows, walkway tiled, second story porch enclosed.

1758. 3456 Westmount Ave Contributor

This is a one-story single-family residence constructed in 1927 in the Spanish Colonial Revival style. It is clad with smooth stucco and half timbering, and capped with a clay tile, combination cross-gable and flat roof with a medium and flat pitch. Roof features include a tower, and an arched wingwall over driveway. The property is generally flat and level and includes a detached two-car garage. Alterations include: driveway gate added, landscape/hardscape altered.

1759. 3459 Westmount Ave Contributor

This is a one-story single-family residence constructed in 1925 in the Tudor Revival style. It is clad with smooth stucco, and capped with a composition shingle, combination roof with a steep pitch. The property is generally flat and level and includes a detached two-car garage. Alterations include: security window bars, stucco over original wall finish, front entry veneered.

1760. 3464 Westmount Ave Contributor

This is a one-story single-family residence constructed in 1925 in the French Revival style. It is clad with textured stucco and half timbering, and capped with a composition shingle, combination gable and hipped roof with a medium pitch. Roof features include a tower. The property is generally flat and level and includes a detached garage. Alterations include: driveway gate added, landscape/hardscape altered, security door added, some replacement windows.

1761. 3465 Westmount Ave Non-Contributor

This property is a single-family residence built in 1925. It is a Non-Contributor to the View Park Historic District because it has been altered. Alterations include: garage door replaced, replacement windows, security door added, security window bars, front entry modified.

1762. 3471 Westmount Ave Non-Contributor

This property is a single-family residence built in 1925. It is a Non-Contributor to the View Park Historic District because it has been altered. Alterations include: brick veneer over original wall finish, driveway gate added, landscape/hardscape altered.

1763. 3472 Westmount Ave Contributor

This is a two-story single-family residence constructed in 1929 in the Spanish Colonial Revival style. It is clad with textured stucco, and capped with a clay tile, combination side-gable and hipped roof with a medium pitch. Roof features include a tower. The property is moderately sloped and includes a detached two-car garage. Alterations include: no major alterations.

1764. 3476 Westmount Ave Contributor

This is a one-story single-family residence constructed in 1925 in the Tudor Revival style. It is clad with textured stucco and half timbering, and capped with a composition shingle, combination gable and hipped roof with a steep pitch. The property is moderately sloped and includes a detached two-car garage. Alterations include: driveway gate added, replacement windows, walkway veneered with stone.

1765. 3477 Westmount Ave

Contributor

National Register of Historic Places Continuation Sheet

View Park Historic District
Name of Property
Los Angeles County, CA
County and State
Name of multiple listing (if applicable)

Section number ___7 Page _238

This is a one-story single-family residence constructed in 1925 in the Spanish Colonial Revival style. It is clad with smooth stucco, and capped with a clay tile, cross-gable roof with a medium pitch. The property is generally flat and level. Alterations include: addition to rear, driveway gate added.

1766. 3479 Westmount Ave Contributor

This is a one-story single-family residence constructed in 1934 in the Spanish Colonial Revival style. It is clad with smooth stucco, and capped with a clay tile, combination roof with a medium pitch. Roof features include a tower, exposed purlins and rafter tails, and scalloped bargeboards. The property is generally flat and level and includes a detached two-car garage and porte cochere. Alterations include: no major alterations.

1767. 3482 Westmount Ave Contributor

This is a one-story single-family residence constructed in 1926 in the Tudor Revival style. It is clad with textured stucco and half timbering, and capped with a composition shingle, cross-gable roof with a steep pitch. Roof features include bargeboards, flared eaves, and exposed rafter tails. The property is moderately sloped and includes a detached two-car garage. Alterations include: driveway gate added, some replacement windows.

1768. 3500 Westmount Ave Contributor

This is a one-story single-family residence constructed in 1924 in the Spanish Colonial Revival style. It is clad with textured stucco, and capped with a clay tile, cross-gable roof with a medium pitch. Roof features include an arched wingwall over driveway. The property is moderately sloped and includes a detached two-car garage. Alterations include: awning added, decorative elements added, driveway gate added, security door added, security window bars, walkway veneered with stone, gate added to porch.

1769. 3503 Westmount Ave Contributor

This is a one-story single-family residence constructed in 1938 in the Minimal Traditional style. It is clad with wood channel drop siding and flagstone, and capped with a composition shingle, cross-hipped roof with a medium pitch. Roof features include exposed rafter tails. The property is generally flat and level and includes a detached two-car garage. Alterations include: driveway gate added, replacement windows, security door added.

1770. 3506 Westmount Ave Contributor

This is a one-story single-family residence constructed in 1927 in the Tudor Revival style. It is clad with smooth stucco, and capped with a composition shingle, cross-gable roof with a steep pitch. Roof features include exposed rafter tails. The property is moderately sloped and includes a detached two-car garage. Alterations include: no major alterations.

1771. 3507 Westmount Ave Contributor

This is a one-story single-family residence constructed in 1925 in the Tudor Revival style. It is clad with smooth stucco and half timbering, and capped with a composition shingle, combination roof with a steep pitch. The property is moderately sloped and includes a detached two-car garage. Alterations include: awning added, replacement windows, window surrounds replaced.

1772. 3511 Westmount Ave Contributor

This is a one-story single-family residence constructed in 1939 in the Minimal Traditional style. It is clad with wood clapboard, smooth stucco and brick, and capped with a composition shingle, cross-hipped roof with a medium pitch. Roof features include boxed eaves, and a dovecote. The property is moderately sloped and includes an integral two-car garage. Alterations include: non-original secondary door, some replacement windows.

1773. 3512 Westmount Ave Non-Contributor

This property is a single-family residence built in 1925. It is a Non-Contributor to the View Park Historic District

National Register of Historic Places Continuation Sheet

View Park Historic District
Name of Property
Los Angeles County, CA
County and State
Name of multiple listing (if applicable)

Section number ___7 Page _239

because it has been altered. Alterations include: completely altered from its original appearance.

1774. 3518 Westmount Ave

Non-Contributor

This property is a single-family residence built in 1926. It is a Non-Contributor to the View Park Historic District because it has been altered. Alterations include: driveway gate added, entry modified, garage door replaced, non-original doors, security window bars, some replacement windows, windows filled in.

1775. 3519 Westmount Ave

Contributor

This is a one-story single-family residence constructed in 1925 in the Tudor Revival style. It is clad with textured stucco and half timbering, and capped with a composition shingle, cross-gable roof with a steep pitch. The property is generally flat and level and includes a detached two-car garage. Alterations include: landscape/hardscape altered, some replacement windows.

1776. 3524 Westmount Ave

Contributor

This is a one-story single-family residence constructed in 1925 in the Spanish Colonial Revival style. It is clad with smooth stucco, and capped with a clay tile, combination roof with a medium pitch. Roof features include open eaves. The property is moderately sloped and includes a detached two-car garage. Alterations include: driveway gate added.

1777, 3525 Westmount Ave

Contributor

This is a one-story single-family residence constructed in 1938 in the Minimal Traditional style. It is clad with smooth stucco, and capped with a composition shingle, cross-hipped roof with a medium pitch. The property is generally flat and level and includes a detached two-car garage. Alterations include: garage door replaced.

1778, 3530 Westmount Ave

Contributor

This is a one-story single-family residence constructed in 1927 in the Spanish Colonial Revival style. It is clad with smooth stucco, and capped with a clay tile, combination roof with a medium pitch. Roof features include a tower, and a clipped gable. The property is moderately sloped and includes a detached two-car garage and porte cochere. Alterations include: landscape/hardscape altered, non-original door.

1779. 3531 Westmount Ave

Contributor

This is a one-story single-family residence constructed in 1937 in the Minimal Traditional style. It is clad with textured stucco, and capped with a composition shingle, side-gable roof with a medium pitch. Roof features include exposed rafter tails. The property is generally flat and level and includes an integral two-car garage. Alterations include: garage door replaced, non-original door, replacement windows, stucco over original wall finish.

1780. 3538 Westmount Ave

Contributor

This is a two-story single-family residence constructed in 1939 in the Minimal Traditional style. It is clad with textured stucco, and capped with a hipped roof with a low pitch. The property is generally flat and level. Alterations include: driveway gate added, non-original door, some replacement windows, stucco over original wall finish.

1781. 3542 Westmount Ave

Contributor

This is a one-story single-family residence constructed in 1925 in the Tudor Revival style. It is clad with textured stucco and flagstone, and capped with a composition shingle, cross-gable roof with a steep pitch. Roof features

include flared eaves. The property is on a corner and includes an integral two-car garage. Alterations include: addition to rear, awning added, some replacement windows, porch enclosed during period of significance.

National Register of Historic Places Continuation Sheet

Section number <u>7</u>	Page	240
-------------------------	------	-----

View Park Historic District
Name of Property
Los Angeles County, CA
County and State
Name of multiple listing (if applicable)

#	Address	Year_Built	Contributor Status	APN
1	4176 Angeles Vista Blvd	1937	Contributor	5024003006
2	4179 Angeles Vista Blvd	1941	Contributor	5024002017
3	4184 Angeles Vista Blvd	1936	Contributor	5024003015
4	4188 Angeles Vista Blvd	1935	Contributor	5024003016
5	4191 Angeles Vista Blvd	1935	Contributor	5024002016
6	4192 Angeles Vista Blvd	1936	Contributor	5024003017
7	4197 Angeles Vista Blvd	1935	Contributor	5024002015
8	4198 Angeles Vista Blvd	1935	Non-Contributor	5024003018
9	4201 Angeles Vista Blvd	1935	Contributor	5024002014
10	4202 Angeles Vista Blvd	1936	Contributor	5024003019
11	4206 Angeles Vista Blvd	1934	Contributor	5024003020
12	4207 Angeles Vista Blvd	1937	Non-Contributor	5024002013
13	4210 Angeles Vista Blvd	1936	Contributor	5024003021
14	4211 Angeles Vista Blvd	1937	Contributor	5024002012
15	4214 Angeles Vista Blvd	1936	Contributor	5024004022
16	4215 Angeles Vista Blvd	1935	Non-Contributor	5024002023
17	4220 Angeles Vista Blvd	1937	Contributor	5024004021
18	4221 Angeles Vista Blvd	1932	Contributor	5024002024
19	4224 Angeles Vista Blvd	1936	Non-Contributor	5024004020
20	4225 Angeles Vista Blvd	1930	Contributor	5024002025
21	4228 Angeles Vista Blvd	1930	Non-Contributor	5024004019
22	4229 Angeles Vista Blvd	1935	Contributor	5024002026
23	4230 Angeles Vista Blvd	1935	Contributor	5024004018
24	4231 Angeles Vista Blvd	1936	Contributor	5024002027
25	4235 Angeles Vista Blvd	1935	Contributor	5024002028
26	4236 Angeles Vista Blvd	1939	Contributor	5024004017
27	4242 Angeles Vista Blvd	1936	Contributor	5024004016
28	4243 Angeles Vista Blvd	1935	Contributor	5024002029
29	4245 Angeles Vista Blvd	1936	Contributor	5024002030
30	4246 Angeles Vista Blvd	1935	Non-Contributor	5024004015
31	4251 Angeles Vista Blvd	1936	Contributor	5024002031
32	4252 Angeles Vista Blvd	1928	Contributor	5024004014
33	4256 Angeles Vista Blvd	1939	Contributor	5024004013
34	4257 Angeles Vista Blvd	1948	Contributor	5024002032
35	4262 Angeles Vista Blvd	1940	Contributor	5024004012
36	4263 Angeles Vista Blvd	1936	Contributor	5024002033

National Register of Historic Places Continuation Sheet

View Park Historic District
Name of Property
Los Angeles County, CA
County and State
Name of multiple listing (if applicable)

Ī	1000 A	1,005	10	=====================================
37	4266 Angeles Vista Blvd	1935	Contributor	5024004011
38	4302 Angeles Vista Blvd	1936	Contributor	5024005033
39	4307 Angeles Vista Blvd	1936	Contributor	5024001011
40	4308 Angeles Vista Blvd	1936	Contributor	5024005032
41	4312 Angeles Vista Blvd	1933	Contributor	5024005031
42	4313 Angeles Vista Blvd	1936	Contributor	5024001012
43	4318 Angeles Vista Blvd	1935	Contributor	5024005030
44	4319 Angeles Vista Blvd	1937	Contributor	5024001013
45	4322 Angeles Vista Blvd	1929	Contributor	5024005029
46	4323 Angeles Vista Blvd	1933	Contributor	5024001014
47	4327 Angeles Vista Blvd	1927	Contributor	5024001015
48	4328 Angeles Vista Blvd	1931	Contributor	5024005028
49	4332 Angeles Vista Blvd	1935	Contributor	5024005027
50	4333 Angeles Vista Blvd	1948	Contributor	5024001016
51	4335 Angeles Vista Blvd	1936	Contributor	5024001017
52	4336 Angeles Vista Blvd	1947	Contributor	5024005026
53	4342 Angeles Vista Blvd	1932	Non-Contributor	5024005025
54	4343 Angeles Vista Blvd	1933	Contributor	5024001018
55	4349 Angeles Vista Blvd	1948	Contributor	5024001019
56	4405 Angeles Vista Blvd	1929	Non-Contributor	5012009013
57	4409 Angeles Vista Blvd	1937	Non-Contributor	5012009014
58	4412 Angeles Vista Blvd	1941	Non-Contributor	5024005020
59	4415 Angeles Vista Blvd	1937	Non-Contributor	5012009015
60	4418 Angeles Vista Blvd	1940	Contributor	5024005019
61	4419 Angeles Vista Blvd	1930	Non-Contributor	5012009016
62	4425 Angeles Vista Blvd	1937	Contributor	5012009017
63	4426 Angeles Vista Blvd	1941	Contributor	5024005018
64	4431 Angeles Vista Blvd	1938	Non-Contributor	5012009011
65	4600 Angeles Vista Blvd	1956	Contributor	5013012026
66	4603 Angeles Vista Blvd	1949	Contributor	5012010017
67	4604 Angeles Vista Blvd	1929	Contributor	5013012027
68	4607 Angeles Vista Blvd	1929	Contributor	5012010016
69	4610 Angeles Vista Blvd	1930	Contributor	5013012028
70	4616 Angeles Vista Blvd	1949	Contributor	5013012029
71	4617 Angeles Vista Blvd	1947	Contributor	5012010015
72	4620 Angeles Vista Blvd	1931	Contributor	5013012030
73	4700 Angeles Vista Blvd	1927	Contributor	5013012031
74	4701 Angeles Vista Blvd	1938	Contributor	5012010014

National Register of Historic Places Continuation Sheet

View Park Historic District
Name of Property
Los Angeles County, CA
County and State
Name of multiple listing (if applicable)

75	4706 Angeles Vista Blvd	1935	Contributor	5013012032
75	4707 Angeles Vista Blvd	1937	Contributor	5012010013
76	4712 Angeles Vista Blvd	1930s	Contributor	5013012033
77	4713 Angeles Vista Blvd	19305	Contributor	5012010012
78	4719 Angeles Vista Blvd	1925	Contributor	5012010012
79				
80	4722 Angeles Vista Blvd	1947	Non-Contributor	5013012034
81	4724 Angeles Vista Blvd	1927	Non-Contributor	5013012035
82	4730 Angeles Vista Blvd	1930s	Contributor	5013012036
83	4731 Angeles Vista Blvd	1930s	Contributor	5012010021
84	4737 Angeles Vista Blvd	1937	Contributor	5012010022
85	4800 Angeles Vista Blvd	1932	Contributor	5013011001
86	4801 Angeles Vista Blvd	1936	Contributor	5012011043
87	4807 Angeles Vista Blvd	1926	Contributor	5012011040
88	4808 Angeles Vista Blvd	1935	Contributor	5013011002
89	4811 Angeles Vista Blvd	1933	Contributor	5012011039
90	4812 Angeles Vista Blvd	1925	Non-Contributor	5013011003
91	4815 Angeles Vista Blvd	1925	Contributor	5012011038
92	4818 Angeles Vista Blvd	1936	Contributor	5013011004
93	4823 Angeles Vista Blvd	1938	Contributor	5012011037
94	4830 Angeles Vista Blvd	1936	Contributor	5013010001
95	4831 Angeles Vista Blvd	1930	Contributor	5012011036
96	4833 Angeles Vista Blvd	1925	Contributor	5012011035
97	4838 Angeles Vista Blvd	1925	Non-Contributor	5013010002
98	4841 Angeles Vista Blvd	1931	Contributor	5012011034
99	4844 Angeles Vista Blvd	1929	Contributor	5013010003
100	4845 Angeles Vista Blvd	1925	Contributor	5012011033
101	4850 Angeles Vista Blvd	1924	Contributor	5013010004
102	4851 Angeles Vista Blvd	1930	Contributor	5012011032
103	4900 Angeles Vista Blvd	1924	Contributor	5013004001
104	4901 Angeles Vista Blvd	1925	Contributor	5012011031
105	4909 Angeles Vista Blvd	1963	Contributor	5012011030
106	4910 Angeles Vista Blvd	1926	Contributor	5013004002
107	4912 Angeles Vista Blvd	1929	Contributor	5013004003
108	4913 Angeles Vista Blvd	1924	Contributor	5012011029
109	4918 Angeles Vista Blvd	1928	Contributor	5013004004
110	4923 Angeles Vista Blvd	1932	Contributor	5012011028
111	4924 Angeles Vista Blvd	1926	Contributor	5013004005
112	4925 Angeles Vista Blvd	1930	Contributor	5012011027
112	1020 / iligoloo viola biva	1000	Continuator	0012011021

National Register of Historic Places Continuation Sheet

View Park Historic District
Name of Property
Los Angeles County, CA
County and State
Name of multiple listing (if applicable)

ī	1	1	1	1 1
113	4931 Angeles Vista Blvd	1929	Non-Contributor	5012011026
114	4936 Angeles Vista Blvd	1937	Contributor	5013003019
115	4937 Angeles Vista Blvd	1928	Contributor	5012011025
116	4942 Angeles Vista Blvd	1925	Non-Contributor	5013003020
117	4945 Angeles Vista Blvd	1942	Contributor	5012011024
118	4950 Angeles Vista Blvd	1938	Non-Contributor	5013003021
119	4954 Angeles Vista Blvd	1925	Contributor	5013003022
120	4955 Angeles Vista Blvd	1950	Contributor	5012011023
121	4959 Angeles Vista Blvd	1929	Contributor	5012011022
122	4962 Angeles Vista Blvd	1937	Non-Contributor	5013003023
123	4965 Angeles Vista Blvd	1941	Contributor	5012011021
124	5000 Angeles Vista Blvd	1927	Non-Contributor	5013002001
125	5001 Angeles Vista Blvd	1925	Contributor	5012023019
126	5008 Angeles Vista Blvd	1936	Contributor	5013002002
127	5011 Angeles Vista Blvd	1934	Contributor	5012023018
128	5015 Angeles Vista Blvd	1930	Contributor	5012023017
129	5020 Angeles Vista Blvd	1949	Contributor	5013002003
130	5021 Angeles Vista Blvd	1937	Contributor	5012023016
131	5023 Angeles Vista Blvd	1924	Contributor	5012023015
132	5027 Angeles Vista Blvd	1934	Contributor	5012023014
133	5028 Angeles Vista Blvd	1927	Contributor	5013002004
134	5037 Angeles Vista Blvd	1933	Contributor	5012023013
135	5041 Angeles Vista Blvd	1946	Contributor	5012023012
136	5045 Angeles Vista Blvd	1948	Contributor	5012023020
137	5049 Angeles Vista Blvd	1930	Contributor	5012023010
138	5100 Angeles Vista Blvd	1928	Contributor	5013001008
139	5103 Angeles Vista Blvd	1948	Contributor	5012028009
140	5107 Angeles Vista Blvd	1947	Contributor	5012028019
141	5108 Angeles Vista Blvd	1928	Non-Contributor	5013001009
142	5113 Angeles Vista Blvd	1950	Contributor	5012028018
143	5114 Angeles Vista Blvd	1950	Contributor	5013001010
144	5117 Angeles Vista Blvd	1924	Contributor	5012028017
145	5118 Angeles Vista Blvd	1947	Contributor	5013001011
146	5122 Angeles Vista Blvd	1924	Contributor	5013001012
147	5123 Angeles Vista Blvd	1938	Non-Contributor	5012028016
148	5127 Angeles Vista Blvd	1941	Contributor	5012028015
149	5128 Angeles Vista Blvd	1933	Contributor	5007006015
150	5131 Angeles Vista Blvd	1941	Contributor	5012028014

National Register of Historic Places Continuation Sheet

View Park Historic District
Name of Property
Los Angeles County, CA
County and State
Name of multiple listing (if applicable)

ı	1-400 4 1 17 1 74 1	1,,,,,	1	
151	5132 Angeles Vista Blvd	1929	Contributor	5007006016
152	5137 Angeles Vista Blvd	1931	Contributor	5012028013
153	5138 Angeles Vista Blvd	1950	Contributor	5007006017
154	5141 Angeles Vista Blvd	1941	Contributor	5012028012
155	5144 Angeles Vista Blvd	1931	Contributor	5007006018
156	5153 Angeles Vista Blvd	1929	Contributor	5012028011
157	5156 Angeles Vista Blvd	1940	Contributor	5007007017
158	5157 Angeles Vista Blvd	1948	Contributor	5012029030
159	5164 Angeles Vista Blvd	1927	Contributor	5007007018
160	5165 Angeles Vista Blvd	1937	Contributor	5012029028
161	5166 Angeles Vista Blvd	1925	Contributor	5007007019
162	5167 Angeles Vista Blvd	1949	Non-Contributor	5012029027
163	5172 Angeles Vista Blvd	1933	Contributor	5007007020
164	5173 Angeles Vista Blvd	1937	Non-Contributor	5012029026
165	5177 Angeles Vista Blvd	1925	Contributor	5012029025
166	5178 Angeles Vista Blvd	1947	Non-Contributor	5007007021
167	5200 Angeles Vista Blvd	1926	Contributor	5007008013
168	5201 Angeles Vista Blvd	1927	Contributor	5012029024
169	5204 Angeles Vista Blvd	1926	Contributor	5007008014
170	5207 Angeles Vista Blvd	1947	Non-Contributor	5012029023
171	5211 Angeles Vista Blvd	1947	Non-Contributor	5012029022
172	5212 Angeles Vista Blvd	1928	Non-Contributor	5007008015
173	5215 Angeles Vista Blvd	1925	Contributor	5012029021
174	5218 Angeles Vista Blvd	1935	Contributor	5007008016
175	5221 Angeles Vista Blvd	1927	Contributor	5012029020
176	5225 Angeles Vista Blvd	1954	Contributor	5012029019
177	5231 Angeles Vista Blvd	1951	Contributor	5012029018
178	5234 Angeles Vista Blvd	1926	Contributor	5007009009
179	5237 Angeles Vista Blvd	1948	Non-Contributor	5012029017
180	5240 Angeles Vista Blvd	1940	Non-Contributor	5007009010
181	5241 Angeles Vista Blvd	1951	Non-Contributor	5012029034
182	5247 Angeles Vista Blvd	1949	Contributor	5012029031
183	5253 Angeles Vista Blvd	1951	Contributor	5012029002
184	5259 Angeles Vista Blvd	1949	Contributor	5012029003
185	5271 Angeles Vista Blvd	1950	Contributor	5012029004
186	5303 Angeles Vista Blvd	1957	Contributor	5011017001
187	5311 Angeles Vista Blvd	1948	Contributor	5011017002
188	4040 Athenian Way	1956	Contributor	5011018002

National Register of Historic Places Continuation Sheet

View Park Historic District
Name of Property
Los Angeles County, CA
County and State
Name of multiple listing (if applicable)

1	4040 Ad	14054	Locate to	5044040004
189	4046 Athenian Way	1954	Contributor	5011018001
190	4047 Athenian Way	1956	Contributor	5011020012
191	4054 Athenian Way	1955	Contributor	5011022007
192	4057 Athenian Way	1956	Contributor	5011020001
193	4064 Athenian Way	1956	Contributor	5011022006
194	4069 Athenian Way	1954	Contributor	5011020002
195	4070 Athenian Way	1955	Contributor	5011022005
196	4079 Athenian Way	1954	Contributor	5011020003
197	4080 Athenian Way	1956	Contributor	5011022004
198	4087 Athenian Way	1957	Contributor	5011020004
199	4088 Athenian Way	1956	Contributor	5011022003
200	4094 Athenian Way	1956	Contributor	5011022002
201	4095 Athenian Way	1956	Contributor	5011020005
202	4104 Athenian Way	1955	Contributor	5011022001
203	4110 Athenian Way		Non-Contributor	5011021003
204	4110 Athenian Way	1956	Contributor	5011021005
205	4116 Athenian Way	2010s	Non-Contributor	5011021004
206	3600 Aureola Blvd	1935	Contributor	5012007010
207	3610 Aureola Blvd	1939	Contributor	5012007009
208	3618 Aureola Blvd	1932	Contributor	5012007008
209	3627 Aureola Blvd	1934	Contributor	5012006017
210	3628 Aureola Blvd	1933	Contributor	5012007007
211	3632 Aureola Blvd	1933	Contributor	5012007025
212	3635 Aureola Blvd	1937	Contributor	5012006018
213	3638 Aureola Blvd	1930	Contributor	5012007024
214	3639 Aureola Blvd	1935	Contributor	5012006019
215	3644 Aureola Blvd	1939	Contributor	5012007004
216	3647 Aureola Blvd	1953	Contributor	5012006020
217	3650 Aureola Blvd	1935	Contributor	5012007003
218	3653 Aureola Blvd	1951	Contributor	5012006021
219	3659 Aureola Blvd	1935	Contributor	5012006022
220	3660 Aureola Blvd	1928	Contributor	5012007002
221	3665 Aureola Blvd	1936	Contributor	5012006023
222	3666 Aureola Blvd	1929	Contributor	5012007001
223	3671 Aureola Blvd	1936	Contributor	5012006024
224	3675 Aureola Blvd	1929	Contributor	5012006025
225	3683 Aureola Blvd	1939	Contributor	5012006026
226	3691 Aureola Blvd	1937	Contributor	5012006032

National Register of Historic Places Continuation Sheet

View Park Historic District
Name of Property
Los Angeles County, CA
County and State
Name of multiple listing (if applicable)

228 4601 Brynhurst Ave 1926 Contributor 5013012016 229 4605 Brynhurst Ave 1926 Contributor 5013012015 230 4611 Brynhurst Ave 1925 Contributor 5013012014 231 4614 Brynhurst Ave 1926 Contributor 5013012013 232 4615 Brynhurst Ave 1927 Contributor 5013014013 233 4620 Brynhurst Ave 1925 Non-Contributor 5013014013 234 4621 Brynhurst Ave 1925 Contributor 5013014014 235 4625 Brynhurst Ave 1925 Non-Contributor 5013012012 235 4626 Brynhurst Ave 1925 Non-Contributor 5013012011 236 4626 Brynhurst Ave 1925 Non-Contributor 5013012010 237 4630 Brynhurst Ave 1925 Non-Contributor 5013012001 238 4631 Brynhurst Ave 1930 Contributor 5013012001 240 4641 Brynhurst Ave 1925 Contributor 5013012008	007	3696 Aureola Blvd	1947	Contributor	5012007023
229 4605 Brynhurst Ave 1926 Contributor 5013012015 230 4611 Brynhurst Ave 1925 Contributor 5013012014 231 4614 Brynhurst Ave 1926 Contributor 5013014012 232 4615 Brynhurst Ave 1927 Contributor 5013012013 233 4620 Brynhurst Ave 1925 Non-Contributor 5013012012 234 4621 Brynhurst Ave 1925 Contributor 5013012012 235 4625 Brynhurst Ave 1925 Contributor 5013012012 236 4626 Brynhurst Ave 1925 Non-Contributor 5013012011 237 4630 Brynhurst Ave 1925 Non-Contributor 5013014015 239 4635 Brynhurst Ave 1930 Contributor 5013012009 240 4641 Brynhurst Ave 1925 Contributor 5013012009 240 4641 Brynhurst Ave 1925 Non-Contributor 5013014016 242 4701 Brynhurst Ave 1925 Non-Contributor 5013014016					
230 4611 Brynhurst Ave 1925 Contributor 5013012014 231 4614 Brynhurst Ave 1926 Contributor 5013014012 232 4615 Brynhurst Ave 1927 Contributor 5013012013 233 4620 Brynhurst Ave 1925 Non-Contributor 5013014013 234 4621 Brynhurst Ave 1925 Contributor 5013012012 235 4625 Brynhurst Ave 1925 Non-Contributor 5013012012 236 4626 Brynhurst Ave 1925 Non-Contributor 5013014014 237 4630 Brynhurst Ave 1925 Non-Contributor 5013014015 238 4631 Brynhurst Ave 1925 Non-Contributor 5013012010 239 4635 Brynhurst Ave 1930 Contributor 5013012009 240 4641 Brynhurst Ave 1925 Contributor 5013012009 241 4701 Brynhurst Ave 1925 Contributor 5013012008 241 4704 Brynhurst Ave 1925 Contributor 5013014011		-			
231 4614 Brynhurst Ave 1926 Contributor 5013014012 232 4615 Brynhurst Ave 1927 Contributor 5013012013 233 4620 Brynhurst Ave 1925 Non-Contributor 5013014013 234 4621 Brynhurst Ave 1925 Contributor 5013012012 235 4625 Brynhurst Ave 1925 Non-Contributor 5013012011 236 4626 Brynhurst Ave 1925 Non-Contributor 5013014011 237 4630 Brynhurst Ave 1925 Non-Contributor 5013014015 238 4631 Brynhurst Ave 1925 Non-Contributor 5013012010 239 4635 Brynhurst Ave 1930 Contributor 5013012009 240 4641 Brynhurst Ave 1925 Contributor 5013012009 241 4700 Brynhurst Ave 1925 Non-Contributor 5013012007 243 4704 Brynhurst Ave 1925 Contributor 5013012007 244 4705 Brynhurst Ave 1925 Contributor 5013012001 <		· ·			
232 4615 Brynhurst Ave 1927 Contributor 5013012013 233 4620 Brynhurst Ave 1925 Non-Contributor 5013014013 234 4621 Brynhurst Ave 1925 Contributor 5013012012 235 4625 Brynhurst Ave 1925 Contributor 5013012011 236 4626 Brynhurst Ave 1925 Non-Contributor 5013014014 237 4630 Brynhurst Ave 1925 Non-Contributor 5013012010 238 4631 Brynhurst Ave 1930 Contributor 5013012009 240 4641 Brynhurst Ave 1925 Contributor 5013012008 241 4700 Brynhurst Ave 1925 Non-Contributor 5013012008 241 4700 Brynhurst Ave 1925 Contributor 5013012007 243 4704 Brynhurst Ave 1925 Contributor 5013012007 244 4705 Brynhurst Ave 1925 Contributor 5013014018 246 4711 Brynhurst Ave 1925 Contributor 5013014018		•			
233 4620 Brynhurst Ave 1925 Non-Contributor 5013014013 234 4621 Brynhurst Ave 1925 Contributor 5013012012 235 4625 Brynhurst Ave 1925 Contributor 5013012011 236 4626 Brynhurst Ave 1925 Non-Contributor 5013014014 237 4630 Brynhurst Ave 1925 Non-Contributor 5013012010 238 4631 Brynhurst Ave 1930 Contributor 5013012010 239 4635 Brynhurst Ave 1930 Contributor 5013012008 240 4641 Brynhurst Ave 1925 Contributor 5013012009 241 4700 Brynhurst Ave 1925 Non-Contributor 5013012009 241 4704 Brynhurst Ave 1925 Non-Contributor 5013012007 243 4704 Brynhurst Ave 1925 Contributor 5013014016 244 4705 Brynhurst Ave 1925 Contributor 5013014018 246 4710 Brynhurst Ave 1925 Contributor 5013014018		•			
234 4621 Brynhurst Ave 1925 Contributor 5013012012 235 4625 Brynhurst Ave 1925 Contributor 5013012011 236 4626 Brynhurst Ave 1925 Non-Contributor 5013014014 237 4630 Brynhurst Ave 1925 Non-Contributor 5013014015 238 4631 Brynhurst Ave 1930 Contributor 5013012009 240 4641 Brynhurst Ave 1925 Contributor 5013012009 240 4641 Brynhurst Ave 1925 Non-Contributor 5013012008 241 4700 Brynhurst Ave 1925 Non-Contributor 5013014016 242 4701 Brynhurst Ave 1925 Non-Contributor 5013012007 243 4704 Brynhurst Ave 1925 Non-Contributor 5013012007 244 4701 Brynhurst Ave 1925 Contributor 5013012006 245 4710 Brynhurst Ave 1925 Contributor 5013012006 245 4710 Brynhurst Ave 1925 Contributor 5013014018 <		· ·			
235 4625 Brynhurst Ave 1925 Contributor 5013012011 236 4626 Brynhurst Ave 1925 Non-Contributor 5013014014 237 4630 Brynhurst Ave 1925 Non-Contributor 5013014015 238 4631 Brynhurst Ave 1953 Non-Contributor 5013012010 239 4635 Brynhurst Ave 1930 Contributor 5013012009 240 4641 Brynhurst Ave 1925 Contributor 5013012008 241 4700 Brynhurst Ave 1925 Non-Contributor 5013012007 242 4701 Brynhurst Ave 1925 Contributor 5013012007 243 4704 Brynhurst Ave 1925 Non-Contributor 5013012007 244 4705 Brynhurst Ave 1925 Non-Contributor 5013014017 244 4706 Brynhurst Ave 1925 Non-Contributor 5013014018 246 4711 Brynhurst Ave 1925 Contributor 5013014018 246 4711 Brynhurst Ave 1925 Contributor 5013014019		•	<u> </u>		
236 4626 Brynhurst Ave 1925 Non-Contributor 5013014014 237 4630 Brynhurst Ave 1925 Non-Contributor 5013014015 238 4631 Brynhurst Ave 1953 Non-Contributor 5013012010 239 4635 Brynhurst Ave 1930 Contributor 5013012009 240 4641 Brynhurst Ave 1925 Contributor 5013012008 241 4700 Brynhurst Ave 1925 Non-Contributor 5013014016 242 4701 Brynhurst Ave 1925 Contributor 5013012007 243 4704 Brynhurst Ave 1925 Non-Contributor 5013014017 244 4705 Brynhurst Ave 1925 Contributor 5013012006 245 4710 Brynhurst Ave 1925 Contributor 5013014018 246 4711 Brynhurst Ave 1925 Contributor 5013014018 246 4711 Brynhurst Ave 1925 Contributor 5013014019 248 4715 Brynhurst Ave 1925 Contributor 5013014020					
237 4630 Brynhurst Ave 1925 Non-Contributor 5013014015 238 4631 Brynhurst Ave 1953 Non-Contributor 5013012010 239 4635 Brynhurst Ave 1930 Contributor 5013012009 240 4641 Brynhurst Ave 1925 Contributor 5013012008 241 4700 Brynhurst Ave 1925 Non-Contributor 5013014016 242 4701 Brynhurst Ave 1925 Contributor 5013012007 243 4704 Brynhurst Ave 1925 Non-Contributor 5013014017 244 4705 Brynhurst Ave 1925 Contributor 5013012006 245 4710 Brynhurst Ave 1925 Contributor 5013012006 245 4711 Brynhurst Ave 1925 Contributor 5013012005 247 4714 Brynhurst Ave 1925 Contributor 5013014019 248 4715 Brynhurst Ave 1925 Contributor 5013014020 250 4721 Brynhurst Ave 1925 Contributor 5013012002					
238 4631 Brynhurst Ave 1953 Non-Contributor 5013012010 239 4635 Brynhurst Ave 1930 Contributor 5013012009 240 4641 Brynhurst Ave 1925 Contributor 5013012008 241 4700 Brynhurst Ave 1925 Non-Contributor 5013014016 242 4701 Brynhurst Ave 1925 Contributor 5013012007 243 4704 Brynhurst Ave 1925 Non-Contributor 5013014017 244 4705 Brynhurst Ave 1925 Contributor 5013014017 244 4705 Brynhurst Ave 1925 Non-Contributor 5013014001 245 4710 Brynhurst Ave 1925 Contributor 5013014018 246 4711 Brynhurst Ave 1925 Contributor 5013014018 248 4715 Brynhurst Ave 1925 Contributor 5013014019 248 4726 Brynhurst Ave 1925 Contributor 5013014020 250 4721 Brynhurst Ave 1925 Contributor 5013012003		•	<u> </u>		
239 4635 Brynhurst Ave 1930 Contributor 5013012009 240 4641 Brynhurst Ave 1925 Contributor 5013012008 241 4700 Brynhurst Ave 1925 Non-Contributor 5013014016 242 4701 Brynhurst Ave 1925 Contributor 5013012007 243 4704 Brynhurst Ave 1925 Non-Contributor 5013014017 244 4705 Brynhurst Ave 1925 Contributor 5013014006 245 4710 Brynhurst Ave 1925 Non-Contributor 5013014018 246 4711 Brynhurst Ave 1925 Contributor 5013014018 246 4711 Brynhurst Ave 1925 Contributor 5013014019 248 4715 Brynhurst Ave 1925 Contributor 5013014019 249 4720 Brynhurst Ave 1925 Contributor 5013014020 250 4721 Brynhurst Ave 1925 Contributor 5013014020 251 4725 Brynhurst Ave 1925 Contributor 5013014021					
240 4641 Brynhurst Ave 1925 Contributor 5013012008 241 4700 Brynhurst Ave 1925 Non-Contributor 5013014016 242 4701 Brynhurst Ave 1925 Contributor 5013012007 243 4704 Brynhurst Ave 1925 Non-Contributor 5013014017 244 4705 Brynhurst Ave 1925 Contributor 5013014006 245 4710 Brynhurst Ave 1925 Contributor 5013014018 246 4711 Brynhurst Ave 1925 Contributor 5013014019 248 4715 Brynhurst Ave 1925 Contributor 5013014001 249 4720 Brynhurst Ave 1925 Contributor 5013014020 250 4721 Brynhurst Ave 1925 Contributor 5013014020 251 4725 Brynhurst Ave 1925 Contributor 5013012003 251 4726 Brynhurst Ave 1925 Contributor 5013014021 252 4726 Brynhurst Ave 1928 Contributor 5013014021		•			+
241 4700 Brynhurst Ave 1925 Non-Contributor 5013014016 242 4701 Brynhurst Ave 1925 Contributor 5013012007 243 4704 Brynhurst Ave 1925 Non-Contributor 5013014017 244 4705 Brynhurst Ave 1925 Contributor 5013014018 245 4710 Brynhurst Ave 1925 Contributor 5013014018 246 4711 Brynhurst Ave 1925 Contributor 5013014019 248 4715 Brynhurst Ave 1925 Contributor 5013014001 249 4720 Brynhurst Ave 1925 Contributor 5013014020 250 4721 Brynhurst Ave 1925 Contributor 5013014020 251 4725 Brynhurst Ave 1925 Contributor 5013014020 252 4726 Brynhurst Ave 1925 Contributor 5013014020 253 4730 Brynhurst Ave 1928 Contributor 5013014021 253 4731 Brynhurst Ave 1925 Non-Contributor 5013014021		•			
242 4701 Brynhurst Ave 1925 Contributor 5013012007 243 4704 Brynhurst Ave 1925 Non-Contributor 5013014017 244 4705 Brynhurst Ave 1925 Contributor 5013012006 245 4710 Brynhurst Ave 1925 Non-Contributor 5013014018 246 4711 Brynhurst Ave 1925 Contributor 5013012005 247 4714 Brynhurst Ave 1925 Contributor 5013014019 248 4715 Brynhurst Ave 1925 Contributor 5013012004 249 4720 Brynhurst Ave 1925 Contributor 5013014020 250 4721 Brynhurst Ave 1925 Contributor 5013012003 251 4725 Brynhurst Ave 1925 Contributor 5013012002 252 4726 Brynhurst Ave 1928 Contributor 5013014021 253 4730 Brynhurst Ave 1925 Contributor 5013014021 254 4731 Brynhurst Ave 1925 Non-Contributor 501203001 <		•	<u> </u>		
243 4704 Brynhurst Ave 1925 Non-Contributor 5013014017 244 4705 Brynhurst Ave 1925 Contributor 5013012006 245 4710 Brynhurst Ave 1925 Non-Contributor 5013014018 246 4711 Brynhurst Ave 1925 Contributor 5013012005 247 4714 Brynhurst Ave 1925 Contributor 5013014019 248 4715 Brynhurst Ave 1925 Contributor 5013012004 249 4720 Brynhurst Ave 1925 Contributor 5013012003 250 4721 Brynhurst Ave 1925 Contributor 5013012003 251 4725 Brynhurst Ave 1925 Contributor 5013012002 252 4726 Brynhurst Ave 1928 Contributor 5013014021 253 4730 Brynhurst Ave 1925 Contributor 5013014022 254 4731 Brynhurst Ave 1925 Non-Contributor 5013014021 255 3804 Chanson Dr 1947 Contributor 5012030010 <td< td=""><td>241</td><td></td><td></td><td></td><td></td></td<>	241				
244 4705 Brynhurst Ave 1925 Contributor 5013012006 245 4710 Brynhurst Ave 1925 Non-Contributor 5013014018 246 4711 Brynhurst Ave 1925 Contributor 5013012005 247 4714 Brynhurst Ave 1925 Contributor 5013014019 248 4715 Brynhurst Ave 1925 Contributor 5013012004 249 4720 Brynhurst Ave 1925 Contributor 5013014020 250 4721 Brynhurst Ave 1925 Contributor 5013012003 251 4725 Brynhurst Ave 1925 Contributor 5013012002 252 4726 Brynhurst Ave 1928 Contributor 5013014021 253 4730 Brynhurst Ave 1925 Contributor 5013014022 254 4731 Brynhurst Ave 1925 Non-Contributor 5013014022 254 4731 Brynhurst Ave 1925 Non-Contributor 5012030010 255 3804 Chanson Dr 1937 Contributor 5012027007 <td< td=""><td>242</td><td></td><td></td><td></td><td></td></td<>	242				
245 4710 Brynhurst Ave 1925 Non-Contributor 5013014018 246 4711 Brynhurst Ave 1925 Contributor 5013012005 247 4714 Brynhurst Ave 1925 Contributor 5013014019 248 4715 Brynhurst Ave 1925 Contributor 5013012004 249 4720 Brynhurst Ave 1925 Contributor 5013014020 250 4721 Brynhurst Ave 1925 Contributor 5013012003 251 4725 Brynhurst Ave 1925 Contributor 5013012002 252 4726 Brynhurst Ave 1928 Contributor 5013014021 253 4730 Brynhurst Ave 1925 Contributor 5013014022 254 4731 Brynhurst Ave 1925 Non-Contributor 5013014022 254 4731 Brynhurst Ave 1925 Non-Contributor 5013012001 255 3807 Chanson Dr 1947 Contributor 5012030010 256 3807 Chanson Dr 1937 Contributor 5012027008 25	243	•			
246 4711 Brynhurst Ave 1925 Contributor 5013012005 247 4714 Brynhurst Ave 1925 Contributor 5013014019 248 4715 Brynhurst Ave 1925 Contributor 5013012004 249 4720 Brynhurst Ave 1925 Contributor 5013014020 250 4721 Brynhurst Ave 1925 Contributor 5013012003 251 4725 Brynhurst Ave 1925 Contributor 5013012002 252 4726 Brynhurst Ave 1928 Contributor 5013014021 253 4730 Brynhurst Ave 1925 Contributor 5013014021 253 4731 Brynhurst Ave 1925 Non-Contributor 5013012001 254 4731 Brynhurst Ave 1925 Non-Contributor 5013012001 255 3804 Chanson Dr 1947 Contributor 5012030010 256 3807 Chanson Dr 1937 Contributor 5012027008 258 3818 Chanson Dr 1936 Contributor 5012030009 259	244	•			
247 4714 Brynhurst Ave 1925 Contributor 5013014019 248 4715 Brynhurst Ave 1925 Contributor 5013012004 249 4720 Brynhurst Ave 1925 Contributor 5013014020 250 4721 Brynhurst Ave 1925 Contributor 5013012003 251 4725 Brynhurst Ave 1925 Contributor 5013012002 252 4726 Brynhurst Ave 1928 Contributor 5013014021 253 4730 Brynhurst Ave 1925 Contributor 5013014022 254 4731 Brynhurst Ave 1925 Non-Contributor 5013012001 255 3804 Chanson Dr 1947 Contributor 5012030010 256 3807 Chanson Dr 1937 Contributor 5012027007 257 3815 Chanson Dr 1949 Non-Contributor 5012027008 258 3818 Chanson Dr 1936 Contributor 5012027009 260 3824 Chanson Dr 1936 Non-Contributor 5012030008 261	245				
248 4715 Brynhurst Ave 1925 Contributor 5013012004 249 4720 Brynhurst Ave 1925 Contributor 5013014020 250 4721 Brynhurst Ave 1925 Contributor 5013012003 251 4725 Brynhurst Ave 1925 Contributor 5013012002 252 4726 Brynhurst Ave 1928 Contributor 5013014021 253 4730 Brynhurst Ave 1925 Contributor 5013014022 254 4731 Brynhurst Ave 1925 Non-Contributor 5013012001 255 3804 Chanson Dr 1947 Contributor 5012030010 256 3807 Chanson Dr 1937 Contributor 5012027007 257 3815 Chanson Dr 1949 Non-Contributor 5012027008 258 3818 Chanson Dr 1936 Contributor 5012030009 259 3819 Chanson Dr 1936 Non-Contributor 5012030008 261 3832 Chanson Dr 1937 Contributor 5012030007 262	246	-		Contributor	
249 4720 Brynhurst Ave 1925 Contributor 5013014020 250 4721 Brynhurst Ave 1925 Contributor 5013012003 251 4725 Brynhurst Ave 1925 Contributor 5013012002 252 4726 Brynhurst Ave 1928 Contributor 5013014021 253 4730 Brynhurst Ave 1925 Contributor 5013014022 254 4731 Brynhurst Ave 1925 Non-Contributor 5013012001 255 3804 Chanson Dr 1947 Contributor 5012030010 256 3807 Chanson Dr 1937 Contributor 5012027007 257 3815 Chanson Dr 1949 Non-Contributor 5012027008 258 3818 Chanson Dr 1936 Contributor 5012030009 259 3819 Chanson Dr 1937 Contributor 5012030008 261 3832 Chanson Dr 1936 Non-Contributor 5012030007 262 3833 Chanson Dr 1939 Non-Contributor 5012030006 263	247	4714 Brynhurst Ave	1925		5013014019
250 4721 Brynhurst Ave 1925 Contributor 5013012003 251 4725 Brynhurst Ave 1925 Contributor 5013012002 252 4726 Brynhurst Ave 1928 Contributor 5013014021 253 4730 Brynhurst Ave 1925 Contributor 5013014022 254 4731 Brynhurst Ave 1925 Non-Contributor 5013012001 255 3804 Chanson Dr 1947 Contributor 5012030010 256 3807 Chanson Dr 1937 Contributor 5012027007 257 3815 Chanson Dr 1949 Non-Contributor 5012027008 258 3818 Chanson Dr 1936 Contributor 5012030009 259 3819 Chanson Dr 1937 Contributor 5012030008 261 3832 Chanson Dr 1936 Non-Contributor 5012030007 262 3833 Chanson Dr 1939 Non-Contributor 5012030006 263 3838 Chanson Dr 1937 Contributor 5012030006	248	4715 Brynhurst Ave	1925	Contributor	5013012004
251 4725 Brynhurst Ave 1925 Contributor 5013012002 252 4726 Brynhurst Ave 1928 Contributor 5013014021 253 4730 Brynhurst Ave 1925 Contributor 5013014022 254 4731 Brynhurst Ave 1925 Non-Contributor 5013012001 255 3804 Chanson Dr 1947 Contributor 5012030010 256 3807 Chanson Dr 1937 Contributor 5012027007 257 3815 Chanson Dr 1949 Non-Contributor 5012027008 258 3818 Chanson Dr 1936 Contributor 5012030009 259 3819 Chanson Dr 1937 Contributor 5012030008 260 3824 Chanson Dr 1936 Non-Contributor 5012030007 262 3833 Chanson Dr 1937 Contributor 5012030006 263 3838 Chanson Dr 1937 Contributor 5012030006	249	4720 Brynhurst Ave	1925	Contributor	5013014020
252 4726 Brynhurst Ave 1928 Contributor 5013014021 253 4730 Brynhurst Ave 1925 Contributor 5013014022 254 4731 Brynhurst Ave 1925 Non-Contributor 5013012001 255 3804 Chanson Dr 1947 Contributor 5012030010 256 3807 Chanson Dr 1937 Contributor 5012027007 257 3815 Chanson Dr 1949 Non-Contributor 5012027008 258 3818 Chanson Dr 1936 Contributor 5012030009 259 3819 Chanson Dr 1937 Contributor 5012030008 260 3824 Chanson Dr 1936 Non-Contributor 5012030007 262 3833 Chanson Dr 1937 Contributor 5012037010 263 3838 Chanson Dr 1937 Contributor 5012030006	250	4721 Brynhurst Ave	1925	Contributor	5013012003
253 4730 Brynhurst Ave 1925 Contributor 5013014022 254 4731 Brynhurst Ave 1925 Non-Contributor 5013012001 255 3804 Chanson Dr 1947 Contributor 5012030010 256 3807 Chanson Dr 1937 Contributor 5012027007 257 3815 Chanson Dr 1949 Non-Contributor 5012027008 258 3818 Chanson Dr 1936 Contributor 5012030009 259 3819 Chanson Dr 1937 Contributor 5012027009 260 3824 Chanson Dr 1936 Non-Contributor 5012030008 261 3832 Chanson Dr 1937 Contributor 5012030007 262 3833 Chanson Dr 1939 Non-Contributor 5012030006 263 3838 Chanson Dr 1937 Contributor 5012030006	251	4725 Brynhurst Ave	1925	Contributor	5013012002
254 4731 Brynhurst Ave 1925 Non-Contributor 5013012001 255 3804 Chanson Dr 1947 Contributor 5012030010 256 3807 Chanson Dr 1937 Contributor 5012027007 257 3815 Chanson Dr 1949 Non-Contributor 5012027008 258 3818 Chanson Dr 1936 Contributor 5012030009 259 3819 Chanson Dr 1937 Contributor 5012027009 260 3824 Chanson Dr 1936 Non-Contributor 5012030008 261 3832 Chanson Dr 1937 Contributor 5012030007 262 3833 Chanson Dr 1939 Non-Contributor 5012030006 263 3838 Chanson Dr 1937 Contributor 5012030006	252	4726 Brynhurst Ave	1928	Contributor	5013014021
255 3804 Chanson Dr 1947 Contributor 5012030010 256 3807 Chanson Dr 1937 Contributor 5012027007 257 3815 Chanson Dr 1949 Non-Contributor 5012027008 258 3818 Chanson Dr 1936 Contributor 5012030009 259 3819 Chanson Dr 1937 Contributor 5012027009 260 3824 Chanson Dr 1936 Non-Contributor 5012030008 261 3832 Chanson Dr 1937 Contributor 5012030007 262 3833 Chanson Dr 1939 Non-Contributor 5012030006 263 3838 Chanson Dr 1937 Contributor 5012030006	253	4730 Brynhurst Ave	1925	Contributor	5013014022
256 3807 Chanson Dr 1937 Contributor 5012027007 257 3815 Chanson Dr 1949 Non-Contributor 5012027008 258 3818 Chanson Dr 1936 Contributor 5012030009 259 3819 Chanson Dr 1937 Contributor 5012027009 260 3824 Chanson Dr 1936 Non-Contributor 5012030008 261 3832 Chanson Dr 1937 Contributor 5012030007 262 3833 Chanson Dr 1939 Non-Contributor 5012030006 263 3838 Chanson Dr 1937 Contributor 5012030006	254	4731 Brynhurst Ave	1925	Non-Contributor	5013012001
257 3815 Chanson Dr 1949 Non-Contributor 5012027008 258 3818 Chanson Dr 1936 Contributor 5012030009 259 3819 Chanson Dr 1937 Contributor 5012027009 260 3824 Chanson Dr 1936 Non-Contributor 5012030008 261 3832 Chanson Dr 1937 Contributor 5012030007 262 3833 Chanson Dr 1939 Non-Contributor 5012027010 263 3838 Chanson Dr 1937 Contributor 5012030006	255	3804 Chanson Dr	1947	Contributor	5012030010
258 3818 Chanson Dr 1936 Contributor 5012030009 259 3819 Chanson Dr 1937 Contributor 5012027009 260 3824 Chanson Dr 1936 Non-Contributor 5012030008 261 3832 Chanson Dr 1937 Contributor 5012030007 262 3833 Chanson Dr 1939 Non-Contributor 5012027010 263 3838 Chanson Dr 1937 Contributor 5012030006	256	3807 Chanson Dr	1937	Contributor	5012027007
259 3819 Chanson Dr 1937 Contributor 5012027009 260 3824 Chanson Dr 1936 Non-Contributor 5012030008 261 3832 Chanson Dr 1937 Contributor 5012030007 262 3833 Chanson Dr 1939 Non-Contributor 5012027010 263 3838 Chanson Dr 1937 Contributor 5012030006	257	3815 Chanson Dr	1949	Non-Contributor	5012027008
260 3824 Chanson Dr 1936 Non-Contributor 5012030008 261 3832 Chanson Dr 1937 Contributor 5012030007 262 3833 Chanson Dr 1939 Non-Contributor 5012027010 263 3838 Chanson Dr 1937 Contributor 5012030006	258	3818 Chanson Dr	1936	Contributor	5012030009
261 3832 Chanson Dr 1937 Contributor 5012030007 262 3833 Chanson Dr 1939 Non-Contributor 5012027010 263 3838 Chanson Dr 1937 Contributor 5012030006	259	3819 Chanson Dr	1937	Contributor	5012027009
262 3833 Chanson Dr 1939 Non-Contributor 5012027010 263 3838 Chanson Dr 1937 Contributor 5012030006	260	3824 Chanson Dr	1936	Non-Contributor	5012030008
263 3838 Chanson Dr 1937 Contributor 5012030006	261	3832 Chanson Dr	1937	Contributor	5012030007
	262	3833 Chanson Dr	1939	Non-Contributor	5012027010
264 3839 Chanson Dr 1935 Contributor 5012026017	263	3838 Chanson Dr	1937	Contributor	5012030006
<u> </u>	264	3839 Chanson Dr	1935	Contributor	5012026017

National Register of Historic Places Continuation Sheet

View Park Historic District
Name of Property
Los Angeles County, CA
County and State
Name of multiple listing (if applicable)

	2046 Changan Dr	1027	Contributor	E012020016
265	3846 Chanson Dr	1937	Contributor	5012030016 5012030004
266	3852 Chanson Dr	1941	Contributor	
267	3860 Chanson Dr	1948	Contributor	5012030003
268	4915 Chesley Ave	1950	Non-Contributor	5013004013
269	4921 Chesley Ave	1950	Contributor	5013004014
270	4925 Chesley Ave	1925	Contributor	5013004015
271	4929 Chesley Ave	1938	Contributor	5013004016
272	4930 Chesley Ave	1925	Contributor	5013009012
273	4935 Chesley Ave	1927	Non-Contributor	5013004017
274	5005 Chesley Ave	1926	Non-Contributor	5013004018
275	5008 Chesley Ave	1939	Contributor	5013008013
276	5009 Chesley Ave	1938	Non-Contributor	5013004019
277	5017 Chesley Ave	1929	Contributor	5013004020
278	5023 Chesley Ave	1927	Contributor	5013004021
279	5103 Chesley Ave	1926	Contributor	5013005003
280	5109 Chesley Ave	1925	Contributor	5013005004
281	4410 Circle View Blvd	1933	Contributor	5012008001
282	4415 Circle View Blvd	1930	Contributor	5012013020
283	4418 Circle View Blvd	1930s	Contributor	5012008026
284	4423 Circle View Blvd	1941	Contributor	5012013016
285	4428 Circle View Blvd	1939	Contributor	5012008025
286	4429 Circle View Blvd	1940	Contributor	5012013017
287	4435 Circle View Blvd	1939	Contributor	5012013018
288	4439 Circle View Blvd	1940	Contributor	5012013019
289	4501 Circle View Blvd	1929	Contributor	5012012021
290	4509 Circle View Blvd	1951	Non-Contributor	5012012022
291	4517 Circle View Blvd	1939	Contributor	5012012023
292	4522 Circle View Blvd	1928	Contributor	5012012035
293	4525 Circle View Blvd	1928	Contributor	5012012024
294	4530 Circle View Blvd	1947	Non-Contributor	5012012034
295	4531 Circle View Blvd	1928	Contributor	5012012025
296	4535 Circle View Blvd	1941	Contributor	5012012026
297	4545 Circle View Blvd	1949	Contributor	5012012027
298	4546 Circle View Blvd	1935	Contributor	5012012032
299	4549 Circle View Blvd	1947	Non-Contributor	5012012028
300	4554 Circle View Blvd	1951	Contributor	5012012030
301	4555 Circle View Blvd	1930	Contributor	5012012029
302	3702 Crestway Dr	1954	Contributor	5012024017

National Register of Historic Places Continuation Sheet

View Park Historic District
Name of Property
Los Angeles County, CA
County and State
Name of multiple listing (if applicable)

303	3710 Crestway Dr	1954	Contributor	5012024016
304	3721 Crestway Dr	1950	Contributor	5012022004
305	3727 Crestway Dr	1948	Contributor	5012022006
306	3735 Crestway Dr	1949	Contributor	5012022007
307	3739 Crestway Dr	1948	Non-Contributor	5012022008
308	3747 Crestway Dr	1951	Non-Contributor	5012022009
309	3750 Crestway Dr	1937	Contributor	5012025021
310	3751 Crestway Dr	1953	Contributor	5012022010
311	3766 Crestway Dr	1936	Contributor	5012025019
312	3767 Crestway Dr	1942	Non-Contributor	5012021001
313	3805 Crestway Dr	1942	Non-Contributor	5012021002
314	3811 Crestway Dr	1949	Contributor	5012021003
315	3817 Crestway Dr	1946	Contributor	5012021004
316	3834 Crestway Dr	1938	Contributor	5012025009
317	3835 Crestway Dr	1951	Contributor	5012021005
318	3842 Crestway Dr	1938	Contributor	5012025008
319	3845 Crestway Dr	1941	Contributor	5012021006
320	3849 Crestway Dr	1940	Non-Contributor	5012021007
321	3850 Crestway Dr	1938	Contributor	5012025007
322	3855 Crestway Dr	1936	Contributor	5012021008
323	3748 Crestway PI	1936	Contributor	5012024014
324	3752 Crestway PI	1929	Contributor	5012024013
325	3760 Crestway PI	1949	Contributor	5012024012
326	3766 Crestway PI	1955	Non-Contributor	5012024011
327	3772 Crestway PI	1954	Contributor	5012024010
328	3778 Crestway PI	1948	Contributor	5012024009
329	3802 Crestway PI	1947	Contributor	5012025014
330	3805 Crestway PI	1937	Contributor	5012025015
331	3810 Crestway PI	1950	Contributor	5012025013
332	3814 Crestway PI	1950	Contributor	5012025012
333	3815 Crestway PI	1937	Contributor	5012025016
334	3820 Crestway PI	1950	Contributor	5012025011
335	3826 Crestway PI	1939	Non-Contributor	5012025010
336	3829 Crestway PI	1948	Contributor	5012025017
337	3450 Crestwold Ave	1928	Contributor	5013008023
338	3451 Crestwold Ave	1950	Non-Contributor	5013009001
339	3456 Crestwold Ave	1925	Non-Contributor	5013008022
340	3457 Crestwold Ave	1925	Non-Contributor	5013009002

National Register of Historic Places Continuation Sheet

View Park Historic District
Name of Property
Los Angeles County, CA
County and State
Name of multiple listing (if applicable)

I	l	1	la o en e	
341	3462 Crestwold Ave	1925	Non-Contributor	5013008021
342	3463 Crestwold Ave	1935	Contributor	5013009003
343	3468 Crestwold Ave	1939	Contributor	5013008020
344	3469 Crestwold Ave	1925	Contributor	5013009004
345	3474 Crestwold Ave	1925	Contributor	5013008019
346	3475 Crestwold Ave	1927	Contributor	5013009005
347	3480 Crestwold Ave	1927	Contributor	5013008018
348	3481 Crestwold Ave	1926	Contributor	5013009006
349	3503 Crestwold Ave	1926	Contributor	5013009007
350	3504 Crestwold Ave	1929	Non-Contributor	5013008017
351	3509 Crestwold Ave	1929	Non-Contributor	5013009008
352	3510 Crestwold Ave	1925	Contributor	5013008016
353	3515 Crestwold Ave	1925	Contributor	5013009009
354	3516 Crestwold Ave	1926	Non-Contributor	5013008015
355	3520 Crestwold Ave	1925	Non-Contributor	5013008014
356	3521 Crestwold Ave	1927	Non-Contributor	5013009010
357	3525 Crestwold Ave	1938	Contributor	5013009011
358	5106 Deane Ave	1926	Contributor	5013002005
359	5110 Deane Ave	1925	Contributor	5013002006
360	5114 Deane Ave	1925	Contributor	5013002007
361	5118 Deane Ave	1935	Non-Contributor	5013002008
362	4207 Enoro Dr	1964	Contributor	5010008033
363	4215 Enoro Dr	1958	Contributor	5010008034
364	4216 Enoro Dr	1960	Contributor	5010008054
365	4225 Enoro Dr	1957	Contributor	5010008035
366	4255 Enoro Dr	1958	Contributor	5010008071
367	4259 Enoro Dr	1975	Non-Contributor	5010008039
368	4271 Enoro Dr	1957	Contributor	5010008040
369	4272 Enoro Dr	1958	Contributor	5010008053
370	4285 Enoro Dr	1956	Contributor	5010008041
371	4292 Enoro Dr	1960	Contributor	5010008052
372	4295 Enoro Dr	1964	Contributor	5010008042
373	4304 Enoro Dr	1957	Contributor	5010008051
374	4305 Enoro Dr	1963	Non-Contributor	5010008043
375	4315 Enoro Dr	1962	Contributor	5010008044
376	4320 Enoro Dr	1961	Contributor	5010008050
377	4325 Enoro Dr	1961	Contributor	5010008045
378	4326 Enoro Dr	1956	Contributor	5010008049

National Register of Historic Places Continuation Sheet

View Park Historic District
Name of Property
Los Angeles County, CA
County and State
Name of multiple listing (if applicable)

	4222 Frage Dr	1004	Non Contributor	L 5040000046 L
379	4333 Enoro Dr	1961	Non-Contributor	5010008046
380	4338 Enoro Dr	1959	Contributor	5010008048
381	4345 Enoro Dr	1975	Non-Contributor	5010008047
382	4350 Enoro Dr	1957	Contributor	5010008060
383	4353 Enoro Dr	1962	Contributor	5010004011
384	4809 Escalon Ave	1938	Non-Contributor	5011019006
385	4814 Escalon Ave	1940	Contributor	5011014013
386	4815 Escalon Ave	1949	Contributor	5011019005
387	4820 Escalon Ave	1939	Contributor	5011014012
388	4821 Escalon Ave	1950	Contributor	5011019004
389	4826 Escalon Ave	1949	Contributor	5011014011
390	4827 Escalon Ave	1950	Contributor	5011019003
391	4832 Escalon Ave	1949	Non-Contributor	5011014010
392	4835 Escalon Ave	1948	Contributor	5011019002
393	4838 Escalon Ave	1951	Contributor	5011014009
394	4843 Escalon Ave	1947	Contributor	5011019001
395	4844 Escalon Ave	1951	Non-Contributor	5011014008
396	4902 Escalon Ave	1940	Contributor	5011014007
397	4905 Escalon Ave	1946	Contributor	5011018010
398	4911 Escalon Ave	1946	Contributor	5011018009
399	4912 Escalon Ave	1947	Contributor	5011014006
400	4920 Escalon Ave	1947	Contributor	5011014005
401	4921 Escalon Ave	1939	Contributor	5011018008
402	4926 Escalon Ave	1946	Contributor	5011014004
403	4929 Escalon Ave	1941	Contributor	5011018007
404	4934 Escalon Ave	1948	Contributor	5011014003
405	4937 Escalon Ave	1948	Contributor	5011018006
406	4942 Escalon Ave	1948	Contributor	5011014002
407	4943 Escalon Ave	1947	Contributor	5011018005
408	4949 Escalon Ave	1946	Non-Contributor	5011018004
409	4954 Escalon Ave	1939	Contributor	5011014032
410	4957 Escalon Ave	1939	Contributor	5011018019
411	5004 Escalon Ave	1946	Contributor	5011015023
412	5007 Escalon Ave	1947	Non-Contributor	5011017033
413	5008 Escalon Ave	1947	Non-Contributor	5011015010
414	5013 Escalon Ave	1947	Contributor	5011017013
415	5018 Escalon Ave	1948	Non-Contributor	5011015009
416	5021 Escalon Ave	1939	Contributor	5011017012
410	552. 2556.5117.00	1.555	001101100101	33017312

National Register of Historic Places Continuation Sheet

_

418 5029 Escalon Ave 1941 Non-Contributor 5011017011 419 5039 Escalon Ave 1947 Contributor 5011017010 420 5105 Escalon Ave 1947 Non-Contributor 5011017009 421 5111 Escalon Ave 1940 Contributor 5011017008 422 5115 Escalon Ave 1940 Contributor 5011017006 423 5118 Escalon Ave 1941 Contributor 5011017006 424 5125 Escalon Ave 1939 Contributor 5011017006 425 5128 Escalon Ave 1941 Non-Contributor 5011016006 426 5129 Escalon Ave 1948 Non-Contributor 5011016005 427 5136 Escalon Ave 1940 Contributor 5011016004 428 5137 Escalon Ave 1940 Contributor 5011016004 430 5143 Escalon Ave 1940 Contributor 5011017003 431 5154 Escalon Ave 1949 Contributor 5011016003 433 <	l	5000 Faralan Ava	1040	Contributor	=04404=000
419 5039 Escalon Ave 1947 Contributor 5011017010 420 5105 Escalon Ave 1947 Non-Contributor 5011017009 421 5111 Escalon Ave 1941 Contributor 5011017008 422 5115 Escalon Ave 1940 Contributor 5011017006 423 5118 Escalon Ave 1941 Contributor 5011016007 424 5125 Escalon Ave 1938 Contributor 5011016006 425 5128 Escalon Ave 1941 Non-Contributor 5011016006 426 5129 Escalon Ave 1949 Non-Contributor 5011016005 427 5136 Escalon Ave 1949 Non-Contributor 5011016005 428 5137 Escalon Ave 1940 Contributor 5011016005 430 5143 Escalon Ave 1940 Contributor 5011016004 431 5154 Escalon Ave 1940 Contributor 5011016003 433 3658 Fairland Blvd 1947 Contributor 5011016003 433	417	5026 Escalon Ave	1948	Contributor	5011015008
420 5105 Escalon Ave 1947 Non-Contributor 5011017009 421 5111 Escalon Ave 1941 Contributor 5011017008 422 5115 Escalon Ave 1940 Contributor 5011017007 423 5118 Escalon Ave 1941 Contributor 5011016007 424 5125 Escalon Ave 1939 Contributor 5011016006 425 5128 Escalon Ave 1941 Non-Contributor 5011016006 426 5129 Escalon Ave 1948 Contributor 5011016006 427 5136 Escalon Ave 1949 Non-Contributor 5011017004 428 5137 Escalon Ave 1940 Contributor 5011017004 429 5142 Escalon Ave 1940 Contributor 5011016004 430 5143 Escalon Ave 1941 Non-Contributor 5011016003 431 5154 Escalon Ave 1949 Contributor 5011016003 432 3650 Fairland Blvd 1947 Contributor 5012009023 433					+
421 5111 Escalon Ave 1941 Contributor 5011017008 422 5115 Escalon Ave 1940 Contributor 5011017007 423 5118 Escalon Ave 1941 Contributor 5011016007 424 5125 Escalon Ave 1939 Contributor 5011016006 425 5128 Escalon Ave 1941 Non-Contributor 5011017006 426 5129 Escalon Ave 1948 Non-Contributor 5011017006 427 5136 Escalon Ave 1949 Non-Contributor 5011017004 428 5137 Escalon Ave 1940 Contributor 5011017004 429 5142 Escalon Ave 1940 Contributor 5011017003 430 5143 Escalon Ave 1941 Non-Contributor 5011016004 431 5154 Escalon Ave 1949 Contributor 5011017003 432 3650 Fairland Blvd 1947 Contributor 5012009021 433 3654 Fairland Blvd 1935 Contributor 501200902 434			-		
422 5115 Escalon Ave 1940 Contributor 5011017007 423 5118 Escalon Ave 1941 Contributor 5011016007 424 5125 Escalon Ave 1939 Contributor 5011017006 425 5128 Escalon Ave 1941 Non-Contributor 5011016006 426 5129 Escalon Ave 1949 Non-Contributor 5011017004 427 5136 Escalon Ave 1949 Non-Contributor 5011017004 428 5137 Escalon Ave 1940 Contributor 5011017003 429 5142 Escalon Ave 1940 Contributor 5011017003 430 5143 Escalon Ave 1941 Non-Contributor 5011016004 431 5154 Escalon Ave 1949 Contributor 5011016003 431 5154 Escalon Ave 1949 Contributor 5011016003 432 3650 Fairland Blvd 1935 Contributor 5012009023 433 3658 Fairland Blvd 1935 Contributor 5012009024 433			-		
423 5118 Escalon Ave 1941 Contributor 5011016007 424 5125 Escalon Ave 1939 Contributor 5011017006 425 5128 Escalon Ave 1941 Non-Contributor 5011017005 426 5129 Escalon Ave 1938 Contributor 5011017005 427 5136 Escalon Ave 1949 Non-Contributor 5011017004 428 5137 Escalon Ave 1940 Contributor 5011017003 429 5142 Escalon Ave 1940 Contributor 5011017003 430 5143 Escalon Ave 1941 Non-Contributor 5011017003 431 5154 Escalon Ave 1944 Contributor 5011016003 432 3650 Fairland Blvd 1947 Contributor 5011016003 433 3658 Fairland Blvd 1935 Contributor 5012009022 434 3664 Fairland Blvd 1932 Contributor 5012012044 436 3678 Fairland Blvd 1935 Contributor 5012012044 437			-		
424 5125 Escalon Ave 1939 Contributor 5011017006 425 5128 Escalon Ave 1941 Non-Contributor 5011016006 426 5129 Escalon Ave 1938 Contributor 5011017005 427 5136 Escalon Ave 1949 Non-Contributor 5011017004 428 5137 Escalon Ave 1940 Contributor 5011017004 429 5142 Escalon Ave 1940 Contributor 5011016004 430 5143 Escalon Ave 1941 Non-Contributor 5011016004 431 5154 Escalon Ave 1949 Contributor 5011016003 432 3650 Fairland Blvd 1947 Contributor 5011016003 433 3658 Fairland Blvd 1935 Contributor 5012009023 434 3664 Fairland Blvd 1932 Contributor 5012012041 436 3678 Fairland Blvd 1935 Contributor 5012012044 437 3681 Fairland Blvd 1935 Contributor 5012012044 433	422				+
425 5128 Escalon Ave 1941 Non-Contributor 5011016006 426 5129 Escalon Ave 1938 Contributor 5011017005 427 5136 Escalon Ave 1949 Non-Contributor 5011016005 428 5137 Escalon Ave 1940 Contributor 5011017004 429 5142 Escalon Ave 1941 Non-Contributor 5011017003 430 5143 Escalon Ave 1949 Contributor 5011017003 431 5154 Escalon Ave 1949 Contributor 5011016003 432 3650 Fairland Blvd 1947 Contributor 5012009023 433 3658 Fairland Blvd 1935 Contributor 5012009022 434 3664 Fairland Blvd 1932 Contributor 5012012041 435 3675 Fairland Blvd 1935 Contributor 5012012041 436 3678 Fairland Blvd 1935 Contributor 5012012044 437 3681 Fairland Blvd 1932 Contributor 5012012042 433	423		1941	Contributor	5011016007
426 5129 Escalon Ave 1938 Contributor 5011017005 427 5136 Escalon Ave 1949 Non-Contributor 5011016005 428 5137 Escalon Ave 1940 Contributor 5011017004 429 5142 Escalon Ave 1940 Contributor 5011016004 430 5143 Escalon Ave 1941 Non-Contributor 5011017003 431 5154 Escalon Ave 1949 Contributor 5011016003 432 3650 Fairland Blvd 1947 Contributor 5012009023 433 3658 Fairland Blvd 1935 Contributor 5012009022 434 3664 Fairland Blvd 1932 Contributor 5012009021 435 3675 Fairland Blvd 1935 Contributor 5012012041 436 3678 Fairland Blvd 1935 Contributor 5012012044 437 3681 Fairland Blvd 1935 Contributor 5012012044 438 3682 Fairland Blvd 1933 Contributor 5012012043 439	424	5125 Escalon Ave	1939	Contributor	5011017006
427 5136 Escalon Ave 1949 Non-Contributor 5011016005 428 5137 Escalon Ave 1940 Contributor 5011017004 429 5142 Escalon Ave 1940 Contributor 5011016004 430 5143 Escalon Ave 1941 Non-Contributor 5011017003 431 5154 Escalon Ave 1949 Contributor 5011016003 432 3650 Fairland Blvd 1935 Contributor 5012009023 433 3658 Fairland Blvd 1935 Contributor 5012009021 434 3664 Fairland Blvd 1932 Contributor 5012009021 435 3675 Fairland Blvd 1935 Contributor 5012012041 436 3678 Fairland Blvd 1935 Contributor 5012012044 437 3681 Fairland Blvd 1932 Contributor 5012012044 438 3682 Fairland Blvd 1933 Contributor 5012012043 439 3688 Fairland Blvd 1930 Contributor 5012012033 440	425	5128 Escalon Ave	1941	Non-Contributor	5011016006
428 5137 Escalon Ave 1940 Contributor 5011017004 429 5142 Escalon Ave 1940 Contributor 5011016004 430 5143 Escalon Ave 1941 Non-Contributor 5011017003 431 5154 Escalon Ave 1949 Contributor 5011016003 432 3650 Fairland Blvd 1947 Contributor 5012009023 433 3658 Fairland Blvd 1935 Contributor 5012009021 434 3664 Fairland Blvd 1932 Contributor 50120102041 436 3678 Fairland Blvd 1935 Contributor 5012012044 437 3681 Fairland Blvd 1935 Contributor 5012012044 438 3682 Fairland Blvd 1932 Contributor 5012012044 439 3688 Fairland Blvd 1933 Contributor 5012012043 439 3688 Fairland Blvd 1930 Contributor 5012012043 440 3600 Fairway Blvd 1935 Contributor 5012009018 441	426	5129 Escalon Ave	1938	Contributor	5011017005
429 5142 Escalon Ave 1940 Contributor 5011016004 430 5143 Escalon Ave 1941 Non-Contributor 5011017003 431 5154 Escalon Ave 1949 Contributor 5011016003 432 3650 Fairland Blvd 1947 Contributor 5012009023 433 3658 Fairland Blvd 1935 Contributor 5012009021 434 3664 Fairland Blvd 1932 Contributor 5012019041 435 3675 Fairland Blvd 1956 Contributor 5012012041 436 3678 Fairland Blvd 1935 Contributor 5012012044 437 3681 Fairland Blvd 1932 Contributor 5012012044 438 3682 Fairland Blvd 1932 Contributor 5012012043 439 3688 Fairland Blvd 1933 Contributor 5012012043 439 3688 Fairland Blvd 1930 Contributor 5012012043 449 3600 Fairway Blvd 1935 Contributor 5012009018 441	427	5136 Escalon Ave	1949	Non-Contributor	5011016005
430 5143 Escalon Ave 1941 Non-Contributor 5011017003 431 5154 Escalon Ave 1949 Contributor 5011016003 432 3650 Fairland Blvd 1947 Contributor 5012009023 433 3658 Fairland Blvd 1935 Contributor 5012009021 434 3664 Fairland Blvd 1932 Contributor 5012012041 435 3675 Fairland Blvd 1936 Contributor 5012012041 436 3678 Fairland Blvd 1935 Contributor 5012012044 437 3681 Fairland Blvd 1932 Contributor 5012012042 438 3682 Fairland Blvd 1933 Contributor 5012012042 438 3688 Fairland Blvd 1933 Contributor 5012012043 439 3688 Fairland Blvd 1930 Contributor 5012012033 440 3600 Fairway Blvd 1935 Contributor 5012012033 441 3610 Fairway Blvd 1930 Contributor 5012009018 442	428	5137 Escalon Ave	1940	Contributor	5011017004
431 5154 Escalon Ave 1949 Contributor 5011016003 432 3650 Fairland Blvd 1947 Contributor 5012009023 433 3658 Fairland Blvd 1935 Contributor 5012009022 434 3664 Fairland Blvd 1932 Contributor 5012009021 435 3675 Fairland Blvd 1956 Contributor 5012012041 436 3678 Fairland Blvd 1935 Contributor 5012012044 437 3681 Fairland Blvd 1932 Contributor 5012012042 438 3682 Fairland Blvd 1933 Contributor 5012012043 439 3688 Fairland Blvd 1930 Contributor 5012012033 440 3600 Fairway Blvd 1935 Contributor 5012012033 441 3610 Fairway Blvd 1935 Contributor 5012009018 442 3614 Fairway Blvd 1930 Contributor 5012009019 443 3620 Fairway Blvd 1932 Contributor 5012009026 444	429	5142 Escalon Ave	1940	Contributor	5011016004
432 3650 Fairland Blvd 1947 Contributor 5012009023 433 3658 Fairland Blvd 1935 Contributor 5012009021 434 3664 Fairland Blvd 1932 Contributor 5012009021 435 3675 Fairland Blvd 1956 Contributor 5012012041 436 3678 Fairland Blvd 1935 Contributor 5012012044 437 3681 Fairland Blvd 1932 Contributor 5012012042 438 3682 Fairland Blvd 1933 Contributor 5012012043 439 3688 Fairland Blvd 1930 Contributor 5012012033 440 3600 Fairway Blvd 1935 Contributor 5012009018 441 3610 Fairway Blvd 1936 Contributor 5012009018 442 3614 Fairway Blvd 1929 Contributor 5012009020 443 3620 Fairway Blvd 1932 Contributor 5012009028 444 3624 Fairway Blvd 1938 Contributor 5012008013 446	430	5143 Escalon Ave	1941	Non-Contributor	5011017003
433 3658 Fairland Blvd 1935 Contributor 5012009022 434 3664 Fairland Blvd 1932 Contributor 5012009021 435 3675 Fairland Blvd 1956 Contributor 5012012041 436 3678 Fairland Blvd 1935 Contributor 5012012042 437 3681 Fairland Blvd 1932 Contributor 5012012042 438 3682 Fairland Blvd 1933 Contributor 5012012043 439 3688 Fairland Blvd 1930 Contributor 5012012033 440 3600 Fairway Blvd 1935 Contributor 5012009018 441 3610 Fairway Blvd 1930 Contributor 5012009019 442 3614 Fairway Blvd 1929 Contributor 5012009020 443 3620 Fairway Blvd 1932 Contributor 5012009028 444 3624 Fairway Blvd 1932 Contributor 5012009024 445 3625 Fairway Blvd 1938 Contributor 5012008013 446	431	5154 Escalon Ave	1949	Contributor	5011016003
434 3664 Fairland Blvd 1932 Contributor 5012009021 435 3675 Fairland Blvd 1956 Contributor 5012012041 436 3678 Fairland Blvd 1935 Contributor 5012012044 437 3681 Fairland Blvd 1932 Contributor 5012012042 438 3682 Fairland Blvd 1933 Contributor 5012012043 439 3688 Fairland Blvd 1930 Contributor 5012012033 440 3600 Fairway Blvd 1935 Contributor 5012009018 441 3610 Fairway Blvd 1930 Contributor 5012009019 442 3614 Fairway Blvd 1929 Contributor 5012009020 443 3620 Fairway Blvd 1932 Contributor 5012009028 444 3624 Fairway Blvd 1932 Contributor 5012009027 445 3625 Fairway Blvd 1938 Contributor 5012008013 446 3632 Fairway Blvd 1934 Contributor 5012008014 448	432	3650 Fairland Blvd	1947	Contributor	5012009023
435 3675 Fairland Blvd 1956 Contributor 5012012041 436 3678 Fairland Blvd 1935 Contributor 5012012044 437 3681 Fairland Blvd 1932 Contributor 5012012042 438 3682 Fairland Blvd 1933 Contributor 5012012043 439 3688 Fairland Blvd 1930 Contributor 5012012033 440 3600 Fairway Blvd 1935 Contributor 5012009018 441 3610 Fairway Blvd 1930 Contributor 5012009019 442 3614 Fairway Blvd 1929 Contributor 5012009020 443 3620 Fairway Blvd 1932 Contributor 5012009028 444 3624 Fairway Blvd 1932 Contributor 5012009027 445 3625 Fairway Blvd 1938 Contributor 5012008013 446 3632 Fairway Blvd 1934 Contributor 5012008014 448 3636 Fairway Blvd 1934 Contributor 5012008015 450	433	3658 Fairland Blvd	1935	Contributor	5012009022
436 3678 Fairland Blvd 1935 Contributor 5012012044 437 3681 Fairland Blvd 1932 Contributor 5012012042 438 3682 Fairland Blvd 1933 Contributor 5012012043 439 3688 Fairland Blvd 1930 Contributor 5012012033 440 3600 Fairway Blvd 1935 Contributor 5012009018 441 3610 Fairway Blvd 1930 Contributor 5012009019 442 3614 Fairway Blvd 1929 Contributor 5012009020 443 3620 Fairway Blvd 1965 Contributor 5012009028 444 3624 Fairway Blvd 1932 Contributor 5012009027 445 3625 Fairway Blvd 1938 Contributor 5012008013 446 3632 Fairway Blvd 1935 Contributor 5012008014 448 3636 Fairway Blvd 1934 Contributor 5012008015 450 3644 Fairway Blvd 1938 Contributor 5012008015 451	434	3664 Fairland Blvd	1932	Contributor	5012009021
437 3681 Fairland Blvd 1932 Contributor 5012012042 438 3682 Fairland Blvd 1933 Contributor 5012012043 439 3688 Fairland Blvd 1930 Contributor 5012012033 440 3600 Fairway Blvd 1935 Contributor 5012009018 441 3610 Fairway Blvd 1930 Contributor 5012009019 442 3614 Fairway Blvd 1929 Contributor 5012009020 443 3620 Fairway Blvd 1965 Contributor 5012009028 444 3624 Fairway Blvd 1932 Contributor 5012009027 445 3625 Fairway Blvd 1938 Contributor 5012008013 446 3632 Fairway Blvd 1934 Contributor 5012008014 448 3636 Fairway Blvd 1934 Contributor 5012008015 449 3639 Fairway Blvd 1938 Contributor 5012008015 450 3644 Fairway Blvd 1930 Non-Contributor 5012008016 451	435	3675 Fairland Blvd	1956	Contributor	5012012041
438 3682 Fairland Blvd 1933 Contributor 5012012043 439 3688 Fairland Blvd 1930 Contributor 5012012033 440 3600 Fairway Blvd 1935 Contributor 5012009018 441 3610 Fairway Blvd 1930 Contributor 5012009019 442 3614 Fairway Blvd 1929 Contributor 5012009020 443 3620 Fairway Blvd 1965 Contributor 5012009028 444 3624 Fairway Blvd 1932 Contributor 5012009027 445 3625 Fairway Blvd 1938 Contributor 5012008013 446 3632 Fairway Blvd 1935 Contributor 5012008014 448 3636 Fairway Blvd 1934 Contributor 5012008014 449 3639 Fairway Blvd 1938 Contributor 5012008015 450 3644 Fairway Blvd 1938 Contributor 5012008016 451 3649 Fairway Blvd 1930 Non-Contributor 5012008017 452	436	3678 Fairland Blvd	1935	Contributor	5012012044
439 3688 Fairland Blvd 1930 Contributor 5012012033 440 3600 Fairway Blvd 1935 Contributor 5012009018 441 3610 Fairway Blvd 1930 Contributor 5012009019 442 3614 Fairway Blvd 1929 Contributor 5012009020 443 3620 Fairway Blvd 1965 Contributor 5012009028 444 3624 Fairway Blvd 1932 Contributor 5012009027 445 3625 Fairway Blvd 1938 Contributor 5012008013 446 3632 Fairway Blvd 1934 Contributor 5012008014 448 3636 Fairway Blvd 1934 Contributor 5012008015 449 3639 Fairway Blvd 1938 Contributor 5012008015 450 3644 Fairway Blvd 1930 Non-Contributor 5012008016 451 3649 Fairway Blvd 1934 Contributor 5012008016 452 3651 Fairway Blvd 1930 Contributor 5012008018 453	437	3681 Fairland Blvd	1932	Contributor	5012012042
440 3600 Fairway Blvd 1935 Contributor 5012009018 441 3610 Fairway Blvd 1930 Contributor 5012009019 442 3614 Fairway Blvd 1929 Contributor 5012009020 443 3620 Fairway Blvd 1965 Contributor 5012009028 444 3624 Fairway Blvd 1932 Contributor 5012009027 445 3625 Fairway Blvd 1938 Contributor 5012008013 446 3632 Fairway Blvd 1935 Contributor 5012009026 447 3635 Fairway Blvd 1934 Contributor 5012008014 448 3636 Fairway Blvd 1951 Non-Contributor 5012008015 449 3639 Fairway Blvd 1938 Contributor 5012008015 450 3644 Fairway Blvd 1930 Non-Contributor 5012008016 452 3651 Fairway Blvd 1934 Contributor 5012008017 453 3659 Fairway Blvd 1936 Contributor 5012008018	438	3682 Fairland Blvd	1933	Contributor	5012012043
441 3610 Fairway Blvd 1930 Contributor 5012009019 442 3614 Fairway Blvd 1929 Contributor 5012009020 443 3620 Fairway Blvd 1965 Contributor 5012009028 444 3624 Fairway Blvd 1932 Contributor 5012009027 445 3625 Fairway Blvd 1938 Contributor 5012008013 446 3632 Fairway Blvd 1935 Contributor 5012009026 447 3635 Fairway Blvd 1934 Contributor 5012008014 448 3636 Fairway Blvd 1951 Non-Contributor 5012008015 449 3639 Fairway Blvd 1938 Contributor 5012008015 450 3644 Fairway Blvd 1930 Non-Contributor 5012008016 451 3649 Fairway Blvd 1934 Contributor 5012008016 452 3651 Fairway Blvd 1930 Contributor 5012008017 453 3659 Fairway Blvd 1936 Contributor 5012008018	439	3688 Fairland Blvd	1930	Contributor	5012012033
442 3614 Fairway Blvd 1929 Contributor 5012009020 443 3620 Fairway Blvd 1965 Contributor 5012009028 444 3624 Fairway Blvd 1932 Contributor 5012009027 445 3625 Fairway Blvd 1938 Contributor 5012008013 446 3632 Fairway Blvd 1935 Contributor 5012009026 447 3635 Fairway Blvd 1934 Contributor 5012008014 448 3636 Fairway Blvd 1951 Non-Contributor 5012009025 449 3639 Fairway Blvd 1938 Contributor 5012008015 450 3644 Fairway Blvd 1930 Non-Contributor 5012008016 451 3649 Fairway Blvd 1934 Contributor 5012008016 452 3651 Fairway Blvd 1930 Contributor 5012008017 453 3659 Fairway Blvd 1936 Contributor 5012008018	440	3600 Fairway Blvd	1935	Contributor	5012009018
443 3620 Fairway Blvd 1965 Contributor 5012009028 444 3624 Fairway Blvd 1932 Contributor 5012009027 445 3625 Fairway Blvd 1938 Contributor 5012008013 446 3632 Fairway Blvd 1935 Contributor 5012009026 447 3635 Fairway Blvd 1934 Contributor 5012008014 448 3636 Fairway Blvd 1951 Non-Contributor 5012008015 449 3639 Fairway Blvd 1938 Contributor 5012008015 450 3644 Fairway Blvd 1930 Non-Contributor 5012008016 451 3649 Fairway Blvd 1934 Contributor 5012008016 452 3651 Fairway Blvd 1930 Contributor 5012008017 453 3659 Fairway Blvd 1936 Contributor 5012008018	441	3610 Fairway Blvd	1930	Contributor	5012009019
444 3624 Fairway Blvd 1932 Contributor 5012009027 445 3625 Fairway Blvd 1938 Contributor 5012008013 446 3632 Fairway Blvd 1935 Contributor 5012009026 447 3635 Fairway Blvd 1934 Contributor 5012008014 448 3636 Fairway Blvd 1951 Non-Contributor 5012009025 449 3639 Fairway Blvd 1938 Contributor 5012008015 450 3644 Fairway Blvd 1930 Non-Contributor 5012008016 451 3649 Fairway Blvd 1934 Contributor 5012008016 452 3651 Fairway Blvd 1930 Contributor 5012008017 453 3659 Fairway Blvd 1936 Contributor 5012008018	442	3614 Fairway Blvd	1929	Contributor	5012009020
445 3625 Fairway Blvd 1938 Contributor 5012008013 446 3632 Fairway Blvd 1935 Contributor 5012009026 447 3635 Fairway Blvd 1934 Contributor 5012008014 448 3636 Fairway Blvd 1951 Non-Contributor 5012009025 449 3639 Fairway Blvd 1938 Contributor 5012008015 450 3644 Fairway Blvd 1930 Non-Contributor 5012008016 451 3649 Fairway Blvd 1934 Contributor 5012008016 452 3651 Fairway Blvd 1930 Contributor 5012008017 453 3659 Fairway Blvd 1936 Contributor 5012008018	443	3620 Fairway Blvd	1965	Contributor	5012009028
445 3625 Fairway Blvd 1938 Contributor 5012008013 446 3632 Fairway Blvd 1935 Contributor 5012009026 447 3635 Fairway Blvd 1934 Contributor 5012008014 448 3636 Fairway Blvd 1951 Non-Contributor 5012009025 449 3639 Fairway Blvd 1938 Contributor 5012008015 450 3644 Fairway Blvd 1930 Non-Contributor 5012008016 451 3649 Fairway Blvd 1934 Contributor 5012008016 452 3651 Fairway Blvd 1930 Contributor 5012008017 453 3659 Fairway Blvd 1936 Contributor 5012008018	444	3624 Fairway Blvd	1932	Contributor	5012009027
446 3632 Fairway Blvd 1935 Contributor 5012009026 447 3635 Fairway Blvd 1934 Contributor 5012008014 448 3636 Fairway Blvd 1951 Non-Contributor 5012009025 449 3639 Fairway Blvd 1938 Contributor 5012008015 450 3644 Fairway Blvd 1930 Non-Contributor 5012009024 451 3649 Fairway Blvd 1934 Contributor 5012008016 452 3651 Fairway Blvd 1930 Contributor 5012008017 453 3659 Fairway Blvd 1936 Contributor 5012008018		3625 Fairway Blvd	1938	Contributor	5012008013
447 3635 Fairway Blvd 1934 Contributor 5012008014 448 3636 Fairway Blvd 1951 Non-Contributor 5012009025 449 3639 Fairway Blvd 1938 Contributor 5012008015 450 3644 Fairway Blvd 1930 Non-Contributor 5012009024 451 3649 Fairway Blvd 1934 Contributor 5012008016 452 3651 Fairway Blvd 1930 Contributor 5012008017 453 3659 Fairway Blvd 1936 Contributor 5012008018		3632 Fairway Blvd	1935	Contributor	5012009026
448 3636 Fairway Blvd 1951 Non-Contributor 5012009025 449 3639 Fairway Blvd 1938 Contributor 5012008015 450 3644 Fairway Blvd 1930 Non-Contributor 5012009024 451 3649 Fairway Blvd 1934 Contributor 5012008016 452 3651 Fairway Blvd 1930 Contributor 5012008017 453 3659 Fairway Blvd 1936 Contributor 5012008018		3635 Fairway Blvd	1934	Contributor	5012008014
449 3639 Fairway Blvd 1938 Contributor 5012008015 450 3644 Fairway Blvd 1930 Non-Contributor 5012009024 451 3649 Fairway Blvd 1934 Contributor 5012008016 452 3651 Fairway Blvd 1930 Contributor 5012008017 453 3659 Fairway Blvd 1936 Contributor 5012008018		3636 Fairway Blvd	1951	Non-Contributor	5012009025
450 3644 Fairway Blvd 1930 Non-Contributor 5012009024 451 3649 Fairway Blvd 1934 Contributor 5012008016 452 3651 Fairway Blvd 1930 Contributor 5012008017 453 3659 Fairway Blvd 1936 Contributor 5012008018		·	1938		5012008015
451 3649 Fairway Blvd 1934 Contributor 5012008016 452 3651 Fairway Blvd 1930 Contributor 5012008017 453 3659 Fairway Blvd 1936 Contributor 5012008018		·			5012009024
452 3651 Fairway Blvd 1930 Contributor 5012008017 453 3659 Fairway Blvd 1936 Contributor 5012008018		•			5012008016
453 3659 Fairway Blvd 1936 Contributor 5012008018		-			
		•			_
	454	3662 Fairway Blvd	1928	Contributor	5012012039

National Register of Historic Places Continuation Sheet

View Park Historic District
Name of Property
Los Angeles County, CA
County and State
Name of multiple listing (if applicable)

I	0007 5-1	14044	Location	=040000040
455	3667 Fairway Blvd	1941	Contributor	5012008019
456	3670 Fairway Blvd	1956	Contributor	5012012038
457	3673 Fairway Blvd	1941	Contributor	5012008020
458	3676 Fairway Blvd	1938	Contributor	5012012037
459	3679 Fairway Blvd	1939	Contributor	5012008021
460	3680 Fairway Blvd	1932	Contributor	5012012036
461	3685 Fairway Blvd	1940	Contributor	5012008022
462	3689 Fairway Blvd	1936	Contributor	5012008023
463	3695 Fairway Blvd	1935	Contributor	5012008024
464	3704 Fairway Blvd	1938	Contributor	5012017004
465	3710 Fairway Blvd	1940	Contributor	5012017003
466	3716 Fairway Blvd	1939	Contributor	5012017002
467	3719 Fairway Blvd	1940	Contributor	5012014011
468	3722 Fairway Blvd	1950	Contributor	5012017001
469	3725 Fairway Blvd	1949	Contributor	5012014012
470	3800 Fairway Blvd	1933	Contributor	5012016016
471	3801 Fairway Blvd	1958	Contributor	5012014013
472	3809 Fairway Blvd	1938	Non-Contributor	5012014014
473	3810 Fairway Blvd	1937	Contributor	5012016015
474	3813 Fairway Blvd	1931	Non-Contributor	5012014015
475	3814 Fairway Blvd	1930	Contributor	5012016014
476	3821 Fairway Blvd	1949	Contributor	5012014016
477	3825 Fairway Blvd	1930	Non-Contributor	5012015014
478	3826 Fairway Blvd	1936	Contributor	5012016013
479	3832 Fairway Blvd	1936	Contributor	5012016012
480	3837 Fairway Blvd	1935	Contributor	5012015015
481	3838 Fairway Blvd	1939	Contributor	5012016011
482	3841 Fairway Blvd	1930	Contributor	5012015016
483	3848 Fairway Blvd	1938	Contributor	5012016010
484	3849 Fairway Blvd	1928	Contributor	5012015017
485	3857 Fairway Blvd	1932	Contributor	5012015018
486	3860 Fairway Blvd	1938	Contributor	5012016009
487	3865 Fairway Blvd	1935	Contributor	5012015019
488	3866 Fairway Blvd	1938	Non-Contributor	5012016008
489	3876 Fairway Blvd	1938	Contributor	5012016007
490	3877 Fairway Blvd	1936	Contributor	5012015020
491	3880 Fairway Blvd	1939	Contributor	5012016032
492	3883 Fairway Blvd	1947	Non-Contributor	5012015021

National Register of Historic Places Continuation Sheet

View Park Historic District
Name of Property
Los Angeles County, CA
County and State
Name of multiple listing (if applicable)

400	3904 Fairway Blvd	1952	Contributor	5012016031
493	3905 Fairway Blvd	1952	Non-Contributor	50120150031
494	,			
495	3912 Fairway Blvd	1950	Contributor	5012016004
496	3915 Fairway Blvd	1950	Non-Contributor	5012015002
497	3920 Fairway Blvd	1951	Contributor	5012016003
498	3946 Fairway Blvd	1953	Contributor	5011009020
499	3954 Fairway Blvd	1953	Contributor	5011009019
500	3957 Fairway Blvd	1951	Non-Contributor	5011006003
501	3964 Fairway Blvd	1953	Non-Contributor	5011009018
502	3965 Fairway Blvd	1951	Contributor	5011006004
503	4003 Fairway Blvd	1951	Contributor	5011006005
504	4004 Fairway Blvd	1952	Contributor	5011009017
505	4012 Fairway Blvd	1952	Contributor	5011009016
506	4015 Fairway Blvd	1952	Contributor	5011006006
507	4020 Fairway Blvd	1953	Contributor	5011009015
508	4023 Fairway Blvd	1953	Contributor	5011006007
509	4028 Fairway Blvd	1952	Contributor	5011009014
510	4031 Fairway Blvd	1953	Contributor	5011006008
511	4036 Fairway Blvd	1952	Non-Contributor	5011009013
512	4039 Fairway Blvd	1955	Contributor	5011006009
513	4044 Fairway Blvd	1953	Contributor	5011009012
514	4049 Fairway Blvd	1956	Contributor	5011006010
515	4052 Fairway Blvd	1953	Contributor	5011008024
516	4057 Fairway Blvd	1952	Contributor	5011006011
517	4060 Fairway Blvd	1960	Contributor	5011008023
518	4065 Fairway Blvd	1952	Contributor	5011007001
519	4068 Fairway Blvd	1952	Contributor	5011008022
520	4073 Fairway Blvd	1952	Contributor	5011007002
521	4074 Fairway Blvd	1952	Contributor	5011008021
522	4101 Fairway Blvd	1953	Contributor	5011007003
523	4106 Fairway Blvd	1951	Non-Contributor	5011008020
524	4111 Fairway Blvd	1952	Contributor	5011007004
525	4116 Fairway Blvd	1951	Contributor	5011008019
526	4119 Fairway Blvd	1951	Contributor	5011007005
527	4125 Fairway Blvd	1951	Contributor	5011007006
528	4130 Fairway Blvd	1950	Contributor	5011007000
529	4132 Fairway Blvd	1950	Contributor	5011008017
	4135 Fairway Blvd	1951	Contributor	5011007007
530	1 4 100 I all way Divu	1301	Continuator	3011007007

National Register of Historic Places Continuation Sheet

View Park Historic District
Name of Property
Los Angeles County, CA
County and State
Name of multiple listing (if applicable)

İ	1	1	1	1 1
531	4140 Fairway Blvd	1950	Contributor	5011008016
532	4143 Fairway Blvd	1951	Contributor	5011007008
533	4149 Fairway Blvd	1951	Contributor	5011007009
534	4150 Fairway Blvd	1949	Contributor	5011008015
535	4159 Fairway Blvd	1951	Non-Contributor	5011007010
536	4160 Fairway Blvd	1949	Contributor	5011008014
537	4165 Fairway Blvd	1950	Contributor	5011007011
538	4166 Fairway Blvd	1951	Contributor	5011008013
539	4205 Fairway Blvd	1957	Contributor	5010009021
540	4206 Fairway Blvd	1957	Contributor	5010009036
541	4211 Fairway Blvd	1961	Contributor	5010009022
542	4212 Fairway Blvd	1957	Contributor	5010009035
543	4221 Fairway Blvd	1961	Contributor	5010009023
544	4222 Fairway Blvd	1960	Contributor	5010009034
545	4228 Fairway Blvd	1959	Contributor	5010009033
546	4229 Fairway Blvd	1959	Non-Contributor	5010009024
547	4235 Fairway Blvd	1963	Contributor	5010009025
548	4236 Fairway Blvd	1957	Contributor	5010009032
549	4242 Fairway Blvd	1957	Contributor	5010009031
550	4245 Fairway Blvd	1957	Contributor	5010009026
551	4250 Fairway Blvd	1957	Contributor	5010009030
552	4257 Fairway Blvd	1959	Contributor	5010009027
553	4258 Fairway Blvd	1960	Contributor	5010009029
554	4266 Fairway Blvd	1957	Contributor	5010009028
555	3452 Floresta Ave	1932	Contributor	5013007005
556	3453 Floresta Ave	1939	Contributor	5013008001
557	3456 Floresta Ave	1929	Non-Contributor	5013007004
558	3457 Floresta Ave	1954	Non-Contributor	5013008002
559	3462 Floresta Ave	1932	Contributor	5013007003
560	3463 Floresta Ave	1927	Contributor	5013008003
561	3466 Floresta Ave	1928	Contributor	5013007002
562	3467 Floresta Ave	1938	Non-Contributor	5013008004
563	3473 Floresta Ave	1939	Contributor	5013008005
564	3474 Floresta Ave	1926	Non-Contributor	5013007001
565	3477 Floresta Ave	1926	Contributor	5013008006
566	3501 Floresta Ave	1939	Contributor	5013008007
567	3502 Floresta Ave	1927	Contributor	5013006005
568	3507 Floresta Ave	1926	Non-Contributor	5013008008

National Register of Historic Places Continuation Sheet

View Park Historic District
Name of Property
Los Angeles County, CA
County and State
Name of multiple listing (if applicable)

569	3508 Floresta Ave	1949	Contributor	5013006004
570	3511 Floresta Ave	1949	Contributor	5013008009
571	3512 Floresta Ave	1927	Non-Contributor	5013006003
572	3515 Floresta Ave	1939	Contributor	5013008010
573	3518 Floresta Ave	1930	Contributor	5013006002
574	3519 Floresta Ave	1931	Contributor	5013008011
575	3524 Floresta Ave	1931	Contributor	5013006001
576	3527 Floresta Ave	1949	Contributor	5013008012
577	3556 Floresta Ave	1951	Non-Contributor	5013005002
578	3711 Floresta Way	1931	Contributor	5012024001
579	3714 Floresta Way	1937	Contributor	5012027001
580	3717 Floresta Way	1931	Contributor	5012024002
581	3720 Floresta Way	1940	Contributor	5012027002
582	3725 Floresta Way	1937	Contributor	5012024003
583	3730 Floresta Way	1937	Contributor	5012027003
584	3733 Floresta Way	1930	Contributor	5012024004
585	3736 Floresta Way	1931	Contributor	5012027022
586	3741 Floresta Way	1939	Contributor	5012024005
587	3742 Floresta Way	1948	Contributor	5012027021
588	3748 Floresta Way	1947	Contributor	5012027020
589	3751 Floresta Way	1936	Contributor	5012024006
590	3754 Floresta Way	1947	Non-Contributor	5012027019
591	3755 Floresta Way	1937	Contributor	5012024007
592	3760 Floresta Way	1947	Contributor	5012027018
593	3763 Floresta Way	1937	Contributor	5012024008
594	3768 Floresta Way	1950	Contributor	5012027017
595	3801 Floresta Way	1932	Contributor	5012025001
596	3804 Floresta Way	1949	Contributor	5012027016
597	3807 Floresta Way	1932	Contributor	5012025002
598	3810 Floresta Way	1939	Contributor	5012027015
599	3815 Floresta Way	1948	Contributor	5012025003
600	3821 Floresta Way	1932	Contributor	5012025004
601	3825 Floresta Way	1931	Contributor	5012025005
602	4914 Hillcrest Dr	1926	Contributor	5013003030
603	4915 Hillcrest Dr	1925	Non-Contributor	5013002018
604	4919 Hillcrest Dr	1938	Contributor	5013002019
605	4920 Hillcrest Dr	1926	Non-Contributor	5013003029
606	4924 Hillcrest Dr	1925	Contributor	5013003028

National Register of Historic Places Continuation Sheet

View Park Historic District
Name of Property
Los Angeles County, CA
County and State
Name of multiple listing (if applicable)

607	4929 Hillcrest Dr	1951	Contributor	5013002033
	4930 Hillcrest Dr	1926	Contributor	5013002033
608	4934 Hillcrest Dr	1927	Contributor	5013003027
609	4937 Hillcrest Dr	1958	Contributor	5013003020
610	5100 Hillcrest Dr	1939	Non-Contributor	5013002034
611	5101 Hillcrest Dr	1939	Contributor	
612	5101 Hillcrest Dr	1939	Contributor	5013002022
613				+
614	5109 Hillcrest Dr	1932	Non-Contributor Contributor	5013002023 5024006026
615	3516 Homeland Dr	1938	+	
616	3568 Homeland Dr	1941	Contributor	5024001010
617	3571 Homeland Dr	1939	Contributor	5024002034
618	3602 Homeland Dr	1938	Contributor	5012006031
619	3611 Homeland Dr	1953	Contributor	5012004014
620	3612 Homeland Dr	1941	Contributor	5012006015
621	3618 Homeland Dr	1933	Non-Contributor	5012006014
622	3624 Homeland Dr	1938	Non-Contributor	5012006013
623	3628 Homeland Dr	1930	Contributor	5012006012
624	3634 Homeland Dr	1941	Contributor	5012006011
625	3635 Homeland Dr	1949	Contributor	5012005010
626	3639 Homeland Dr	1929	Contributor	5012005011
627	3640 Homeland Dr	1936	Contributor	5012006010
628	3646 Homeland Dr	1950	Contributor	5012006009
629	3649 Homeland Dr	1937	Contributor	5012005012
630	3650 Homeland Dr	1929	Contributor	5012006008
631	3656 Homeland Dr	1950	Contributor	5012006007
632	3657 Homeland Dr	1949	Contributor	5012005013
633	3663 Homeland Dr	1938	Contributor	5012005014
634	3664 Homeland Dr	1939	Contributor	5012006006
635	3667 Homeland Dr	1930	Non-Contributor	5012005024
636	3670 Homeland Dr	1950	Contributor	5012006005
637	3701 Homeland Dr	2000s	Non-Contributor	5012005023
638	3702 Homeland Dr	1950	Contributor	5012006004
639	3703 Homeland Dr	1936	Contributor	5012005022
640	3709 Homeland Dr	1935	Contributor	5012005021
641	3710 Homeland Dr	1930	Contributor	5012006003
642	3714 Homeland Dr	1929	Non-Contributor	5012006002
643	3715 Homeland Dr	1936	Contributor	5012005020
644	3720 Homeland Dr	1938	Contributor	5012006001

National Register of Historic Places Continuation Sheet

View Park Historic District
Name of Property
Los Angeles County, CA
County and State
Name of multiple listing (if applicable)

645 646 647	3725 Homeland Dr	1936	Contributor	י אווויסוווע ווון
		4007	O a retuile retain	5012005019
617	3729 Homeland Dr	1937	Contributor	5012005018
	3736 Homeland Dr	1937	Contributor	5012006035
648	3737 Homeland Dr	1938	Contributor	5012005017
649	3603 Homeway Dr	1954	Contributor	5012004015
650	3611 Homeway Dr	1973	Non-Contributor	5012004016
651	3614 Homeway Dr	1934	Contributor	5012005009
652	3617 Homeway Dr	1936	Contributor	5012004017
653	3620 Homeway Dr	1929	Contributor	5012005008
654	3621 Homeway Dr	1929	Contributor	5012004018
655	3629 Homeway Dr	1949	Contributor	5012004019
656	3634 Homeway Dr	1950	Non-Contributor	5012005007
657	3635 Homeway Dr	1930	Contributor	5012004020
658	3640 Homeway Dr	1950	Contributor	5012005006
659	3641 Homeway Dr	1932	Contributor	5012004021
660	3646 Homeway Dr	1951	Non-Contributor	5012005005
661	3648 Homeway Dr	1929	Contributor	5012005004
662	3649 Homeway Dr	1940	Contributor	5012004022
663	3655 Homeway Dr	1957	Contributor	5012004023
664	3656 Homeway Dr	1941	Non-Contributor	5012005003
665	3661 Homeway Dr	1933	Non-Contributor	5012004024
666	3664 Homeway Dr	1946	Contributor	5012005002
667	3669 Homeway Dr	1938	Contributor	5012004001
668	4804 Inadale Ave	1960	Contributor	5010016034
669	4805 Inadale Ave	1970	Contributor	5010017033
670	4812 Inadale Ave	1969	Contributor	5010016033
671	4815 Inadale Ave	1960	Contributor	5010017034
672	4820 Inadale Ave	1965	Contributor	5010016032
673	4830 Inadale Ave	1959	Contributor	5010016031
674	4838 Inadale Ave	1959	Contributor	5010016030
675	4843 Inadale Ave	1965	Contributor	5010017035
676	4848 Inadale Ave	1959	Contributor	5010016029
677	4851 Inadale Ave	1963	Non-Contributor	5010017036
678	4854 Inadale Ave	1958	Contributor	5010016028
679	4859 Inadale Ave	1959	Contributor	5010017037
680	4860 Inadale Ave	1959	Contributor	5010016027
681	4904 Inadale Ave	1959	Contributor	5010016026
682	4905 Inadale Ave	1972	Non-Contributor	5010017038

National Register of Historic Places Continuation Sheet

View Park Historic District
Name of Property
Los Angeles County, CA
County and State
Name of multiple listing (if applicable)

683	4911 Inadale Ave		1 ('analuilar dan	L F040047000
1 1		1962	Contributor	5010017039
684	4914 Inadale Ave	1964	Non-Contributor	5010016025
685	4921 Inadale Ave	1963	Contributor	5010017040
686	4924 Inadale Ave	1963	Non-Contributor	5010016024
687	4930 Inadale Ave	1970	Non-Contributor	5010016023
688	4931 Inadale Ave	1964	Contributor	5010017041
689	4938 Inadale Ave	1965	Contributor	5010016022
690	4941 Inadale Ave	1963	Non-Contributor	5010017042
691	4948 Inadale Ave	1964	Contributor	5010016021
692	4951 Inadale Ave	1964	Contributor	5010017043
693	4613 Keniston Ave	1950	Contributor	5012019021
694	4616 Keniston Ave	1951	Contributor	5012019019
695	4623 Keniston Ave	1951	Contributor	5012019020
696	4700 Keniston Ave	1937	Contributor	5012021010
697	4701 Keniston Ave	1938	Contributor	5012020011
698	4707 Keniston Ave	1936	Contributor	5012020012
699	4713 Keniston Ave	1935	Contributor	5012020013
700	4718 Keniston Ave	1933	Contributor	5012021009
701	4719 Keniston Ave	1938	Contributor	5012020014
702	4725 Keniston Ave	1935	Contributor	5012020015
703	4733 Keniston Ave	1932	Contributor	5012020016
704	4737 Keniston Ave	1936	Contributor	5012020017
705	4745 Keniston Ave	1951	Contributor	5012020018
706	4755 Keniston Ave	1931	Contributor	5012020019
707	4756 Keniston Ave	1949	Contributor	5012025006
708	4759 Keniston Ave	1930	Contributor	5012020020
709	4801 Keniston Ave	1937	Contributor	5012026009
710	4810 Keniston Ave	1940	Contributor	5012027014
711	4811 Keniston Ave	1937	Contributor	5012026010
712	4815 Keniston Ave	1939	Contributor	5012026011
713	4821 Keniston Ave	1937	Contributor	5012026012
714	4827 Keniston Ave	1937	Contributor	5012026013
715	4828 Keniston Ave	1948	Contributor	5012027013
716	4833 Keniston Ave	1936	Contributor	5012026014
717	4836 Keniston Ave	1951	Contributor	5012027012
718	4839 Keniston Ave	1936	Non-Contributor	5012026015
719	4842 Keniston Ave	1949	Contributor	5012027011
720	4845 Keniston Ave	1935	Non-Contributor	5012026016

National Register of Historic Places Continuation Sheet

View Park Historic District
Name of Property
Los Angeles County, CA
County and State
Name of multiple listing (if applicable)

l	5000 Kanistan Ava	14040	Nan Cantributan	F00700047
721	5302 Keniston Ave	1949	Non-Contributor	5007008017
722	3905 Kenway Ave	1996	Non-Contributor	5011001032
723	3915 Kenway Ave	1996	Non-Contributor	5011001033
724	3921 Kenway Ave	1996	Non-Contributor	5011001035
725	3925 Kenway Ave	1996	Non-Contributor	5011001034
726	3930 Kenway Ave	1955	Contributor	5011005006
727	3933 Kenway Ave	1957	Non-Contributor	5011001030
728	3943 Kenway Ave	1955	Contributor	5011001014
729	3944 Kenway Ave	2006	Non-Contributor	5011005005
730	3951 Kenway Ave	2000	Non-Contributor	5011001015
731	3956 Kenway Ave	1955	Contributor	5011005004
732	3959 Kenway Ave	1951	Contributor	5011001016
733	3962 Kenway Ave	1961	Contributor	5011005003
734	3965 Kenway Ave	1949	Contributor	5011001017
735	3974 Kenway Ave	1959	Contributor	5011005002
736	3975 Kenway Ave	1955	Contributor	5011001018
737	4004 Kenway Ave	1954	Contributor	5011005001
738	4005 Kenway Ave	1952	Contributor	5011001019
739	4013 Kenway Ave	1951	Contributor	5011001020
740	4016 Kenway Ave	1951	Non-Contributor	5011004027
741	4021 Kenway Ave	1956	Contributor	5011003001
742	4022 Kenway Ave	1953	Contributor	5011004026
743	4028 Kenway Ave	1953	Non-Contributor	5011004025
744	4029 Kenway Ave	1954	Non-Contributor	5011003002
745	4036 Kenway Ave	1955	Non-Contributor	5011004024
746	4044 Kenway Ave	1956	Contributor	5011004023
747	4045 Kenway Ave	1953	Non-Contributor	5011003003
748	4050 Kenway Ave	1950	Contributor	5011004022
749	4057 Kenway Ave	1950	Contributor	5011003004
750	4058 Kenway Ave	1949	Contributor	5011004021
751	4065 Kenway Ave	1955	Non-Contributor	5011003005
752	4070 Kenway Ave	1951	Contributor	5011004020
753	4073 Kenway Ave	1950	Non-Contributor	5011003006
754	4104 Kenway Ave	1950	Contributor	5011004019
755	4105 Kenway Ave	1952	Contributor	5011003007
756	4115 Kenway Ave	1951	Non-Contributor	5011003008
757	4116 Kenway Ave	1950	Contributor	5011004018
758	4124 Kenway Ave	1952	Contributor	5011004017
130	1.2.1.toway / 100	1.002	Contributor	331100-017

National Register of Historic Places Continuation Sheet

View Park Historic District
Name of Property
Los Angeles County, CA
County and State
Name of multiple listing (if applicable)

759	4125 Kenway Ave	1951	Contributor	5011003009
760	4129 Kenway Ave	1953	Non-Contributor	5011003010
761	4139 Kenway Ave	1951	Contributor	5011003011
762	4144 Kenway Ave	1951	Contributor	5011004016
763	3452 Knoll Crest Ave	1925	Contributor	5013010027
764	3453 Knoll Crest Ave	1928	Contributor	5013011005
765	3458 Knoll Crest Ave	1925	Non-Contributor	5013010026
766	3459 Knoll Crest Ave	1925	Contributor	5013011006
767	3464 Knoll Crest Ave	1926	Non-Contributor	5013010025
768	3465 Knoll Crest Ave	1925	Contributor	5013011007
769	3470 Knoll Crest Ave	1925	Contributor	5013010024
770	3471 Knoll Crest Ave	1925	Contributor	5013011008
771	3476 Knoll Crest Ave	1925	Non-Contributor	5013010023
772	3477 Knoll Crest Ave	1925	Contributor	5013011009
773	3482 Knoll Crest Ave	1925	Non-Contributor	5013010022
774	3483 Knoll Crest Ave	1924	Non-Contributor	5013011010
775	3500 Knoll Crest Ave	1925	Non-Contributor	5013010021
776	3501 Knoll Crest Ave	1933	Contributor	5013011011
777	3506 Knoll Crest Ave	1926	Contributor	5013010020
778	3507 Knoll Crest Ave	1952	Contributor	5013011012
779	3512 Knoll Crest Ave	1925	Contributor	5013010019
780	3513 Knoll Crest Ave	1924	Contributor	5013011013
781	3519 Knoll Crest Ave	1936	Contributor	5013011014
782	3520 Knoll Crest Ave	1948	Contributor	5013010018
783	3524 Knoll Crest Ave	1926	Non-Contributor	5013010017
784	3704 Lorado Way	1951	Contributor	5012028010
785	3714 Lorado Way	1931	Contributor	5012028008
786	3716 Lorado Way	1936	Contributor	5012028007
787	3724 Lorado Way	1930	Contributor	5012028006
788	3730 Lorado Way	1940	Contributor	5012028005
789	3734 Lorado Way	1939	Contributor	5012028004
790	3744 Lorado Way	1932	Contributor	5012028003
791	3745 Lorado Way	1932	Contributor	5012027004
792	3752 Lorado Way	1932	Contributor	5012028002
793	3753 Lorado Way	1933	Contributor	5012027005
794	3757 Lorado Way	1937	Contributor	5012027006
795	3758 Lorado Way	1950	Contributor	5012028020
796	3800 Lorado Way	1931	Non-Contributor	5012029029

National Register of Historic Places Continuation Sheet

View Park Historic District
Name of Property
Los Angeles County, CA
County and State
Name of multiple listing (if applicable)

-0-	2014 Lorodo Wov	1931	Contributor	E012020012
797	3814 Lorado Way		Contributor	5012029013
798	3818 Lorado Way	1938	Contributor	5012029012
799	3823 Lorado Way	1938	Contributor	5012030011
800	3828 Lorado Way	1939	Non-Contributor	5012029011
801	3831 Lorado Way	1950	Contributor	5012030012
802	3836 Lorado Way	1949	Contributor	5012029010
803	3839 Lorado Way	1940	Non-Contributor	5012030013
804	3842 Lorado Way	1938	Contributor	5012029009
805	3847 Lorado Way	1951	Contributor	5012030014
806	3850 Lorado Way	1937	Contributor	5012029033
807	3853 Lorado Way	1947	Contributor	5012030017
808	3859 Lorado Way	1938	Contributor	5012030001
809	3860 Lorado Way	1938	Contributor	5012029032
810	3912 Lorado Way	1948	Contributor	5011016012
811	3919 Lorado Way	1949	Non-Contributor	5011015002
812	3920 Lorado Way	1947	Non-Contributor	5011016011
813	3925 Lorado Way	1949	Contributor	5011015003
814	3930 Lorado Way	1946	Contributor	5011016010
815	3935 Lorado Way	1952	Contributor	5011015004
816	3938 Lorado Way	1950	Contributor	5011016009
817	3941 Lorado Way	1950	Non-Contributor	5011015005
818	3948 Lorado Way	1948	Contributor	5011016008
819	3951 Lorado Way	1946	Contributor	5011015006
820	3959 Lorado Way	1946	Contributor	5011015007
821	4906 Maymont Dr	1962	Non-Contributor	5010002042
822	4907 Maymont Dr	1959	Contributor	5010002025
823	4921 Maymont Dr	1962	Contributor	5010002027
824	4922 Maymont Dr	1959	Contributor	5010002041
825	4931 Maymont Dr	1968	Non-Contributor	5010002028
826	4939 Maymont Dr	1963	Contributor	5010002029
827	4944 Maymont Dr	1965	Non-Contributor	5010002039
828	4945 Maymont Dr	1963	Non-Contributor	5010002030
829	4954 Maymont Dr	1974	Non-Contributor	5010002038
830	4955 Maymont Dr	1963	Contributor	5010002031
831	4963 Maymont Dr	1965	Contributor	5010002032
832	4966 Maymont Dr	1966	Contributor	5010002037
833	4971 Maymont Dr	1976	Non-Contributor	5010002033
834	4974 Maymont Dr	1971	Contributor	5010002036
004	i i i i i i i i i i i i i i i i i i i	.071	00.11.100101	00.0002000

National Register of Historic Places Continuation Sheet

View Park Historic District
Name of Property
Los Angeles County, CA
County and State
Name of multiple listing (if applicable)

835	4980 Maymont Dr	1959	Non-Contributor	5010002035
836	4981 Maymont Dr	1971	Non-Contributor	5010002033
837	3714 Monteith Dr	1931	Contributor	5012022016
838	3717 Monteith Dr	1949	Contributor	5012018016
839	3720 Monteith Dr	1931	Contributor	5012022015
	3723 Monteith Dr	1953	Contributor	5012018017
840	3726 Monteith Dr	1933	Contributor	5012018017
841	3731 Monteith Dr	1937	Contributor	5012018018
842	3732 Monteith Dr	1937	Contributor	5012018018
843			Non-Contributor	
844	3737 Monteith Dr	1951 1938		5012018019
845	3740 Monteith Dr		Contributor	5012022012
846	3743 Monteith Dr	1947	Contributor	5012018020
847	3746 Monteith Dr	1937	Contributor	5012022011
848	3749 Monteith Dr	1929	Contributor	5012018021
849	3754 Monteith Dr	1939	Non-Contributor	5012021021
850	3757 Monteith Dr	1940	Contributor	5012018022
851	3760 Monteith Dr	1947	Contributor	5012021020
852	3763 Monteith Dr	1938	Contributor	5012018023
853	3766 Monteith Dr	1950	Contributor	5012021019
854	3767 Monteith Dr	1931	Contributor	5012018024
855	3774 Monteith Dr	1950	Contributor	5012021018
856	3775 Monteith Dr	1948	Contributor	5012018025
857	3802 Monteith Dr	1952	Contributor	5012021017
858	3803 Monteith Dr	1951	Contributor	5012019011
859	3809 Monteith Dr	1948	Contributor	5012019012
860	3814 Monteith Dr	1951	Non-Contributor	5012021016
861	3814 Monteith Dr	1941	Contributor	5012021015
862	3817 Monteith Dr	1941	Contributor	5012019013
863	3820 Monteith Dr	1937	Contributor	5012021014
864	3821 Monteith Dr	1941	Contributor	5012019014
865	3826 Monteith Dr	1937	Contributor	5012021013
866	3827 Monteith Dr	1937	Contributor	5012019015
867	3833 Monteith Dr	1946	Contributor	5012019016
868	3834 Monteith Dr	1949	Contributor	5012021012
869	3837 Monteith Dr	1929	Contributor	5012019017
870	3842 Monteith Dr	1938	Contributor	5012021011
871	3843 Monteith Dr	1951	Contributor	5012019018
872	3883 Monteith Dr	1948	Contributor	5012019024

National Register of Historic Places Continuation Sheet

View Park Historic District
Name of Property
Los Angeles County, CA
County and State
Name of multiple listing (if applicable)

873	4058 Monteith Dr	1956	Contributor	5011020011
874	4066 Monteith Dr	1976	Non-Contributor	5011020010
875	4073 Monteith Dr	1956	Contributor	5011019013
876	4078 Monteith Dr	1956	Contributor	5011020009
877	4081 Monteith Dr	1961	Contributor	5011019014
878	4103 Monteith Dr	1972	Non-Contributor	5011019015
879	4106 Monteith Dr	1955	Contributor	5011020008
880	4115 Monteith Dr	1954	Contributor	5011019016
881	4116 Monteith Dr	1954	Contributor	5011020007
882	4127 Monteith Dr	1954	Contributor	5011019018
883	4130 Monteith Dr	1955	Contributor	5011020006
884	4205 Monteith Dr	1958	Contributor	5010012036
885	4206 Monteith Dr	1957	Contributor	5010012058
886	4211 Monteith Dr	1956	Contributor	5010012037
887	4214 Monteith Dr	1956	Contributor	5010012057
888	4221 Monteith Dr	1956	Contributor	5010012038
889	4224 Monteith Dr	1956	Contributor	5010012056
890	4229 Monteith Dr	1957	Contributor	5010012039
891	4232 Monteith Dr	1956	Contributor	5010012055
892	4235 Monteith Dr	1957	Contributor	5010012040
893	4240 Monteith Dr	1962	Contributor	5010012054
894	4245 Monteith Dr	1956	Contributor	5010012041
895	4255 Monteith Dr	1956	Contributor	5010012042
896	4305 Monteith Dr	1956	Contributor	5010012043
897	4312 Monteith Dr	1957	Contributor	5010013027
898	4315 Monteith Dr	1957	Contributor	5010012044
899	4320 Monteith Dr	1957	Contributor	5010013026
900	4325 Monteith Dr	1956	Contributor	5010012061
901	4330 Monteith Dr	1956	Contributor	5010013025
902	4333 Monteith Dr	1962	Contributor	5010012046
903	4338 Monteith Dr	1957	Contributor	5010013024
904	4346 Monteith Dr	1963	Contributor	5010013023
905	4347 Monteith Dr	1960	Contributor	5010012047
906	4351 Monteith Dr	1958	Contributor	5010012048
907	4354 Monteith Dr	1956	Contributor	5010013022
908	4360 Monteith Dr	1956	Contributor	5010013021
909	4363 Monteith Dr	1956	Contributor	5010012049
910	4373 Monteith Dr	1958	Contributor	5010012050

National Register of Historic Places Continuation Sheet

View Park Historic District
Name of Property
Los Angeles County, CA
County and State
Name of multiple listing (if applicable)

l	3450 Mount Vernon Dr	1045	Contributor	5024005015
911		1945	Contributor	
912	3451 Mount Vernon Dr	1949	Contributor	5024005013
913	3461 Mount Vernon Dr	1931	Contributor	5024005012
914	3465 Mount Vernon Dr	1927	Contributor	5024005011
915	3471 Mount Vernon Dr	1927	Contributor	5024005022
916	3472 Mount Vernon Dr	1940	Contributor	5024005021
917	3475 Mount Vernon Dr	1927	Contributor	5024005023
918	3481 Mount Vernon Dr	1941	Contributor	5024005024
919	3502 Mount Vernon Dr	1940	Contributor	5012009012
920	3519 Mount Vernon Dr	1930	Contributor	5024001009
921	3600 Mount Vernon Dr	1928	Contributor	5012008012
922	3601 Mount Vernon Dr	1933	Contributor	5012007011
923	3608 Mount Vernon Dr	1929	Contributor	5012008011
924	3609 Mount Vernon Dr	1933	Contributor	5012007012
925	3616 Mount Vernon Dr	1950	Contributor	5012008010
926	3622 Mount Vernon Dr	1951	Contributor	5012008009
927	3625 Mount Vernon Dr	1934	Contributor	5012007015
928	3626 Mount Vernon Dr	1929	Contributor	5012008008
929	3631 Mount Vernon Dr	1937	Contributor	5012007016
930	3634 Mount Vernon Dr	1948	Contributor	5012008007
931	3638 Mount Vernon Dr	1941	Contributor	5012008006
932	3639 Mount Vernon Dr	1939	Contributor	5012007017
933	3645 Mount Vernon Dr	1947	Contributor	5012007018
934	3646 Mount Vernon Dr	1936	Contributor	5012008005
935	3649 Mount Vernon Dr	1932	Contributor	5012007019
936	3650 Mount Vernon Dr	1936	Contributor	5012008004
937	3652 Mount Vernon Dr	1931	Contributor	5012008003
938	3655 Mount Vernon Dr	1927	Contributor	5012007020
939	3663 Mount Vernon Dr	1951	Non-Contributor	5012007021
940	3669 Mount Vernon Dr	1939	Contributor	5012007022
941	3700 Mount Vernon Dr	1930	Contributor	5012013013
942	3706 Mount Vernon Dr	1929	Contributor	5012013012
943	3715 Mount Vernon Dr	1940	Contributor	5012006033
944	3716 Mount Vernon Dr	1926	Contributor	5012013011
945	3719 Mount Vernon Dr	1949	Contributor	5012006034
946	3726 Mount Vernon Dr	1941	Contributor	5012013001
947	3804 Mount Vernon Dr	1941	Contributor	5012014005
948	3810 Mount Vernon Dr	1948	Non-Contributor	5012014004
9+0	To to mount vomon bi	1.0.10	1.10.1.00.111100101	33.201.004

National Register of Historic Places Continuation Sheet

View Park Historic District
Name of Property
Los Angeles County, CA
County and State
Name of multiple listing (if applicable)

950 3814 Mount Vernon Dr 1929 Contributor 5012014002 951 3822 Mount Vernon Dr 1956 Contributor 5012014002 952 3828 Mount Vernon Dr 1958 Contributor 5012014001 953 3832 Mount Vernon Dr 1931 Contributor 5012015013 954 3845 Mount Vernon Dr 1935 Contributor 5012015012 955 3848 Mount Vernon Dr 1935 Contributor 5012015012 956 3852 Mount Vernon Dr 1938 Non-Contributor 501201010 957 3853 Mount Vernon Dr 1931 Contributor 5012010102 958 3864 Mount Vernon Dr 1931 Contributor 501201002 959 3864 Mount Vernon Dr 1952 Contributor 501201500 960 3867 Mount Vernon Dr 1952 Non-Contributor 501201500 961 3875 Mount Vernon Dr 1952 Contributor 501201500 963 3878 Mount Vernon Dr 1929 Contributor 501201500	040	3811 Mount Vernon Dr	1935	Non-Contributor	5012005016
951 3822 Mount Vernon Dr 1956 Contributor 5012014002 952 3828 Mount Vernon Dr 1958 Contributor 5012014001 953 3832 Mount Vernon Dr 1931 Contributor 5012015013 954 3845 Mount Vernon Dr 1928 Contributor 5012015012 955 3848 Mount Vernon Dr 1929 Contributor 5012015016 956 3852 Mount Vernon Dr 1938 Non-Contributor 5012015016 957 3853 Mount Vernon Dr 1938 Non-Contributor 501201001 958 3861 Mount Vernon Dr 1931 Contributor 501201002 959 3864 Mount Vernon Dr 1952 Contributor 501201002 960 3867 Mount Vernon Dr 1952 Non-Contributor 501201002 961 3875 Mount Vernon Dr 1952 Non-Contributor 501201002 963 3878 Mount Vernon Dr 1952 Contributor 501201500 964 3879 Mount Vernon Dr 1958 Contributor 501201500	949			111111111111111111111111111111111111111	
952 3828 Mount Vernon Dr 1958 Contributor 5012014001 953 3832 Mount Vernon Dr 1931 Contributor 5012015013 954 3845 Mount Vernon Dr 1928 Contributor 5012015012 955 3848 Mount Vernon Dr 1935 Contributor 5012015022 957 3853 Mount Vernon Dr 1938 Non-Contributor 5012001015 958 3861 Mount Vernon Dr 1942 Non-Contributor 501200102 959 3864 Mount Vernon Dr 1931 Contributor 501200102 960 3867 Mount Vernon Dr 1952 Contributor 501201002 961 3872 Mount Vernon Dr 1952 Non-Contributor 501201002 962 3875 Mount Vernon Dr 1929 Contributor 501201002 963 3878 Mount Vernon Dr 1928 Contributor 501201002 963 3879 Mount Vernon Dr 1928 Contributor 501201002 965 3888 Mount Vernon Dr 1950 Contributor 5012001002 <td></td> <td></td> <td></td> <td></td> <td>+</td>					+
953 3832 Mount Vernon Dr 1931 Contributor 5012015013 954 3845 Mount Vernon Dr 1928 Contributor 5012010108 955 3848 Mount Vernon Dr 1935 Contributor 5012015022 956 3852 Mount Vernon Dr 1938 Non-Contributor 5012015016 957 3853 Mount Vernon Dr 1938 Non-Contributor 5012001019 958 3861 Mount Vernon Dr 1931 Contributor 5012001019 960 3867 Mount Vernon Dr 1931 Contributor 501200102 961 3872 Mount Vernon Dr 1952 Contributor 501201500 962 3875 Mount Vernon Dr 1929 Contributor 501201500 963 3878 Mount Vernon Dr 1929 Contributor 501201500 964 3879 Mount Vernon Dr 1928 Contributor 501201500 965 3887 Mount Vernon Dr 1946 Contributor 501200100 966 3888 Mount Vernon Dr 1946 Contributor 501201500					
954 3845 Mount Vernon Dr 1928 Contributor 5012001018 955 3848 Mount Vernon Dr 1935 Contributor 5012015022 956 3852 Mount Vernon Dr 1929 Contributor 5012015016 957 3853 Mount Vernon Dr 1938 Non-Contributor 5012001026 958 3861 Mount Vernon Dr 1942 Non-Contributor 5012001026 959 3864 Mount Vernon Dr 1931 Contributor 5012001006 960 3867 Mount Vernon Dr 1952 Contributor 5012001007 961 3872 Mount Vernon Dr 1952 Non-Contributor 5012015007 962 3875 Mount Vernon Dr 1952 Non-Contributor 5012015007 963 3878 Mount Vernon Dr 1928 Contributor 501201002 964 3879 Mount Vernon Dr 1952 Contributor 501201002 965 3888 Mount Vernon Dr 1946 Contributor 5012015006 967 3905 Mount Vernon Dr 1949 Contributor 5012015004					
955 3848 Mount Vernon Dr 1935 Contributor 5012015022 956 3852 Mount Vernon Dr 1929 Contributor 5012015010 957 3853 Mount Vernon Dr 1938 Non-Contributor 5012001012 958 3861 Mount Vernon Dr 1942 Non-Contributor 5012001020 959 3864 Mount Vernon Dr 1931 Contributor 501201000 960 3867 Mount Vernon Dr 1952 Contributor 5012001020 961 3875 Mount Vernon Dr 1952 Non-Contributor 501201002 963 3878 Mount Vernon Dr 1952 Non-Contributor 5012001022 963 3878 Mount Vernon Dr 1952 Contributor 5012001022 963 3878 Mount Vernon Dr 1950 Contributor 5012001002 964 3879 Mount Vernon Dr 1950 Contributor 5012001002 965 3888 Mount Vernon Dr 1946 Contributor 5012001002 967 3905 Mount Vernon Dr 1949 Contributor 501201000					
956 3852 Mount Vernon Dr 1929 Contributor 5012015010 957 3853 Mount Vernon Dr 1938 Non-Contributor 5012001019 958 3861 Mount Vernon Dr 1942 Non-Contributor 5012001020 959 3864 Mount Vernon Dr 1952 Contributor 501201002 960 3867 Mount Vernon Dr 1952 Contributor 501201002 961 3872 Mount Vernon Dr 1952 Non-Contributor 501201002 962 3875 Mount Vernon Dr 1952 Non-Contributor 501201002 963 3878 Mount Vernon Dr 1929 Contributor 501201002 964 3879 Mount Vernon Dr 1928 Contributor 5012001002 965 3887 Mount Vernon Dr 1950 Contributor 5012001002 966 3888 Mount Vernon Dr 1946 Contributor 5012001002 967 3905 Mount Vernon Dr 1952 Contributor 5012001002 968 3910 Mount Vernon Dr 1954 Contributor 5012001002					
957 3853 Mount Vernon Dr 1938 Non-Contributor 5012001019 958 3861 Mount Vernon Dr 1942 Non-Contributor 5012001020 959 3864 Mount Vernon Dr 1931 Contributor 5012015006 960 3867 Mount Vernon Dr 1952 Contributor 501201002 961 3872 Mount Vernon Dr 1952 Non-Contributor 501201002 962 3875 Mount Vernon Dr 1952 Non-Contributor 501201002 963 3878 Mount Vernon Dr 1929 Contributor 501201002 963 3879 Mount Vernon Dr 1928 Contributor 50120102 964 3879 Mount Vernon Dr 1946 Contributor 50120102 966 3888 Mount Vernon Dr 1946 Contributor 501201500 967 3905 Mount Vernon Dr 1949 Contributor 501201500 968 3910 Mount Vernon Dr 1949 Contributor 501201000 970 3930 Mount Vernon Dr 1951 Contributor 501201000	955				+
958 3861 Mount Vernon Dr 1942 Non-Contributor 5012001020 959 3864 Mount Vernon Dr 1931 Contributor 5012015008 960 3867 Mount Vernon Dr 1952 Contributor 501201021 961 3872 Mount Vernon Dr 1952 Non-Contributor 501201002 962 3875 Mount Vernon Dr 1952 Non-Contributor 501201002 963 3878 Mount Vernon Dr 1929 Contributor 501201002 964 3879 Mount Vernon Dr 1928 Contributor 501201024 965 3887 Mount Vernon Dr 1946 Contributor 501201002 966 3888 Mount Vernon Dr 1946 Contributor 5012015006 967 3905 Mount Vernon Dr 1949 Contributor 5012015004 968 3910 Mount Vernon Dr 1949 Contributor 5012015004 968 3925 Mount Vernon Dr 1951 Contributor 501201000 970 3930 Mount Vernon Dr 1959 Non-Contributor 501100600 <	956				
959 3864 Mount Vernon Dr 1931 Contributor 5012015008 960 3867 Mount Vernon Dr 1952 Contributor 501201002 961 3872 Mount Vernon Dr 1975 Non-Contributor 501201002 962 3875 Mount Vernon Dr 1952 Non-Contributor 501201002 963 3878 Mount Vernon Dr 1929 Contributor 50120102 964 3879 Mount Vernon Dr 1950 Contributor 501200102 965 3887 Mount Vernon Dr 1946 Contributor 501201002 966 3888 Mount Vernon Dr 1952 Contributor 501201000 967 3905 Mount Vernon Dr 1949 Contributor 501201000 968 3910 Mount Vernon Dr 1951 Contributor 501201000 969 3925 Mount Vernon Dr 1951 Contributor 501201000 970 3930 Mount Vernon Dr 1954 Contributor 501100600 971 3952 Mount Vernon Dr 1953 Contributor 501100600	957	3853 Mount Vernon Dr	1938	Non-Contributor	5012001019
960 3867 Mount Vernon Dr 1952 Contributor 5012001021 961 3872 Mount Vernon Dr 1975 Non-Contributor 5012015007 962 3875 Mount Vernon Dr 1952 Non-Contributor 501201022 963 3878 Mount Vernon Dr 1929 Contributor 501201020 964 3879 Mount Vernon Dr 1950 Contributor 5012001022 965 3887 Mount Vernon Dr 1946 Contributor 501201002 966 3888 Mount Vernon Dr 1946 Contributor 501201000 967 3905 Mount Vernon Dr 1949 Contributor 501201000 968 3910 Mount Vernon Dr 1951 Contributor 501201000 969 3925 Mount Vernon Dr 1951 Contributor 501201000 970 3930 Mount Vernon Dr 1954 Contributor 501100600 971 3952 Mount Vernon Dr 1953 Contributor 501100600 972 3955 Mount Vernon Dr 1953 Contributor 501100600 <	958	3861 Mount Vernon Dr	1942	Non-Contributor	5012001020
961 3872 Mount Vernon Dr 1975 Non-Contributor 5012015007 962 3875 Mount Vernon Dr 1952 Non-Contributor 501201002 963 3878 Mount Vernon Dr 1929 Contributor 5012015006 964 3879 Mount Vernon Dr 1928 Contributor 5012001022 965 3887 Mount Vernon Dr 1950 Contributor 501201002 966 3888 Mount Vernon Dr 1946 Contributor 5012015006 967 3905 Mount Vernon Dr 1952 Contributor 501201000 968 3910 Mount Vernon Dr 1949 Contributor 501201000 969 3925 Mount Vernon Dr 1951 Contributor 501201000 970 3930 Mount Vernon Dr 1959 Non-Contributor 5012015000 971 3952 Mount Vernon Dr 1954 Contributor 501100600 972 3955 Mount Vernon Dr 1953 Contributor 501100600 973 3958 Mount Vernon Dr 1952 Contributor 501100600	959	3864 Mount Vernon Dr	1931	Contributor	5012015008
962 3875 Mount Vernon Dr 1952 Non-Contributor 5012001022 963 3878 Mount Vernon Dr 1929 Contributor 5012015006 964 3879 Mount Vernon Dr 1928 Contributor 5012001022 965 3887 Mount Vernon Dr 1950 Contributor 501201002 966 3888 Mount Vernon Dr 1946 Contributor 5012015002 967 3905 Mount Vernon Dr 1952 Contributor 501201000 968 3910 Mount Vernon Dr 1949 Contributor 5012015002 969 3925 Mount Vernon Dr 1951 Contributor 501201000 970 3930 Mount Vernon Dr 1959 Non-Contributor 5012015002 971 3952 Mount Vernon Dr 1953 Contributor 5011006002 972 3955 Mount Vernon Dr 1953 Contributor 5011006002 973 3958 Mount Vernon Dr 1954 Contributor 5011006013 974 3961 Mount Vernon Dr 1954 Contributor 5011006013 <td>960</td> <td>3867 Mount Vernon Dr</td> <td>1952</td> <td>Contributor</td> <td>5012001021</td>	960	3867 Mount Vernon Dr	1952	Contributor	5012001021
963 3878 Mount Vernon Dr 1929 Contributor 5012015006 964 3879 Mount Vernon Dr 1928 Contributor 5012001023 965 3887 Mount Vernon Dr 1950 Contributor 5012010023 966 3888 Mount Vernon Dr 1946 Contributor 5012015002 967 3905 Mount Vernon Dr 1952 Contributor 5012015002 968 3910 Mount Vernon Dr 1949 Contributor 5012015002 969 3925 Mount Vernon Dr 1951 Contributor 5012015001 970 3930 Mount Vernon Dr 1959 Non-Contributor 5012015001 971 3952 Mount Vernon Dr 1954 Contributor 5011006002 972 3955 Mount Vernon Dr 1953 Contributor 5011006002 973 3958 Mount Vernon Dr 1952 Contributor 501100601 974 3961 Mount Vernon Dr 1954 Contributor 501100601 975 4002 Mount Vernon Dr 1955 Contributor 501100601	961	3872 Mount Vernon Dr	1975	Non-Contributor	5012015007
964 3879 Mount Vernon Dr 1928 Contributor 5012001023 965 3887 Mount Vernon Dr 1950 Contributor 5012001024 966 3888 Mount Vernon Dr 1946 Contributor 5012015005 967 3905 Mount Vernon Dr 1952 Contributor 5012010003 968 3910 Mount Vernon Dr 1949 Contributor 5012015002 969 3925 Mount Vernon Dr 1951 Contributor 5012001001 970 3930 Mount Vernon Dr 1959 Non-Contributor 5012015001 971 3952 Mount Vernon Dr 1954 Contributor 501100602 972 3955 Mount Vernon Dr 1953 Contributor 5011004002 973 3958 Mount Vernon Dr 1954 Contributor 5011006018 974 3961 Mount Vernon Dr 1954 Contributor 5011006018 975 4002 Mount Vernon Dr 1955 Contributor 5011006018 976 4003 Mount Vernon Dr 1953 Contributor 5011006018	962	3875 Mount Vernon Dr	1952	Non-Contributor	5012001022
965 3887 Mount Vernon Dr 1950 Contributor 5012001024 966 3888 Mount Vernon Dr 1946 Contributor 5012015006 967 3905 Mount Vernon Dr 1952 Contributor 5012001003 968 3910 Mount Vernon Dr 1949 Contributor 501201004 969 3925 Mount Vernon Dr 1951 Contributor 501201000 970 3930 Mount Vernon Dr 1959 Non-Contributor 5012015004 971 3952 Mount Vernon Dr 1954 Contributor 5011006002 972 3955 Mount Vernon Dr 1953 Contributor 5011004002 973 3958 Mount Vernon Dr 1952 Contributor 5011006018 974 3961 Mount Vernon Dr 1954 Contributor 5011004003 975 4002 Mount Vernon Dr 1955 Contributor 5011004004 977 4010 Mount Vernon Dr 1953 Contributor 5011004004 979 4018 Mount Vernon Dr 1953 Contributor 5011006016	963	3878 Mount Vernon Dr	1929	Contributor	5012015006
966 3888 Mount Vernon Dr 1946 Contributor 5012015006 967 3905 Mount Vernon Dr 1952 Contributor 5012001003 968 3910 Mount Vernon Dr 1949 Contributor 5012015004 969 3925 Mount Vernon Dr 1951 Contributor 5012001001 970 3930 Mount Vernon Dr 1959 Non-Contributor 5012015001 971 3952 Mount Vernon Dr 1954 Contributor 5011006002 972 3955 Mount Vernon Dr 1953 Contributor 5011004002 973 3958 Mount Vernon Dr 1952 Contributor 5011004002 974 3961 Mount Vernon Dr 1954 Contributor 5011004003 975 4002 Mount Vernon Dr 1950 Non-Contributor 5011004003 977 4010 Mount Vernon Dr 1953 Contributor 5011004004 978 4011 Mount Vernon Dr 1953 Contributor 5011004006 979 4018 Mount Vernon Dr 1955 Contributor 5011006016 <	964	3879 Mount Vernon Dr	1928	Contributor	5012001023
967 3905 Mount Vernon Dr 1952 Contributor 5012001003 968 3910 Mount Vernon Dr 1949 Contributor 5012015004 969 3925 Mount Vernon Dr 1951 Contributor 5012001001 970 3930 Mount Vernon Dr 1959 Non-Contributor 5012015004 971 3952 Mount Vernon Dr 1954 Contributor 5011006002 972 3955 Mount Vernon Dr 1953 Contributor 5011006013 973 3958 Mount Vernon Dr 1952 Contributor 5011006013 974 3961 Mount Vernon Dr 1954 Contributor 5011006013 975 4002 Mount Vernon Dr 1950 Non-Contributor 5011006018 976 4003 Mount Vernon Dr 1955 Contributor 5011006018 977 4010 Mount Vernon Dr 1953 Contributor 5011006018 979 4018 Mount Vernon Dr 1957 Contributor 5011006016 980 4019 Mount Vernon Dr 1955 Contributor 5011006016 <	965	3887 Mount Vernon Dr	1950	Contributor	5012001024
968 3910 Mount Vernon Dr 1949 Contributor 5012015004 969 3925 Mount Vernon Dr 1951 Contributor 5012001001 970 3930 Mount Vernon Dr 1959 Non-Contributor 5012015001 971 3952 Mount Vernon Dr 1954 Contributor 5011006002 972 3955 Mount Vernon Dr 1953 Contributor 5011004002 973 3958 Mount Vernon Dr 1952 Contributor 5011006018 974 3961 Mount Vernon Dr 1954 Contributor 5011004003 975 4002 Mount Vernon Dr 1950 Non-Contributor 5011006018 976 4003 Mount Vernon Dr 1955 Contributor 5011004004 977 4010 Mount Vernon Dr 1953 Contributor 5011006018 979 4018 Mount Vernon Dr 1953 Contributor 5011006018 980 4019 Mount Vernon Dr 1955 Contributor 5011006018 981 4025 Mount Vernon Dr 1954 Contributor 5011006018 <	966	3888 Mount Vernon Dr	1946	Contributor	5012015005
969 3925 Mount Vernon Dr 1951 Contributor 5012001001 970 3930 Mount Vernon Dr 1959 Non-Contributor 5012015001 971 3952 Mount Vernon Dr 1954 Contributor 5011006002 972 3955 Mount Vernon Dr 1953 Contributor 5011004002 973 3958 Mount Vernon Dr 1952 Contributor 5011006018 974 3961 Mount Vernon Dr 1954 Contributor 5011004003 975 4002 Mount Vernon Dr 1950 Non-Contributor 5011006018 976 4003 Mount Vernon Dr 1955 Contributor 5011004004 977 4010 Mount Vernon Dr 1953 Contributor 5011006016 978 4011 Mount Vernon Dr 1953 Contributor 5011006016 980 4019 Mount Vernon Dr 1955 Contributor 5011006016 981 4025 Mount Vernon Dr 1954 Contributor 5011006016 983 4034 Mount Vernon Dr 1951 Contributor 5011006016 <	967	3905 Mount Vernon Dr	1952	Contributor	5012001003
970 3930 Mount Vernon Dr 1959 Non-Contributor 5012015007 971 3952 Mount Vernon Dr 1954 Contributor 5011006002 972 3955 Mount Vernon Dr 1953 Contributor 5011004002 973 3958 Mount Vernon Dr 1952 Contributor 5011006018 974 3961 Mount Vernon Dr 1954 Contributor 5011004003 975 4002 Mount Vernon Dr 1950 Non-Contributor 5011006018 976 4003 Mount Vernon Dr 1955 Contributor 5011004004 977 4010 Mount Vernon Dr 1953 Contributor 5011006017 978 4011 Mount Vernon Dr 1953 Contributor 5011006016 980 4019 Mount Vernon Dr 1955 Contributor 5011006016 981 4025 Mount Vernon Dr 1954 Contributor 5011006016 982 4026 Mount Vernon Dr 1951 Contributor 5011006016 983 4034 Mount Vernon Dr 1953 Contributor 5011006016 <	968	3910 Mount Vernon Dr	1949	Contributor	5012015004
971 3952 Mount Vernon Dr 1954 Contributor 5011006002 972 3955 Mount Vernon Dr 1953 Contributor 5011004002 973 3958 Mount Vernon Dr 1952 Contributor 5011006018 974 3961 Mount Vernon Dr 1954 Contributor 5011004003 975 4002 Mount Vernon Dr 1950 Non-Contributor 5011006018 976 4003 Mount Vernon Dr 1955 Contributor 5011004004 977 4010 Mount Vernon Dr 1953 Contributor 5011006017 978 4011 Mount Vernon Dr 1953 Contributor 5011004008 979 4018 Mount Vernon Dr 1957 Contributor 5011006018 980 4019 Mount Vernon Dr 1955 Contributor 5011004006 981 4025 Mount Vernon Dr 1954 Contributor 5011006018 983 4034 Mount Vernon Dr 1951 Contributor 5011006018 984 4035 Mount Vernon Dr 1953 Contributor 5011006013	969	3925 Mount Vernon Dr	1951	Contributor	5012001001
972 3955 Mount Vernon Dr 1953 Contributor 5011004002 973 3958 Mount Vernon Dr 1952 Contributor 5011006018 974 3961 Mount Vernon Dr 1954 Contributor 5011004002 975 4002 Mount Vernon Dr 1950 Non-Contributor 5011006018 976 4003 Mount Vernon Dr 1955 Contributor 5011004002 977 4010 Mount Vernon Dr 1953 Contributor 5011006017 978 4011 Mount Vernon Dr 1953 Contributor 5011004008 979 4018 Mount Vernon Dr 1957 Contributor 5011006016 980 4019 Mount Vernon Dr 1955 Contributor 5011004008 981 4025 Mount Vernon Dr 1954 Contributor 5011006018 983 4034 Mount Vernon Dr 1951 Contributor 5011006018 984 4035 Mount Vernon Dr 1953 Contributor 5011006013 985 4040 Mount Vernon Dr 1950 Contributor 5011006013	970	3930 Mount Vernon Dr	1959	Non-Contributor	5012015001
973 3958 Mount Vernon Dr 1952 Contributor 5011006019 974 3961 Mount Vernon Dr 1954 Contributor 5011004003 975 4002 Mount Vernon Dr 1950 Non-Contributor 5011006018 976 4003 Mount Vernon Dr 1955 Contributor 5011004004 977 4010 Mount Vernon Dr 1953 Contributor 5011006017 978 4011 Mount Vernon Dr 1953 Contributor 5011004008 979 4018 Mount Vernon Dr 1957 Contributor 5011006016 980 4019 Mount Vernon Dr 1955 Contributor 5011004008 981 4025 Mount Vernon Dr 1954 Contributor 5011006018 982 4026 Mount Vernon Dr 1952 Contributor 5011006018 983 4034 Mount Vernon Dr 1951 Contributor 5011006018 984 4035 Mount Vernon Dr 1953 Contributor 5011006013 985 4040 Mount Vernon Dr 1950 Contributor 5011006013	971	3952 Mount Vernon Dr	1954	Contributor	5011006002
974 3961 Mount Vernon Dr 1954 Contributor 5011004003 975 4002 Mount Vernon Dr 1950 Non-Contributor 5011006018 976 4003 Mount Vernon Dr 1955 Contributor 5011004002 977 4010 Mount Vernon Dr 1953 Contributor 5011006017 978 4011 Mount Vernon Dr 1953 Contributor 5011004005 979 4018 Mount Vernon Dr 1957 Contributor 5011006016 980 4019 Mount Vernon Dr 1955 Contributor 5011004006 981 4025 Mount Vernon Dr 1954 Contributor 5011006015 982 4026 Mount Vernon Dr 1952 Contributor 5011006014 984 4035 Mount Vernon Dr 1953 Contributor 5011006013 985 4040 Mount Vernon Dr 1950 Contributor 5011006013	972	3955 Mount Vernon Dr	1953	Contributor	5011004002
975 4002 Mount Vernon Dr 1950 Non-Contributor 5011006018 976 4003 Mount Vernon Dr 1955 Contributor 5011004004 977 4010 Mount Vernon Dr 1953 Contributor 5011006017 978 4011 Mount Vernon Dr 1953 Contributor 5011004008 979 4018 Mount Vernon Dr 1957 Contributor 5011006018 980 4019 Mount Vernon Dr 1955 Contributor 5011004007 981 4025 Mount Vernon Dr 1954 Contributor 5011006018 982 4026 Mount Vernon Dr 1952 Contributor 5011006018 983 4034 Mount Vernon Dr 1951 Contributor 5011006018 984 4035 Mount Vernon Dr 1953 Contributor 5011006018 985 4040 Mount Vernon Dr 1950 Contributor 5011006013	973	3958 Mount Vernon Dr	1952	Contributor	5011006019
976 4003 Mount Vernon Dr 1955 Contributor 5011004004 977 4010 Mount Vernon Dr 1953 Contributor 5011006017 978 4011 Mount Vernon Dr 1953 Contributor 5011004005 979 4018 Mount Vernon Dr 1957 Contributor 5011006016 980 4019 Mount Vernon Dr 1955 Contributor 5011004006 981 4025 Mount Vernon Dr 1954 Contributor 5011004007 982 4026 Mount Vernon Dr 1952 Contributor 5011006015 983 4034 Mount Vernon Dr 1951 Contributor 5011006014 984 4035 Mount Vernon Dr 1953 Contributor 5011006013 985 4040 Mount Vernon Dr 1950 Contributor 5011006013	974	3961 Mount Vernon Dr	1954	Contributor	5011004003
977 4010 Mount Vernon Dr 1953 Contributor 5011006017 978 4011 Mount Vernon Dr 1953 Contributor 5011004005 979 4018 Mount Vernon Dr 1957 Contributor 5011006016 980 4019 Mount Vernon Dr 1955 Contributor 5011004006 981 4025 Mount Vernon Dr 1954 Contributor 5011004007 982 4026 Mount Vernon Dr 1952 Contributor 5011006015 983 4034 Mount Vernon Dr 1951 Contributor 5011006014 984 4035 Mount Vernon Dr 1953 Contributor 5011004008 985 4040 Mount Vernon Dr 1950 Contributor 5011006013	975	4002 Mount Vernon Dr	1950	Non-Contributor	5011006018
978 4011 Mount Vernon Dr 1953 Contributor 5011004005 979 4018 Mount Vernon Dr 1957 Contributor 5011006016 980 4019 Mount Vernon Dr 1955 Contributor 5011004006 981 4025 Mount Vernon Dr 1954 Contributor 5011004007 982 4026 Mount Vernon Dr 1952 Contributor 5011006015 983 4034 Mount Vernon Dr 1951 Contributor 5011006014 984 4035 Mount Vernon Dr 1953 Contributor 5011004008 985 4040 Mount Vernon Dr 1950 Contributor 5011006013	976	4003 Mount Vernon Dr	1955	Contributor	5011004004
979 4018 Mount Vernon Dr 1957 Contributor 5011006016 980 4019 Mount Vernon Dr 1955 Contributor 5011004006 981 4025 Mount Vernon Dr 1954 Contributor 5011004007 982 4026 Mount Vernon Dr 1952 Contributor 5011006015 983 4034 Mount Vernon Dr 1951 Contributor 5011006014 984 4035 Mount Vernon Dr 1953 Contributor 5011004008 985 4040 Mount Vernon Dr 1950 Contributor 5011006013	977	4010 Mount Vernon Dr	1953	Contributor	5011006017
979 4018 Mount Vernon Dr 1957 Contributor 5011006016 980 4019 Mount Vernon Dr 1955 Contributor 5011004006 981 4025 Mount Vernon Dr 1954 Contributor 5011004007 982 4026 Mount Vernon Dr 1952 Contributor 5011006015 983 4034 Mount Vernon Dr 1951 Contributor 5011006014 984 4035 Mount Vernon Dr 1953 Contributor 5011004008 985 4040 Mount Vernon Dr 1950 Contributor 5011006013	978	4011 Mount Vernon Dr	1953	Contributor	5011004005
980 4019 Mount Vernon Dr 1955 Contributor 5011004006 981 4025 Mount Vernon Dr 1954 Contributor 5011004007 982 4026 Mount Vernon Dr 1952 Contributor 5011006015 983 4034 Mount Vernon Dr 1951 Contributor 5011006014 984 4035 Mount Vernon Dr 1953 Contributor 5011004008 985 4040 Mount Vernon Dr 1950 Contributor 5011006013	979	4018 Mount Vernon Dr	1957	Contributor	5011006016
981 4025 Mount Vernon Dr 1954 Contributor 5011004007 982 4026 Mount Vernon Dr 1952 Contributor 5011006015 983 4034 Mount Vernon Dr 1951 Contributor 5011006014 984 4035 Mount Vernon Dr 1953 Contributor 5011004008 985 4040 Mount Vernon Dr 1950 Contributor 5011006013		4019 Mount Vernon Dr	1955	Contributor	5011004006
982 4026 Mount Vernon Dr 1952 Contributor 5011006015 983 4034 Mount Vernon Dr 1951 Contributor 5011006014 984 4035 Mount Vernon Dr 1953 Contributor 5011004008 985 4040 Mount Vernon Dr 1950 Contributor 5011006013		4025 Mount Vernon Dr		Contributor	5011004007
983 4034 Mount Vernon Dr 1951 Contributor 5011006014 984 4035 Mount Vernon Dr 1953 Contributor 5011004008 985 4040 Mount Vernon Dr 1950 Contributor 5011006013		4026 Mount Vernon Dr	1952	Contributor	5011006015
984 4035 Mount Vernon Dr 1953 Contributor 5011004008 985 4040 Mount Vernon Dr 1950 Contributor 5011006013		4034 Mount Vernon Dr	1951	Contributor	5011006014
985 4040 Mount Vernon Dr 1950 Contributor 5011006013					5011004008
					5011006013
986 4043 Mount Vernon Dr 1953 Contributor 5011004009	986	4043 Mount Vernon Dr	1953	Contributor	5011004009

National Register of Historic Places Continuation Sheet

_

987	4046 Mount Vernon Dr	1953	Non-Contributor	5011006012
988	4049 Mount Vernon Dr	1953	Contributor	5011004010
989	4050 Mount Vernon Dr	1953	Contributor	5011007023
990	4105 Mount Vernon Dr	1951	Contributor	5011004011
991	4106 Mount Vernon Dr	1954	Contributor	5011007022
992	4111 Mount Vernon Dr	1953	Contributor	5011004012
993	4116 Mount Vernon Dr	1962	Contributor	5011007021
994	4119 Mount Vernon Dr	1953	Contributor	5011004013
995	4120 Mount Vernon Dr	1953	Contributor	5011007020
996	4127 Mount Vernon Dr	1953	Contributor	5011004014
997	4130 Mount Vernon Dr	1953	Contributor	5011007019
998	4133 Mount Vernon Dr	1952	Contributor	5011004015
999	4138 Mount Vernon Dr	1951	Contributor	5011007018
1000	4144 Mount Vernon Dr	1953	Contributor	5011007017
1001	4152 Mount Vernon Dr	1953	Contributor	5011007016
1002	4155 Mount Vernon Dr	1952	Non-Contributor	5011003012
1003	4160 Mount Vernon Dr	1950	Contributor	5011007015
1004	4163 Mount Vernon Dr	1951	Contributor	5011003013
1005	4166 Mount Vernon Dr	1953	Contributor	5011007014
1006	4173 Mount Vernon Dr	1950	Contributor	5011003014
1007	4174 Mount Vernon Dr	1953	Non-Contributor	5011007013
1008	4180 Mount Vernon Dr	1956	Contributor	5011007012
1009	4181 Mount Vernon Dr	1930s	Contributor	5011003015
1010	4188 Mount Vernon Dr	1965	Contributor	5010009020
1011	4191 Mount Vernon Dr	1958	Contributor	5010008032
1012	4196 Mount Vernon Dr	1957	Contributor	5010009019
1013	4202 Mount Vernon Dr	1957	Contributor	5010009018
1014	4205 Mount Vernon Dr	1956	Contributor	5010008055
1015	4214 Mount Vernon Dr	1964	Contributor	5010009017
1016	4219 Mount Vernon Dr	1956	Contributor	5010008056
1017	4224 Mount Vernon Dr	1959	Contributor	5010009016
1018	4227 Mount Vernon Dr	1959	Contributor	5010008057
1019	4230 Mount Vernon Dr	1962	Non-Contributor	5010009015
1020	4235 Mount Vernon Dr	1968	Contributor	5010008058
1021	4244 Mount Vernon Dr	1957	Contributor	5010009014
1022	4245 Mount Vernon Dr	1957	Contributor	5010008059
1023	4256 Mount Vernon Dr	1957	Contributor	5010009013
1024	4268 Mount Vernon Dr	1958	Contributor	5010009050

National Register of Historic Places Continuation Sheet

View Park Historic District
Name of Property
Los Angeles County, CA
County and State
Name of multiple listing (if applicable)

4005	4271 Mount Vernon Dr	1974	Non-Contributor	5010004012
1025	4280 Mount Vernon Dr			5010004012
1026		1958	Contributor	
1027	4281 Mount Vernon Dr	1962	Contributor	5010004013
1028	4291 Mount Vernon Dr	1959	Non-Contributor	5010004014
1029	4296 Mount Vernon Dr	1968	Contributor	5010009048
1030	4305 Mount Vernon Dr	1957	Contributor	5010004015
1031	4313 Mount Vernon Dr	1957	Contributor	5010004016
1032	4323 Mount Vernon Dr	1961	Contributor	5010004017
1033	4331 Mount Vernon Dr	1957	Contributor	5010004018
1034	4334 Mount Vernon Dr	1957	Contributor	5010013020
1035	4341 Mount Vernon Dr	1957	Non-Contributor	5010004019
1036	4351 Mount Vernon Dr	1964	Contributor	5010004020
1037	4361 Mount Vernon Dr	1962	Contributor	5010004021
1038	4366 Mount Vernon Dr	1960	Contributor	5010015038
1039	4369 Mount Vernon Dr	1960	Contributor	5010004022
1040	4381 Mount Vernon Dr	1959	Contributor	5010004023
1041	4391 Mount Vernon Dr	1959	Contributor	5010004024
1042	4476 Mount Vernon Dr	1962	Contributor	5010002024
1043	4484 Mount Vernon Dr	1974	Non-Contributor	5010002023
1044	4494 Mount Vernon Dr	1964	Non-Contributor	5010002022
1045	4508 Mount Vernon Dr	1964	Contributor	5010002021
1046	4516 Mount Vernon Dr	1959	Contributor	5010002019
1047	4526 Mount Vernon Dr	1956	Contributor	5010002018
1048	4536 Mount Vernon Dr	1956	Contributor	5010002017
1049	4542 Mount Vernon Dr	1958	Contributor	5010002016
1050	4550 Mount Vernon Dr	1956	Contributor	5010002015
1051	4560 Mount Vernon Dr	1955	Non-Contributor	5010002014
1052	4566 Mount Vernon Dr	1959	Contributor	5010002013
1053	4572 Mount Vernon Dr	1953	Contributor	5010002012
1054	4577 Mount Vernon Dr	1955	Contributor	5010003007
1055	4580 Mount Vernon Dr	1952	Contributor	5010002011
1056	4585 Mount Vernon Dr	1953	Non-Contributor	5010003008
1057	4586 Mount Vernon Dr	1953	Contributor	5010002010
1058	4591 Mount Vernon Dr	1953	Contributor	5010003009
1059	4595 Mount Vernon Dr	1956	Contributor	5010003010
1060	4598 Mount Vernon Dr	1952	Contributor	5010002009
1061	3702 Mullen Pl	1935	Contributor	5012011014
1062	3708 Mullen Pl	1937	Contributor	5012011015
1002	1	1007	Continuator	0012011010

National Register of Historic Places Continuation Sheet

View Park Historic District
Name of Property
Los Angeles County, CA
County and State
Name of multiple listing (if applicable)

1063 3714 Mullen PI 1064 3718 Mullen PI 1065 3728 Mullen PI 1066 3736 Mullen PI 1067 3740 Mullen PI 1068 3600 Northland Dr 1069 3614 Northland Dr 1070 3621 Northland Dr 1071 3622 Northland Dr 1072 3630 Northland Dr 1073 3631 Northland Dr 1074 3636 Northland Dr 1075 3639 Northland Dr 1076 3644 Northland Dr 1077 3647 Northland Dr 1078 3653 Northland Dr 1079 3660 Northland Dr 1080 3663 Northland Dr 1081 3668 Northland Dr 1082 3669 Northland Dr 1083 3676 Northland Dr 1084 3677 Northland Dr 1085 3685 Northland Dr 1086 3700 Northland Dr 1088 3711 Northland Dr 1099 3714 Northland Dr 1091 3724 Northland Dr <tr< th=""><th>1050</th><th>Contributor</th><th>E012011016</th></tr<>	1050	Contributor	E012011016
1065 3728 Mullen PI 1066 3736 Mullen PI 1067 3740 Mullen PI 1068 3600 Northland Dr 1069 3614 Northland Dr 1070 3621 Northland Dr 1071 3622 Northland Dr 1072 3630 Northland Dr 1073 3631 Northland Dr 1074 3636 Northland Dr 1075 3639 Northland Dr 1076 3644 Northland Dr 1077 3647 Northland Dr 1078 3653 Northland Dr 1079 3660 Northland Dr 1080 3663 Northland Dr 1081 3668 Northland Dr 1082 3669 Northland Dr 1083 3676 Northland Dr 1084 3677 Northland Dr 1085 3685 Northland Dr 1086 3700 Northland Dr 1088 3711 Northland Dr 1089 3714 Northland Dr 1090 3717 Northland Dr 1093 3730 Northland Dr 1094 3733 Northland Dr	1952	Contributor	5012011016
1066 3736 Mullen PI 1067 3740 Mullen PI 1068 3600 Northland Dr 1069 3614 Northland Dr 1070 3621 Northland Dr 1071 3622 Northland Dr 1072 3630 Northland Dr 1073 3631 Northland Dr 1074 3636 Northland Dr 1075 3639 Northland Dr 1076 3644 Northland Dr 1077 3647 Northland Dr 1078 3653 Northland Dr 1079 3660 Northland Dr 1080 3663 Northland Dr 1081 3668 Northland Dr 1082 3669 Northland Dr 1083 3676 Northland Dr 1084 3677 Northland Dr 1085 3685 Northland Dr 1086 3700 Northland Dr 1088 3711 Northland Dr 1089 3714 Northland Dr 1090 3717 Northland Dr 1091 3724 Northland Dr 1092 3727 Northland Dr 1093 3730 Northland Dr <td>1951</td> <td>Contributor</td> <td>5012011017</td>	1951	Contributor	5012011017
1067 3740 Mullen PI 1068 3600 Northland Dr 1069 3614 Northland Dr 1070 3621 Northland Dr 1071 3622 Northland Dr 1072 3630 Northland Dr 1073 3631 Northland Dr 1074 3636 Northland Dr 1075 3639 Northland Dr 1076 3644 Northland Dr 1079 3660 Northland Dr 1079 3660 Northland Dr 1080 3663 Northland Dr 1081 3668 Northland Dr 1082 3669 Northland Dr 1083 3676 Northland Dr 1084 3677 Northland Dr 1085 3685 Northland Dr 1086 3700 Northland Dr 1088 3711 Northland Dr 1089 3714 Northland Dr 1090 3717 Northland Dr 1091 3724 Northland Dr 1092 3727 Northland Dr 1093 3730 Northland Dr 1096 3740 Northland Dr 1097 3744 Northland Dr <	1955	Contributor	5012011018
1068 3600 Northland Dr 1069 3614 Northland Dr 1070 3621 Northland Dr 1071 3622 Northland Dr 1072 3630 Northland Dr 1073 3631 Northland Dr 1074 3636 Northland Dr 1075 3639 Northland Dr 1076 3644 Northland Dr 1077 3647 Northland Dr 1079 3660 Northland Dr 1080 3663 Northland Dr 1081 3668 Northland Dr 1082 3669 Northland Dr 1083 3676 Northland Dr 1084 3677 Northland Dr 1085 3685 Northland Dr 1086 3700 Northland Dr 1087 3701 Northland Dr 1088 3711 Northland Dr 1090 3717 Northland Dr 1091 3724 Northland Dr 1092 3727 Northland Dr 1093 3730 Northland Dr 1094 3733 Northland Dr 1096 3740 Northland Dr 1097 3744 Northland Dr	1930	Contributor	5012011019
1069 3614 Northland Dr 1070 3621 Northland Dr 1071 3622 Northland Dr 1072 3630 Northland Dr 1073 3631 Northland Dr 1074 3636 Northland Dr 1075 3639 Northland Dr 1076 3644 Northland Dr 1077 3647 Northland Dr 1078 3653 Northland Dr 1079 3660 Northland Dr 1080 3663 Northland Dr 1081 3668 Northland Dr 1082 3669 Northland Dr 1083 3676 Northland Dr 1084 3677 Northland Dr 1085 3685 Northland Dr 1086 3700 Northland Dr 1088 3711 Northland Dr 1089 3714 Northland Dr 1090 3717 Northland Dr 1091 3724 Northland Dr 1092 3727 Northland Dr 1093 3730 Northland Dr 1094 3733 Northland Dr 1096 3740 Northland Dr 1097 3744 Northland Dr	1951	Contributor	5012011020
1070 3621 Northland Dr 1071 3622 Northland Dr 1072 3630 Northland Dr 1073 3631 Northland Dr 1074 3636 Northland Dr 1075 3639 Northland Dr 1076 3644 Northland Dr 1077 3647 Northland Dr 1078 3653 Northland Dr 1079 3660 Northland Dr 1080 3663 Northland Dr 1081 3668 Northland Dr 1082 3669 Northland Dr 1083 3676 Northland Dr 1084 3677 Northland Dr 1085 3685 Northland Dr 1086 3700 Northland Dr 1088 3711 Northland Dr 1089 3714 Northland Dr 1090 3717 Northland Dr 1091 3724 Northland Dr 1092 3727 Northland Dr 1093 3730 Northland Dr 1094 3733 Northland Dr 1096 3740 Northland Dr 1097 3744 Northland Dr 1098 3745 Northland Dr	1940	Contributor	5012004010
1071 3622 Northland Dr 1072 3630 Northland Dr 1073 3631 Northland Dr 1074 3636 Northland Dr 1075 3639 Northland Dr 1076 3644 Northland Dr 1077 3647 Northland Dr 1078 3653 Northland Dr 1079 3660 Northland Dr 1080 3663 Northland Dr 1081 3668 Northland Dr 1082 3669 Northland Dr 1083 3676 Northland Dr 1084 3677 Northland Dr 1085 3685 Northland Dr 1086 3700 Northland Dr 1088 3711 Northland Dr 1089 3714 Northland Dr 1090 3717 Northland Dr 1091 3724 Northland Dr 1093 3730 Northland Dr 1094 3733 Northland Dr 1095 3739 Northland Dr 1096 3740 Northland Dr 1097 3744 Northland Dr 1098 3745 Northland Dr 1098 3745 Northland Dr	1957	Contributor	5012004009
1072 3630 Northland Dr 1073 3631 Northland Dr 1074 3636 Northland Dr 1075 3639 Northland Dr 1076 3644 Northland Dr 1077 3647 Northland Dr 1078 3653 Northland Dr 1079 3660 Northland Dr 1080 3663 Northland Dr 1081 3668 Northland Dr 1082 3669 Northland Dr 1083 3676 Northland Dr 1084 3677 Northland Dr 1085 3685 Northland Dr 1086 3700 Northland Dr 1087 3701 Northland Dr 1088 3711 Northland Dr 1090 3714 Northland Dr 1091 3724 Northland Dr 1092 3727 Northland Dr 1093 3730 Northland Dr 1094 3733 Northland Dr 1095 3740 Northland Dr 1096 3744 Northland Dr 1097 3744 Northland Dr 1098 3745 Northland Dr 1098 3745 Northland Dr	1939	Contributor	5012003013
1073 3631 Northland Dr 1074 3636 Northland Dr 1075 3639 Northland Dr 1076 3644 Northland Dr 1077 3647 Northland Dr 1078 3653 Northland Dr 1079 3660 Northland Dr 1080 3663 Northland Dr 1081 3668 Northland Dr 1082 3669 Northland Dr 1083 3676 Northland Dr 1084 3677 Northland Dr 1085 3685 Northland Dr 1086 3700 Northland Dr 1087 3701 Northland Dr 1088 3711 Northland Dr 1089 3714 Northland Dr 1090 3717 Northland Dr 1091 3724 Northland Dr 1092 3727 Northland Dr 1093 3730 Northland Dr 1094 3733 Northland Dr 1095 3739 Northland Dr 1096 3740 Northland Dr 1097 3744 Northland Dr 1097 3744 Northland Dr	1940	Contributor	5012004008
1074 3636 Northland Dr 1075 3639 Northland Dr 1076 3644 Northland Dr 1077 3647 Northland Dr 1078 3653 Northland Dr 1079 3660 Northland Dr 1080 3663 Northland Dr 1081 3668 Northland Dr 1082 3669 Northland Dr 1083 3676 Northland Dr 1084 3677 Northland Dr 1085 3685 Northland Dr 1086 3700 Northland Dr 1087 3701 Northland Dr 1088 3711 Northland Dr 1090 3714 Northland Dr 1091 3724 Northland Dr 1092 3727 Northland Dr 1093 3730 Northland Dr 1094 3733 Northland Dr 1095 3739 Northland Dr 1096 3740 Northland Dr 1097 3744 Northland Dr 1098 3745 Northland Dr	1979	Non-Contributor	5012004007
1075 3639 Northland Dr 1076 3644 Northland Dr 1077 3647 Northland Dr 1078 3653 Northland Dr 1079 3660 Northland Dr 1080 3663 Northland Dr 1081 3668 Northland Dr 1082 3669 Northland Dr 1083 3676 Northland Dr 1084 3677 Northland Dr 1085 3685 Northland Dr 1086 3700 Northland Dr 1087 3701 Northland Dr 1088 3711 Northland Dr 1089 3714 Northland Dr 1090 3717 Northland Dr 1091 3724 Northland Dr 1092 3727 Northland Dr 1093 3730 Northland Dr 1094 3733 Northland Dr 1095 3739 Northland Dr 1096 3740 Northland Dr 1097 3744 Northland Dr 1097 3744 Northland Dr	1938	Contributor	5012003014
1076 3644 Northland Dr 1077 3647 Northland Dr 1078 3653 Northland Dr 1079 3660 Northland Dr 1080 3663 Northland Dr 1081 3668 Northland Dr 1082 3669 Northland Dr 1083 3676 Northland Dr 1084 3677 Northland Dr 1085 3685 Northland Dr 1086 3700 Northland Dr 1087 3701 Northland Dr 1088 3711 Northland Dr 1090 3714 Northland Dr 1091 3724 Northland Dr 1092 3727 Northland Dr 1093 3730 Northland Dr 1094 3733 Northland Dr 1095 3740 Northland Dr 1097 3744 Northland Dr 1098 3745 Northland Dr 1098 3745 Northland Dr	1939	Contributor	5012004006
1077 3647 Northland Dr 1078 3653 Northland Dr 1079 3660 Northland Dr 1080 3663 Northland Dr 1081 3668 Northland Dr 1082 3669 Northland Dr 1083 3676 Northland Dr 1084 3677 Northland Dr 1085 3685 Northland Dr 1086 3700 Northland Dr 1087 3701 Northland Dr 1088 3711 Northland Dr 1089 3714 Northland Dr 1090 3717 Northland Dr 1091 3724 Northland Dr 1092 3727 Northland Dr 1093 3730 Northland Dr 1094 3733 Northland Dr 1095 3739 Northland Dr 1096 3740 Northland Dr 1097 3744 Northland Dr 1097 3744 Northland Dr	1936	Contributor	5012003015
1078 3653 Northland Dr 1079 3660 Northland Dr 1080 3663 Northland Dr 1081 3668 Northland Dr 1082 3669 Northland Dr 1083 3676 Northland Dr 1084 3677 Northland Dr 1085 3685 Northland Dr 1086 3700 Northland Dr 1087 3701 Northland Dr 1088 3711 Northland Dr 1089 3714 Northland Dr 1090 3717 Northland Dr 1091 3724 Northland Dr 1092 3727 Northland Dr 1093 3730 Northland Dr 1094 3733 Northland Dr 1095 3739 Northland Dr 1096 3740 Northland Dr 1097 3744 Northland Dr 1098 3745 Northland Dr	1941	Contributor	5012004005
1079 3660 Northland Dr 1080 3663 Northland Dr 1081 3668 Northland Dr 1082 3669 Northland Dr 1083 3676 Northland Dr 1084 3677 Northland Dr 1085 3685 Northland Dr 1086 3700 Northland Dr 1087 3701 Northland Dr 1088 3711 Northland Dr 1089 3714 Northland Dr 1090 3717 Northland Dr 1091 3724 Northland Dr 1092 3727 Northland Dr 1093 3730 Northland Dr 1094 3733 Northland Dr 1095 3739 Northland Dr 1096 3740 Northland Dr 1097 3744 Northland Dr 1097 3744 Northland Dr 1098 3745 Northland Dr	1937	Contributor	5012003016
1080 3663 Northland Dr 1081 3668 Northland Dr 1082 3669 Northland Dr 1083 3676 Northland Dr 1084 3677 Northland Dr 1085 3685 Northland Dr 1086 3700 Northland Dr 1087 3701 Northland Dr 1088 3711 Northland Dr 1090 3714 Northland Dr 1091 3724 Northland Dr 1092 3727 Northland Dr 1093 3730 Northland Dr 1094 3733 Northland Dr 1095 3739 Northland Dr 1096 3740 Northland Dr 1098 3745 Northland Dr 1098 3745 Northland Dr	1941	Non-Contributor	5012003017
1081 3668 Northland Dr 1082 3669 Northland Dr 1083 3676 Northland Dr 1084 3677 Northland Dr 1085 3685 Northland Dr 1086 3700 Northland Dr 1087 3701 Northland Dr 1088 3711 Northland Dr 1089 3714 Northland Dr 1090 3717 Northland Dr 1091 3724 Northland Dr 1092 3727 Northland Dr 1093 3730 Northland Dr 1094 3733 Northland Dr 1095 3739 Northland Dr 1096 3740 Northland Dr 1097 3744 Northland Dr 1098 3745 Northland Dr	1959	Contributor	5012004004
1082 3669 Northland Dr 1083 3676 Northland Dr 1084 3677 Northland Dr 1085 3685 Northland Dr 1086 3700 Northland Dr 1087 3701 Northland Dr 1088 3711 Northland Dr 1090 3714 Northland Dr 1091 3724 Northland Dr 1092 3727 Northland Dr 1093 3730 Northland Dr 1094 3733 Northland Dr 1095 3739 Northland Dr 1096 3740 Northland Dr 1098 3745 Northland Dr 1098 3745 Northland Dr	1956	Contributor	5012003018
1083 3676 Northland Dr 1084 3677 Northland Dr 1085 3685 Northland Dr 1086 3700 Northland Dr 1087 3701 Northland Dr 1088 3711 Northland Dr 1089 3714 Northland Dr 1090 3717 Northland Dr 1091 3724 Northland Dr 1092 3727 Northland Dr 1093 3730 Northland Dr 1094 3733 Northland Dr 1095 3739 Northland Dr 1096 3740 Northland Dr 1097 3744 Northland Dr 1098 3745 Northland Dr	1938	Contributor	5012004003
1084 3677 Northland Dr 1085 3685 Northland Dr 1086 3700 Northland Dr 1087 3701 Northland Dr 1088 3711 Northland Dr 1089 3714 Northland Dr 1090 3717 Northland Dr 1091 3724 Northland Dr 1092 3727 Northland Dr 1093 3730 Northland Dr 1094 3733 Northland Dr 1095 3739 Northland Dr 1096 3740 Northland Dr 1098 3745 Northland Dr 1098 3745 Northland Dr	1936	Contributor	5012002003
1085 3685 Northland Dr 1086 3700 Northland Dr 1087 3701 Northland Dr 1088 3711 Northland Dr 1089 3714 Northland Dr 1090 3717 Northland Dr 1091 3724 Northland Dr 1092 3727 Northland Dr 1093 3730 Northland Dr 1094 3733 Northland Dr 1095 3739 Northland Dr 1096 3740 Northland Dr 1097 3744 Northland Dr 1098 3745 Northland Dr	1938	Contributor	5012004002
1086 3700 Northland Dr 1087 3701 Northland Dr 1088 3711 Northland Dr 1089 3714 Northland Dr 1090 3717 Northland Dr 1091 3724 Northland Dr 1092 3727 Northland Dr 1093 3730 Northland Dr 1094 3733 Northland Dr 1095 3739 Northland Dr 1096 3740 Northland Dr 1097 3744 Northland Dr 1098 3745 Northland Dr	1951	Non-Contributor	5012002001
1087 3701 Northland Dr 1088 3711 Northland Dr 1089 3714 Northland Dr 1090 3717 Northland Dr 1091 3724 Northland Dr 1092 3727 Northland Dr 1093 3730 Northland Dr 1094 3733 Northland Dr 1095 3739 Northland Dr 1096 3740 Northland Dr 1097 3744 Northland Dr 1098 3745 Northland Dr	1935	Contributor	5012002002
1088 3711 Northland Dr 1089 3714 Northland Dr 1090 3717 Northland Dr 1091 3724 Northland Dr 1092 3727 Northland Dr 1093 3730 Northland Dr 1094 3733 Northland Dr 1095 3739 Northland Dr 1096 3740 Northland Dr 1097 3744 Northland Dr 1098 3745 Northland Dr	1938	Contributor	5012005001
1089 3714 Northland Dr 1090 3717 Northland Dr 1091 3724 Northland Dr 1092 3727 Northland Dr 1093 3730 Northland Dr 1094 3733 Northland Dr 1095 3739 Northland Dr 1096 3740 Northland Dr 1097 3744 Northland Dr 1098 3745 Northland Dr	1936	Contributor	5012002006
1090 3717 Northland Dr 1091 3724 Northland Dr 1092 3727 Northland Dr 1093 3730 Northland Dr 1094 3733 Northland Dr 1095 3739 Northland Dr 1096 3740 Northland Dr 1097 3744 Northland Dr 1098 3745 Northland Dr	1936	Contributor	5012002007
1090 3717 Northland Dr 1091 3724 Northland Dr 1092 3727 Northland Dr 1093 3730 Northland Dr 1094 3733 Northland Dr 1095 3739 Northland Dr 1096 3740 Northland Dr 1097 3744 Northland Dr 1098 3745 Northland Dr	1938	Contributor	5012005025
1091 3724 Northland Dr 1092 3727 Northland Dr 1093 3730 Northland Dr 1094 3733 Northland Dr 1095 3739 Northland Dr 1096 3740 Northland Dr 1097 3744 Northland Dr 1098 3745 Northland Dr	1937	Contributor	5012002022
1092 3727 Northland Dr 1093 3730 Northland Dr 1094 3733 Northland Dr 1095 3739 Northland Dr 1096 3740 Northland Dr 1097 3744 Northland Dr 1098 3745 Northland Dr	1936	Contributor	5012005026
1093 3730 Northland Dr 1094 3733 Northland Dr 1095 3739 Northland Dr 1096 3740 Northland Dr 1097 3744 Northland Dr 1098 3745 Northland Dr	1942	Contributor	5012002010
1094 3733 Northland Dr 1095 3739 Northland Dr 1096 3740 Northland Dr 1097 3744 Northland Dr 1098 3745 Northland Dr	1936	Non-Contributor	5012005027
1095 3739 Northland Dr 1096 3740 Northland Dr 1097 3744 Northland Dr 1098 3745 Northland Dr	1951	Contributor	5012002011
1096 3740 Northland Dr 1097 3744 Northland Dr 1098 3745 Northland Dr	1940	Contributor	5012002012
1097 3744 Northland Dr 1098 3745 Northland Dr	1937	Contributor	5012005028
1098 3745 Northland Dr	1936	Non-Contributor	5012005029
1000	1949	Contributor	5012002013
	1936	Contributor	5012005030
1100 3751 Northland Dr	1966	Non-Contributor	5012002014

National Register of Historic Places Continuation Sheet

View Park Historic District
Name of Property
Los Angeles County, CA
County and State
Name of multiple listing (if applicable)

1404	3756 Northland Dr	1935	Non-Contributor	5012005031
1101	3759 Northland Dr	1933	Non-Contributor	5012003031
1102				+
1103	3760 Northland Dr	1949	Contributor	5012005032
1104	3765 Northland Dr	1949	Non-Contributor	5012001011
1105	3768 Northland Dr	1954	Contributor	5012005033
1106	3773 Northland Dr	1949	Contributor	5012001012
1107	3774 Northland Dr	1935	Contributor	5012005034
1108	3779 Northland Dr	1941	Contributor	5012001013
1109	3784 Northland Dr	1934	Contributor	5012005035
1110	3785 Northland Dr	1937	Contributor	5012001014
1111	3789 Northland Dr	1958	Contributor	5012001015
1112	3790 Northland Dr	1935	Contributor	5012005015
1113	3795 Northland Dr	1949	Contributor	5012001016
1114	4205 Northridge Dr	1958	Contributor	5010012059
1115	4211 Northridge Dr	1965	Contributor	5010012060
1116	4225 Northridge Dr	1957	Contributor	5010012051
1117	3450 Olympiad Dr	1933	Non-Contributor	5013012018
1118	3454 Olympiad Dr	1930	Contributor	5013012019
1119	3458 Olympiad Dr	1949	Contributor	5013012020
1120	3464 Olympiad Dr	1948	Contributor	5013012021
1121	3468 Olympiad Dr	1948	Contributor	5013012022
1122	3470 Olympiad Dr	1937	Contributor	5013012023
1123	3476 Olympiad Dr	1950	Non-Contributor	5013012024
1124	3477 Olympiad Dr	1941	Contributor	5024005017
1125	3484 Olympiad Dr	1952	Contributor	5013012025
1126	3517 Olympiad Dr	1928	Non-Contributor	5012009010
1127	3521 Olympiad Dr	1935	Contributor	5012009009
1128	3527 Olympiad Dr	1954	Contributor	5012009008
1129	3528 Olympiad Dr	1932	Contributor	5012010001
1130	3535 Olympiad Dr	1928	Contributor	5012009007
1131	3536 Olympiad Dr	1931	Contributor	5012010002
1132	3541 Olympiad Dr	1928	Contributor	5012009006
1133	3546 Olympiad Dr	1934	Contributor	5012010003
1134	3547 Olympiad Dr	1930	Contributor	5012009005
1135	3553 Olympiad Dr	1932	Contributor	5012009004
1136	3554 Olympiad Dr	1936	Contributor	5012010004
1137	3557 Olympiad Dr	1940	Contributor	5012009003
	3560 Olympiad Dr	1990	Non-Contributor	5012010018
1138	5500 Ciyiliplau Di	1990	TNOTE-CONTINUED	3012010010

National Register of Historic Places Continuation Sheet

View Park Historic District
Name of Property
Los Angeles County, CA
County and State
Name of multiple listing (if applicable)

Í	l -	l	l a	I
1139	3563 Olympiad Dr	1951	Contributor	5012009002
1140	3564 Olympiad Dr	1936	Contributor	5012010007
1141	3571 Olympiad Dr	1929	Contributor	5012009001
1142	3600 Olympiad Dr	1928	Contributor	5012011042
1143	3601 Olympiad Dr	1939	Contributor	5012012020
1144	3608 Olympiad Dr	1937	Contributor	5012011002
1145	3609 Olympiad Dr	1932	Contributor	5012012019
1146	3615 Olympiad Dr	1937	Contributor	5012012018
1147	3616 Olympiad Dr	1935	Contributor	5012011003
1148	3621 Olympiad Dr	1929	Contributor	5012012017
1149	3622 Olympiad Dr	1940	Contributor	5012011004
1150	3627 Olympiad Dr	1940	Non-Contributor	5012012016
1151	3628 Olympiad Dr	1950	Non-Contributor	5012011005
1152	3632 Olympiad Dr	1950	Contributor	5012011006
1153	3635 Olympiad Dr	1931	Non-Contributor	5012012015
1154	3638 Olympiad Dr	1939	Contributor	5012011007
1155	3643 Olympiad Dr	1928	Contributor	5012012014
1156	3644 Olympiad Dr	1937	Contributor	5012011008
1157	3648 Olympiad Dr	1947	Contributor	5012011009
1158	3651 Olympiad Dr	1939	Non-Contributor	5012012013
1159	3652 Olympiad Dr	1950	Contributor	5012011010
1160	3658 Olympiad Dr	1929	Contributor	5012011011
1161	3659 Olympiad Dr	1950	Non-Contributor	5012012012
1162	3662 Olympiad Dr	1938	Non-Contributor	5012011012
1163	3667 Olympiad Dr	1949	Contributor	5012012011
1164	3668 Olympiad Dr	1937	Contributor	5012011013
1165	3673 Olympiad Dr	1949	Contributor	5012012010
1166	3681 Olympiad Dr	1949	Non-Contributor	5012012009
1167	3685 Olympiad Dr	1947	Contributor	5012012008
1168	3700 Olympiad Dr	1936	Contributor	5012018011
1169	3711 Olympiad Dr	1928	Contributor	5012017009
1170	3712 Olympiad Dr	1931	Contributor	5012018010
1171	3718 Olympiad Dr	1933	Contributor	5012018009
1172	3719 Olympiad Dr	1932	Contributor	5012017010
1173	3724 Olympiad Dr	1933	Contributor	5012018008
1174	3729 Olympiad Dr	1937	Non-Contributor	5012017011
1175	3730 Olympiad Dr	1935	Non-Contributor	5012018007
1176	3733 Olympiad Dr	1929	Contributor	5012017012

National Register of Historic Places Continuation Sheet

View Park Historic District
Name of Property
Los Angeles County, CA
County and State
Name of multiple listing (if applicable)

ı		1	1	1
1177	3736 Olympiad Dr	1931	Contributor	5012018006
1178	3741 Olympiad Dr	1937	Contributor	5012017013
1179	3742 Olympiad Dr	1933	Non-Contributor	5012018005
1180	3745 Olympiad Dr	1929	Contributor	5012017014
1181	3750 Olympiad Dr	1950	Contributor	5012018004
1182	3753 Olympiad Dr	1966	Contributor	5012017015
1183	3758 Olympiad Dr	1941	Contributor	5012018003
1184	3759 Olympiad Dr	1959	Contributor	5012017016
1185	3764 Olympiad Dr	1929	Non-Contributor	5012018002
1186	3767 Olympiad Dr	1939	Non-Contributor	5012017017
1187	3768 Olympiad Dr	1936	Non-Contributor	5012018001
1188	3775 Olympiad Dr	1931	Contributor	5012017025
1189	3800 Olympiad Dr	1929	Contributor	5012019010
1190	3803 Olympiad Dr	1938	Contributor	5012016017
1191	3809 Olympiad Dr	1937	Contributor	5012016018
1192	3810 Olympiad Dr	1949	Contributor	5012019009
1193	3814 Olympiad Dr	1941	Contributor	5012019008
1194	3815 Olympiad Dr	1948	Contributor	5012016019
1195	3820 Olympiad Dr	1941	Non-Contributor	5012019007
1196	3821 Olympiad Dr	1940	Contributor	5012016020
1197	3826 Olympiad Dr	1941	Contributor	5012019006
1198	3827 Olympiad Dr	1940	Contributor	5012016021
1199	3833 Olympiad Dr	1950	Contributor	5012016022
1200	3836 Olympiad Dr	1929	Contributor	5012019004
1201	3839 Olympiad Dr	1940	Non-Contributor	5012016023
1202	3844 Olympiad Dr	1928	Contributor	5012019003
1203	3845 Olympiad Dr	1940	Contributor	5012016024
1204	3851 Olympiad Dr	1940	Contributor	5012016025
1205	3852 Olympiad Dr	1941	Contributor	5012019002
1206	3857 Olympiad Dr	1940	Contributor	5012016026
1207	3858 Olympiad Dr	1941	Contributor	5012019001
1208	3863 Olympiad Dr	1940	Contributor	5012016027
1209	3869 Olympiad Dr	1940	Non-Contributor	5012016028
1210	3875 Olympiad Dr	1949	Non-Contributor	5012016033
1211	3876 Olympiad Dr	1947	Contributor	5012019028
1212	3882 Olympiad Dr	1939	Contributor	5012019027
1213	3885 Olympiad Dr	1951	Contributor	5012016030
1214	3886 Olympiad Dr	1952	Non-Contributor	5012019026

National Register of Historic Places Continuation Sheet

View Park Historic District
Name of Property
Los Angeles County, CA
County and State
Name of multiple listing (if applicable)

1215	3889 Olympiad Dr	2003	Non-Contributor	5012016001
	3900 Olympiad Dr	1942	Contributor	5011010013
1216				
1217	3910 Olympiad Dr	1938	Contributor	5011010012
1218	3911 Olympiad Dr	1937	Contributor	5011009011
1219	3916 Olympiad Dr	1940	Contributor	5011010011
1220	3917 Olympiad Dr	1941	Contributor	5011009010
1221	3931 Olympiad Dr	1940	Non-Contributor	5011009009
1222	3932 Olympiad Dr	1940	Contributor	5011013010
1223	3939 Olympiad Dr	1938	Contributor	5011009008
1224	3940 Olympiad Dr	1940	Contributor	5011013009
1225	3946 Olympiad Dr	1941	Contributor	5011013008
1226	3952 Olympiad Dr	1947	Contributor	5011013007
1227	3955 Olympiad Dr	1941	Contributor	5011009007
1228	4002 Olympiad Dr	1948	Contributor	5011014017
1229	4003 Olympiad Dr	1941	Contributor	5011009006
1230	4008 Olympiad Dr	1942	Contributor	5011014016
1231	4011 Olympiad Dr	1950	Contributor	5011009005
1232	4014 Olympiad Dr	1940	Contributor	5011014015
1233	4017 Olympiad Dr	1941	Contributor	5011009004
1234	4020 Olympiad Dr	1950	Contributor	5011014014
1235	4025 Olympiad Dr	1939	Contributor	5011009003
1236	4030 Olympiad Dr	1949	Contributor	5011019007
1237	4033 Olympiad Dr	1952	Contributor	5011009002
1238	4040 Olympiad Dr	1949	Contributor	5011019008
1239	4041 Olympiad Dr	1949	Contributor	5011009001
1240	4044 Olympiad Dr	1949	Contributor	5011019012
1241	4049 Olympiad Dr	1951	Contributor	5011008001
1242	4052 Olympiad Dr	1950	Contributor	5011019011
1243	4055 Olympiad Dr	1952	Contributor	5011008002
1244	4058 Olympiad Dr	1954	Contributor	5011019021
1245	4061 Olympiad Dr	1950	Contributor	5011008003
1246	4102 Olympiad Dr	1954	Contributor	5011019020
1247	4107 Olympiad Dr	1952	Contributor	5011008004
1248	4108 Olympiad Dr	1954	Contributor	5011019019
1249	4111 Olympiad Dr	1950	Contributor	5011008005
1250	4117 Olympiad Dr	1949	Contributor	5011008006
1251	4120 Olympiad Dr	1950	Contributor	5011019010
	4125 Olympiad Dr	1950	Contributor	5011008007
1252	7123 Olympiau Di	1900	Continuator	3011000001

National Register of Historic Places Continuation Sheet

View Park Historic District
Name of Property
Los Angeles County, CA
County and State
Name of multiple listing (if applicable)

4050	4130 Olympiad Dr	1950	Contributor	5011019009
1253	4135 Olympiad Dr	1952	Contributor	5011008008
1254	, ,	1952	Contributor	5011021009
1255	4140 Olympiad Dr			
1256	4141 Olympiad Dr	1951	Contributor	5011008009
1257	4145 Olympiad Dr	1952	Contributor	5011008010
1258	4148 Olympiad Dr	1950	Contributor	5011021008
1259	4154 Olympiad Dr	1950	Contributor	5011021007
1260	4155 Olympiad Dr	1952	Contributor	5011008011
1261	4160 Olympiad Dr	1952	Contributor	5011021006
1262	4161 Olympiad Dr	1954	Contributor	5011008012
1263	4204 Olympiad Dr	1960	Contributor	5010012035
1264	4205 Olympiad Dr	1956	Contributor	5010009037
1265	4211 Olympiad Dr	2004	Non-Contributor	5010009038
1266	4214 Olympiad Dr	1958	Contributor	5010012034
1267	4219 Olympiad Dr	1956	Contributor	5010009039
1268	4222 Olympiad Dr	1956	Contributor	5010012033
1269	4229 Olympiad Dr	1958	Contributor	5010009040
1270	4230 Olympiad Dr	1956	Contributor	5010012032
1271	4235 Olympiad Dr	1956	Contributor	5010009041
1272	4238 Olympiad Dr	1957	Contributor	5010012031
1273	4244 Olympiad Dr	1956	Contributor	5010012030
1274	4245 Olympiad Dr	1956	Contributor	5010009042
1275	4252 Olympiad Dr	1956	Contributor	5010012029
1276	4255 Olympiad Dr	1956	Contributor	5010009043
1277	4260 Olympiad Dr	1957	Non-Contributor	5010012028
1278	4263 Olympiad Dr	1956	Contributor	5010009044
1279	4304 Olympiad Dr	1963	Contributor	5010012027
1280	4305 Olympiad Dr	1957	Contributor	5010009045
1281	4310 Olympiad Dr	1957	Contributor	5010012026
1282	4315 Olympiad Dr	1956	Contributor	5010009046
1283	4318 Olympiad Dr	1962	Non-Contributor	5010012025
1284	4323 Olympiad Dr	1958	Contributor	5010009047
1285	4330 Olympiad Dr	1960	Contributor	5010012024
1286	4336 Olympiad Dr	1958	Contributor	5010012023
1287	4804 Orinda Ave	1938	Contributor	5011010010
1288	4814 Orinda Ave	1949	Contributor	5011010009
1289	4817 Orinda Ave	1951	Contributor	5011013011
	4820 Orinda Ave	1948	Contributor	5011010008
1290	TOZO OTITICA AVE	1340	Contributor	3011010000

National Register of Historic Places Continuation Sheet

View Park Historic District
Name of Property
Los Angeles County, CA
County and State
Name of multiple listing (if applicable)

ı		I	l	1 1
1291	4823 Orinda Ave	1941	Contributor	5011013012
1292	4826 Orinda Ave	1938	Contributor	5011010007
1293	4829 Orinda Ave	1946	Contributor	5011013013
1294	4830 Orinda Ave	1938	Contributor	5011010006
1295	4835 Orinda Ave	1948	Contributor	5011013014
1296	4838 Orinda Ave	1940	Contributor	5011010005
1297	4841 Orinda Ave	1940	Non-Contributor	5011013015
1298	4844 Orinda Ave	1939	Contributor	5011010004
1299	4847 Orinda Ave	1948	Non-Contributor	5011013016
1300	4850 Orinda Ave	1940	Contributor	5011010003
1301	4853 Orinda Ave	1950	Contributor	5011012011
1302	4856 Orinda Ave	1948	Contributor	5011010002
1303	4859 Orinda Ave	1942	Contributor	5011012012
1304	4902 Orinda Ave	1949	Contributor	5011010001
1305	4903 Orinda Ave	1950	Contributor	5011012013
1306	4908 Orinda Ave	1948	Contributor	5011011012
1307	4911 Orinda Ave	1948	Contributor	5011012014
1308	4914 Orinda Ave	1940	Non-Contributor	5011011011
1309	4917 Orinda Ave	1948	Contributor	5011012015
1310	4920 Orinda Ave	1950	Contributor	5011011010
1311	4923 Orinda Ave	1948	Non-Contributor	5011012016
1312	4926 Orinda Ave	1949	Contributor	5011011009
1313	4929 Orinda Ave	1941	Non-Contributor	5011012017
1314	4934 Orinda Ave	1948	Contributor	5011011008
1315	4937 Orinda Ave	1941	Contributor	5011012018
1316	4938 Orinda Ave	1949	Contributor	5011011007
1317	4944 Orinda Ave	1950	Contributor	5011011006
1318	4947 Orinda Ave	1950	Contributor	5011012020
1319	4950 Orinda Ave	1940	Contributor	5011011005
1320	4956 Orinda Ave	1940	Non-Contributor	5011011004
1321	4957 Orinda Ave	1950	Contributor	5011012001
1322	4962 Orinda Ave	1952	Contributor	5011011003
1323	4200 Palmero Blvd	1941	Contributor	5024002018
1324	4204 Palmero Blvd	1937	Contributor	5024002019
1325	4205 Palmero Blvd	1935	Contributor	5012003004
1326	4210 Palmero Blvd	1936	Non-Contributor	5024002020
1327	4213 Palmero Blvd	1935	Contributor	5012003005
1328	4214 Palmero Blvd	1938	Non-Contributor	5024002021

National Register of Historic Places Continuation Sheet

View Park Historic District
Name of Property
Los Angeles County, CA
County and State
Name of multiple listing (if applicable)

1329	4216 Palmero Blvd	1937	Contributor	5024002022
	4219 Palmero Blvd	1937	Contributor	5012003008
1330	4220 Palmero Blvd		Contributor	5024002011
1331	4223 Palmero Blvd	1937		
1332		1937	Contributor	5012003009
1333	4224 Palmero Blvd	1937	Contributor	5024002010
1334	4228 Palmero Blvd	1936	Contributor	5024002009
1335	4231 Palmero Blvd	1950	Contributor	5012003010
1336	4234 Palmero Blvd	1937	Contributor	5024002008
1337	4239 Palmero Blvd	1949	Contributor	5012003011
1338	4240 Palmero Blvd	1937	Contributor	5024002007
1339	4246 Palmero Blvd	1936	Contributor	5024002006
1340	4247 Palmero Blvd	1942	Contributor	5012003012
1341	4252 Palmero Blvd	1939	Non-Contributor	5024002005
1342	4261 Palmero Blvd	1936	Contributor	5012004011
1343	4262 Palmero Blvd	1952	Contributor	5024002004
1344	4269 Palmero Blvd	1940	Contributor	5012004012
1345	4272 Palmero Blvd	1929	Contributor	5024002002
1346	4278 Palmero Blvd	1935	Contributor	5024002001
1347	4281 Palmero Blvd	1949	Contributor	5012004013
1348	4302 Palmero Blvd	1937	Non-Contributor	5024001001
1349	4308 Palmero Blvd	1939	Contributor	5024001002
1350	4316 Palmero Blvd	1934	Contributor	5024001003
1351	4317 Palmero Blvd	1932	Contributor	5012006029
1352	4321 Palmero Blvd	1946	Contributor	5012006028
1353	4322 Palmero Blvd	1937	Contributor	5024001004
1354	4325 Palmero Blvd	1929	Contributor	5012006027
1355	4328 Palmero Blvd	1929	Contributor	5024001005
1356	4334 Palmero Blvd	1934	Contributor	5024001006
1357	4338 Palmero Blvd	1939	Contributor	5024001007
1358	4804 Parkglen Ave	1958	Contributor	5010013047
1359	4811 Parkglen Ave	1960	Contributor	5010015039
1360	4816 Parkglen Ave	1958	Contributor	5010013046
1361	4821 Parkglen Ave	1960	Contributor	5010015040
1362	4824 Parkglen Ave	1963	Contributor	5010013045
1363	4827 Parkglen Ave	1959	Contributor	5010015041
1364	4834 Parkglen Ave	1959	Contributor	5010013044
1365	4835 Parkglen Ave	1959	Contributor	5010015042
1366	4840 Parkglen Ave	1962	Contributor	5010013043
1300	10 to t allegion Ave	1002	Continuator	1 30 100 100 40

National Register of Historic Places Continuation Sheet

View Park Historic District
Name of Property
Los Angeles County, CA
County and State
Name of multiple listing (if applicable)

Section number 7 Page 276

İ	1	ı	1	ı
1367	4845 Parkglen Ave	1963	Contributor	5010015043
1368	4850 Parkglen Ave	1959	Contributor	5010013042
1369	4853 Parkglen Ave	1963	Contributor	5010015044
1370	4858 Parkglen Ave	1959	Non-Contributor	5010013041
1371	4859 Parkglen Ave	1966	Contributor	5010015045
1372	4904 Parkglen Ave	1959	Contributor	5010013048
1373	4905 Parkglen Ave	1961	Contributor	5010015046
1374	4910 Parkglen Ave	1960	Non-Contributor	5010013039
1375	4915 Parkglen Ave	1962	Contributor	5010015047
1376	4920 Parkglen Ave	1959	Contributor	5010013038
1377	4925 Parkglen Ave	1961	Contributor	5010015048
1378	4930 Parkglen Ave	1959	Contributor	5010013037
1379	4935 Parkglen Ave	1959	Contributor	5010015049
1380	4938 Parkglen Ave	1959	Contributor	5010013036
1381	4941 Parkglen Ave	1962	Contributor	5010015050
1382	4946 Parkglen Ave	1962	Non-Contributor	5010013035
1383	4949 Parkglen Ave	1964	Contributor	5010015051
1384	4954 Parkglen Ave	1966	Contributor	5010013034
1385	4959 Parkglen Ave	1965	Contributor	5010015052
1386	4407 Presidio Dr	1954	Contributor	5011001022
1387	4415 Presidio Dr	1948	Contributor	5011001010
1388	4416 Presidio Dr	1951	Contributor	5012002020
1389	4424 Presidio Dr	1950	Non-Contributor	5012002019
1390	4425 Presidio Dr	1953	Contributor	5011001009
1391	4430 Presidio Dr	1948	Contributor	5012002018
1392	4433 Presidio Dr	1951	Contributor	5011001008
1393	4438 Presidio Dr	1948	Non-Contributor	5012002017
1394	4441 Presidio Dr	1947	Non-Contributor	5011001007
1395	4448 Presidio Dr	1947	Contributor	5012002016
1396	4449 Presidio Dr	1961	Contributor	5011001006
1397	4502 Presidio Dr	1947	Contributor	5012001010
1398	4503 Presidio Dr	1947	Contributor	5011001005
1399	4510 Presidio Dr	1947	Contributor	5012001009
1400	4518 Presidio Dr	1946	Contributor	5012001008
1401	4519 Presidio Dr	1950	Contributor	5011001004
1402	4525 Presidio Dr	1950	Contributor	5011001003
1403	4526 Presidio Dr	1946	Contributor	5012001007
1404	4534 Presidio Dr	1946	Contributor	5012001006

National Register of Historic Places Continuation Sheet

View Park Historic District
Name of Property
Los Angeles County, CA
County and State
Name of multiple listing (if applicable)

I	L 4500 B B	1 4040	l	=044004000
1405	4539 Presidio Dr	1949	Contributor	5011001002
1406	4544 Presidio Dr	1946	Contributor	5012001005
1407	4545 Presidio Dr	1949	Contributor	5011001001
1408	4600 Presidio Dr	1956	Contributor	5012001004
1409	4609 Presidio Dr	1947	Contributor	5011005011
1410	4617 Presidio Dr	1948	Contributor	5011005010
1411	4626 Presidio Dr	2010s	Non-Contributor	5012001002
1412	4627 Presidio Dr	1948	Contributor	5011005009
1413	4637 Presidio Dr	1948	Contributor	5011005008
1414	4647 Presidio Dr	1947	Contributor	5011005007
1415	4655 Presidio Dr	1955	Contributor	5011004001
1416	4701 Presidio Dr	1952	Contributor	5011006001
1417	4715 Presidio Dr	1956	Contributor	5011009021
1418	4812 Presidio Dr	1939	Contributor	5012019025
1419	4817 Presidio Dr	1938	Non-Contributor	5011010014
1420	4823 Presidio Dr	1941	Contributor	5011010015
1421	4829 Presidio Dr	1941	Non-Contributor	5011010016
1422	4830 Presidio Dr	1948	Contributor	5012020010
1423	4835 Presidio Dr	1949	Contributor	5011010017
1424	4836 Presidio Dr	1949	Contributor	5012020009
1425	4839 Presidio Dr	1948	Contributor	5011010018
1426	4842 Presidio Dr	1939	Contributor	5012020008
1427	4847 Presidio Dr	1950	Contributor	5011010019
1428	4848 Presidio Dr	1941	Contributor	5012020007
1429	4853 Presidio Dr	1949	Contributor	5011010020
1430	4854 Presidio Dr	1941	Contributor	5012020006
1431	4859 Presidio Dr	1941	Contributor	5011010021
1432	4860 Presidio Dr	1941	Contributor	5012020005
1433	4865 Presidio Dr	1941	Contributor	5011010022
1434	4866 Presidio Dr	1940	Contributor	5012020004
1435	4871 Presidio Dr	1952	Contributor	5011010023
1436	4872 Presidio Dr	1940	Non-Contributor	5012020003
1437	4877 Presidio Dr	1941	Non-Contributor	5011011013
1438	4878 Presidio Dr	1939	Contributor	5012020002
1439	4883 Presidio Dr	1941	Contributor	5011011014
1440	4884 Presidio Dr	1950	Contributor	5012020001
1441	4889 Presidio Dr	1941	Contributor	5011011015
1442	4903 Presidio Dr	1942	Non-Contributor	5011011016

National Register of Historic Places Continuation Sheet

View Park Historic District
Name of Property
Los Angeles County, CA
County and State
Name of multiple listing (if applicable)

Section number 7 Page 278

1443	4904 Presidio Dr	1949	Contributor	5012026008
1444	4909 Presidio Dr	1941	Non-Contributor	5011011017
1445	4910 Presidio Dr	1939	Non-Contributor	5012026007
1446	4913 Presidio Dr	1938	Contributor	5011011018
1447	4918 Presidio Dr	1939	Contributor	5012026006
1448	4921 Presidio Dr	1949	Contributor	5011011019
1449	4924 Presidio Dr	1940	Non-Contributor	5012026005
1450	4927 Presidio Dr	1947	Contributor	5011011020
1451	4930 Presidio Dr	1940	Non-Contributor	5012026004
1452	4933 Presidio Dr	1949	Contributor	5011011021
1453	4936 Presidio Dr	1938	Contributor	5012026003
1454	4941 Presidio Dr	1951	Contributor	5011011022
1455	4944 Presidio Dr	1940	Contributor	5012026002
1456	4952 Presidio Dr	1948	Contributor	5012026001
1457	5001 Presidio Dr	1938	Contributor	5011015021
1458	5011 Presidio Dr	1938	Contributor	5011015022
1459	5023 Presidio Dr	1938	Contributor	5011015001
1460	5024 Presidio Dr	1939	Contributor	5012030002
1461	5100 Presidio Dr	1940	Contributor	5012029006
1462	5101 Presidio Dr	1950	Contributor	5011016001
1463	5104 Presidio Dr	1940	Contributor	5012029005
1464	5111 Presidio Dr	1951	Contributor	5011016002
1465	4411 S Mullen Ave	1942	Contributor	5012014006
1466	4417 S Mullen Ave	1941	Contributor	5012014007
1467	4418 S Mullen Ave	1939	Contributor	5012013002
1468	4422 S Mullen Ave	1940	Non-Contributor	5012013003
1469	4425 S Mullen Ave	1940	Contributor	5012014008
1470	4430 S Mullen Ave	1934	Contributor	5012013004
1471	4433 S Mullen Ave	1940	Non-Contributor	5012014009
1472	4436 S Mullen Ave	1949	Contributor	5012013005
1473	4440 S Mullen Ave	1937	Non-Contributor	5012013006
1474	4445 S Mullen Ave	1940	Non-Contributor	5012014010
1475	4501 S Mullen Ave	1928	Contributor	5012017005
1476	4506 S Mullen Ave	1935	Contributor	5012013007
1477	4510 S Mullen Ave	1949	Contributor	5012013008
1478	4511 S Mullen Ave	1938	Contributor	5012017006
1479	4516 S Mullen Ave	1939	Contributor	5012013009
1480	4517 S Mullen Ave	1940	Non-Contributor	5012017007

National Register of Historic Places Continuation Sheet

View Park Historic District
Name of Property
Los Angeles County, CA
County and State
Name of multiple listing (if applicable)

I	4500 0 14 11 4	14054	10	=040040040
1481	4522 S Mullen Ave	1951	Contributor	5012013010
1482	4525 S Mullen Ave	1938	Contributor	5012017008
1483	4528 S Mullen Ave	1939	Contributor	5012012001
1484	4531 S Mullen Ave	1947	Contributor	5012017023
1485	4536 S Mullen Ave	1937	Contributor	5012012045
1486	4541 S Mullen Ave	1937	Contributor	5012017022
1487	4544 S Mullen Ave	1937	Contributor	5012012004
1488	4547 S Mullen Ave	1938	Contributor	5012017021
1489	4550 S Mullen Ave	1952	Contributor	5012012005
1490	4557 S Mullen Ave	1936	Non-Contributor	5012017020
1491	4560 S Mullen Ave	1937	Contributor	5012012006
1492	4563 S Mullen Ave	1937	Contributor	5012017019
1493	4570 S Mullen Ave	1936	Contributor	5012012007
1494	4611 S Mullen Ave	1930	Contributor	5012018012
1495	4616 S Mullen Ave	0	Contributor	5012018900
1496	4617 S Mullen Ave	1932	Contributor	5012018013
1497	4621 S Mullen Ave	1936	Contributor	5012018014
1498	4631 S Mullen Ave	1933	Contributor	5012018015
1499	4702 S Mullen Ave	1948	Contributor	5012023008
1500	4703 S Mullen Ave	1940	Contributor	5012022001
1501	4710 S Mullen Ave	1950	Contributor	5012023007
1502	4711 S Mullen Ave	1934	Contributor	5012022002
1503	4718 S Mullen Ave	1947	Contributor	5012023006
1504	4719 S Mullen Ave	1932	Contributor	5012022003
1505	4724 S Mullen Ave	1947	Contributor	5012023005
1506	4732 S Mullen Ave	1948	Contributor	5012023004
1507	4733 S Mullen Ave	1938	Non-Contributor	5012022005
1508	4736 S Mullen Ave	1948	Contributor	5012023003
1509	4740 S Mullen Ave	1937	Non-Contributor	5012023002
1510	4805 S Mullen Ave	1938	Non-Contributor	5012024018
1511	4812 S Mullen Ave	1931	Contributor	5012023001
1512	4812 S Verdun Ave	1962	Non-Contributor	5010017031
1513	4900 S Verdun Ave	1940	Non-Contributor	5010017030
1514	4906 S Verdun Ave	1965	Contributor	5010017029
1515	4914 S Verdun Ave	1962	Contributor	5010017028
1516	4915 S Verdun Ave	1960	Contributor	5010002043
1517	4922 S Verdun Ave	1959	Contributor	5010017027
1518	4925 S Verdun Ave	1960	Non-Contributor	5010002044

National Register of Historic Places Continuation Sheet

View Park Historic District
Name of Property
Los Angeles County, CA
County and State
Name of multiple listing (if applicable)

1540	4930 S Verdun Ave	1972	Non-Contributor	5010017026
1519				
1520	4935 S Verdun Ave	1963	Contributor	5010002045
1521	4940 S Verdun Ave	1963	Contributor	5010017025
1522	4943 S Verdun Ave	1963	Contributor	5010002046
1523	4946 S Verdun Ave	1962	Contributor	5010017024
1524	4949 S Verdun Ave	1963	Contributor	5010002047
1525	4952 S Verdun Ave	1963	Contributor	5010017023
1526	4961 S Verdun Ave	1971	Contributor	5010002048
1527	4962 S Verdun Ave	1966	Contributor	5010017022
1528	4965 S Verdun Ave	1963	Contributor	5010002049
1529	4968 S Verdun Ave	1971	Non-Contributor	5010017021
1530	4101 S Victoria Ave	1938	Contributor	5024003003
1531	4114 S Victoria Ave	1937	Contributor	5024008013
1532	4117 S Victoria Ave	1949	Contributor	5024003002
1533	4118 S Victoria Ave	1939	Contributor	5024008014
1534	4123 S Victoria Ave	1938	Contributor	5024003001
1535	4124 S Victoria Ave	1940	Contributor	5024008015
1536	4129 S Victoria Ave	1938	Contributor	5024003014
1537	4130 S Victoria Ave	1937	Contributor	5024008016
1538	4135 S Victoria Ave	1936	Non-Contributor	5024003013
1539	4136 S Victoria Ave	1937	Contributor	5024008017
1540	4139 S Victoria Ave	1938	Non-Contributor	5024003012
1541	4142 S Victoria Ave	1938	Contributor	5024008018
1542	4143 S Victoria Ave	1936	Contributor	5024003011
1543	4200 S Victoria Ave	1937	Contributor	5024008019
1544	4201 S Victoria Ave	1937	Contributor	5024003010
1545	4204 S Victoria Ave	1942	Contributor	5024008020
1546	4207 S Victoria Ave	1937	Contributor	5024003009
1547	4208 S Victoria Ave	1942	Contributor	5024008021
1548	4213 S Victoria Ave	1939	Contributor	5024003008
1549	4215 S Victoria Ave	1940	Contributor	5024003007
1550	4216 S Victoria Ave	1937	Contributor	5024007022
1551	4220 S Victoria Ave	1937	Contributor	5024007021
1552	4223 S Victoria Ave	1927	Contributor	5024004001
1553	4224 S Victoria Ave	1937	Contributor	5024007020
1554	4227 S Victoria Ave	1930	Contributor	5024004002
1555	4232 S Victoria Ave	1939	Contributor	5024007019
	4233 S Victoria Ave	1929	Contributor	5024004003

National Register of Historic Places Continuation Sheet

View Park Historic District
Name of Property
Los Angeles County, CA
County and State
Name of multiple listing (if applicable)

	1 4000 0 15 4 5 4	1 4007	l	============
1557	4236 S Victoria Ave	1927	Contributor	5024007018
1558	4237 S Victoria Ave	1927	Contributor	5024004004
1559	4242 S Victoria Ave	1927	Contributor	5024007017
1560	4243 S Victoria Ave	1930	Non-Contributor	5024004005
1561	4246 S Victoria Ave	1927	Non-Contributor	5024007016
1562	4247 S Victoria Ave	1927	Contributor	5024004006
1563	4252 S Victoria Ave	1927	Contributor	5024007015
1564	4253 S Victoria Ave	1927	Contributor	5024004007
1565	4256 S Victoria Ave	1927	Contributor	5024007014
1566	4257 S Victoria Ave	1927	Contributor	5024004008
1567	4262 S Victoria Ave	1927	Non-Contributor	5024007013
1568	4263 S Victoria Ave	1927	Contributor	5024004009
1569	4267 S Victoria Ave	1936	Contributor	5024004010
1570	4268 S Victoria Ave	1939	Contributor	5024007012
1571	4301 S Victoria Ave	1939	Contributor	5024005001
1572	4308 S Victoria Ave	1926	Non-Contributor	5024006025
1573	4309 S Victoria Ave	1927	Non-Contributor	5024005002
1574	4312 S Victoria Ave	1926	Contributor	5024006024
1575	4313 S Victoria Ave	1927	Contributor	5024005003
1576	4318 S Victoria Ave	1926	Non-Contributor	5024006023
1577	4319 S Victoria Ave	1926	Contributor	5024005004
1578	4322 S Victoria Ave	1926	Non-Contributor	5024006022
1579	4323 S Victoria Ave	1926	Contributor	5024005005
1580	4327 S Victoria Ave	1940	Contributor	5024005006
1581	4328 S Victoria Ave	1926	Contributor	5024006021
1582	4332 S Victoria Ave	1926	Non-Contributor	5024006020
1583	4333 S Victoria Ave	1926	Contributor	5024005007
1584	4338 S Victoria Ave	1926	Contributor	5024006019
1585	4339 S Victoria Ave	1926	Contributor	5024005008
1586	4342 S Victoria Ave	1926	Contributor	5024006018
1587	4343 S Victoria Ave	1926	Contributor	5024005009
1588	4348 S Victoria Ave	1926	Non-Contributor	5024006017
1589	4349 S Victoria Ave	1934	Contributor	5024005010
1590	4352 S Victoria Ave	1930s	Contributor	5024006016
1591	4365 S Victoria Ave	1952	Contributor	5024005014
1592	4417 S Victoria Ave	1935	Contributor	5013012017
1593	4424 S Victoria Ave	1930s	Contributor	5013013011
1594	4428 S Victoria Ave	1930s	Contributor	5013013012

National Register of Historic Places Continuation Sheet

View Park Historic District
Name of Property
Los Angeles County, CA
County and State
-
Name of multiple listing (if applicable)

1595	4600 S Victoria Ave	1926	Contributor	5013015016
1596	4603 S Victoria Ave	1939	Contributor	5013014011
1597	4604 S Victoria Ave	1928	Contributor	5013015017
1598	4610 S Victoria Ave	1925	Non-Contributor	5013015018
1599	4614 S Victoria Ave	1926	Contributor	5013015019
1600	4615 S Victoria Ave	1926	Contributor	5013014010
1601	4620 S Victoria Ave	1925	Contributor	5013015021
1602	4621 S Victoria Ave	1939	Contributor	5013014009
1603	4624 S Victoria Ave	1925	Contributor	5013015022
1604	4627 S Victoria Ave	1925	Non-Contributor	5013014008
1605	4630 S Victoria Ave	1925	Contributor	5013015023
1606	4633 S Victoria Ave	1926	Non-Contributor	5013014007
1607	4700 S Victoria Ave	1925	Contributor	5013015024
1608	4701 S Victoria Ave	1925	Contributor	5013014006
1609	4704 S Victoria Ave	1925	Contributor	5013015025
1610	4705 S Victoria Ave	1928	Contributor	5013014005
1611	4710 S Victoria Ave	1925	Contributor	5013015026
1612	4711 S Victoria Ave	1925	Contributor	5013014004
1613	4714 S Victoria Ave	1925	Contributor	5013015027
1614	4715 S Victoria Ave	1925	Non-Contributor	5013014003
1615	4721 S Victoria Ave	1925	Contributor	5013014002
1616	4722 S Victoria Ave	1925	Contributor	5013015028
1617	4725 S Victoria Ave	1925	Contributor	5013014001
1618	4726 S Victoria Ave	1941	Contributor	5013015029
1619	4800 S Victoria Ave	1940	Contributor	5013016001
1620	4804 S Victoria Ave	1941	Contributor	5013016002
1621	4814 S Victoria Ave	1927	Contributor	5013016003
1622	4820 S Victoria Ave	1929	Contributor	5013016004
1623	4826 S Victoria Ave	1925	Contributor	5013016005
1624	4832 S Victoria Ave	1929	Contributor	5013016006
1625	4836 S Victoria Ave	1929	Contributor	5013016007
1626	4842 S Victoria Ave	1925	Contributor	5013016008
1627	4852 S Victoria Ave	1949	Contributor	5013016009
1628	4853 S Victoria Ave	1939	Contributor	5013010005
1629	4900 S Victoria Ave	1937	Contributor	5013017001
1630	4908 S Victoria Ave	1928	Contributor	5013017002
1631	4914 S Victoria Ave	1939	Contributor	5013017003
1632	4920 S Victoria Ave	1929	Contributor	5013017004

National Register of Historic Places Continuation Sheet

View Park Historic District
Name of Property
Los Angeles County, CA
County and State
Name of multiple listing (if applicable)

Section number 7 Page 283

1	5000 0 15 4 5 5 4	1005	0	=040047005
1633	5006 S Victoria Ave	1925	Contributor	5013017005
1634	5012 S Victoria Ave	1927	Contributor	5013017006
1635	5016 S Victoria Ave	1936	Contributor	5013017007
1636	5024 S Victoria Ave	1932	Contributor	5013017008
1637	5030 S Victoria Ave	1930	Contributor	5013017009
1638	5100 S Victoria Ave	1931	Contributor	5013017010
1639	5104 S Victoria Ave	1932	Contributor	5013017011
1640	5108 S Victoria Ave	1927	Non-Contributor	5013017012
1641	4804 Southridge Ave	1959	Contributor	5010015037
1642	4805 Southridge Ave	1960	Contributor	5010016035
1643	4812 Southridge Ave	1959	Contributor	5010015036
1644	4815 Southridge Ave	1959	Contributor	5010016036
1645	4820 Southridge Ave	1961	Contributor	5010015035
1646	4821 Southridge Ave	1959	Contributor	5010016037
1647	4829 Southridge Ave	1960	Contributor	5010016038
1648	4830 Southridge Ave	1959	Contributor	5010015034
1649	4837 Southridge Ave	1964	Non-Contributor	5010016039
1650	4840 Southridge Ave	1959	Contributor	5010015033
1651	4845 Southridge Ave	1960	Non-Contributor	5010016040
1652	4848 Southridge Ave	1959	Contributor	5010015032
1653	4853 Southridge Ave	1962	Contributor	5010016041
1654	4856 Southridge Ave	1959	Contributor	5010015031
1655	4863 Southridge Ave	1965	Contributor	5010016042
1656	4864 Southridge Ave	1959	Contributor	5010015030
1657	4904 Southridge Ave	1958	Contributor	5010015029
1658	4912 Southridge Ave	1959	Contributor	5010015028
1659	4919 Southridge Ave	1965	Contributor	5010016043
1660	4920 Southridge Ave	1962	Non-Contributor	5010015027
1661	4928 Southridge Ave	1959	Contributor	5010015026
1662	4929 Southridge Ave	1963	Contributor	5010016044
1663	4936 Southridge Ave	1959	Contributor	5010015025
1664	4939 Southridge Ave	1960	Non-Contributor	5010016045
1665	4944 Southridge Ave	1978	Non-Contributor	5010015024
1666	4949 Southridge Ave	1959	Contributor	5010016046
1667	4955 Southridge Ave	1963	Contributor	5010016047
1668	4956 Southridge Ave	1985	Non-Contributor	5010015023
1669	3618 Stocker St	1941	Contributor	5024008011
1670	3662 Stocker St	1941	Contributor	5024003004

National Register of Historic Places Continuation Sheet

View Park Historic District
Name of Property
Los Angeles County, CA
County and State
Name of multiple listing (if applicable)

1671	3668 Stocker St	1968	Contributor	5024003005
1672	3736 Stocker St	1962	Contributor	5012003003
	3836 Stocker St	1950	Contributor	5012002021
1673	4515 Valley Ridge Ave	1979	Non-Contributor	5010008073
1674	4525 Valley Ridge Ave	1980	Non-Contributor	5010008073
1675		1982	Non-Contributor	5011002005
1676	4532 Valley Ridge Ave	1985	Non-Contributor	5010008072
1677	4535 Valley Ridge Ave			
1678	4536 Valley Ridge Ave	2001	Non-Contributor	5011002007
1679	4541 Valley Ridge Ave	1976	Non-Contributor	5010008031
1680	4840 Valley Ridge Ave	2005	Non-Contributor	5011021002
1681	4842 Valley Ridge Ave	1954	Contributor	5011021001
1682	4905 Valleydale Ave	1956	Contributor	5010013028
1683	4911 Valleydale Ave	1957	Contributor	5010013029
1684	4921 Valleydale Ave	1960	Contributor	5010013030
1685	4925 Valleydale Ave	1964	Non-Contributor	5010013031
1686	4926 Valleydale Ave	1958	Contributor	5010012053
1687	4930 Valleydale Ave	1957	Contributor	5010012052
1688	4939 Valleydale Ave	1957	Contributor	5010013032
1689	4949 Valleydale Ave	1958	Contributor	5010013033
1690	4814 Vista De Oro Ave	1938	Contributor	5011013006
1691	4815 Vista De Oro Ave	1940	Contributor	5011014018
1692	4820 Vista De Oro Ave	1939	Contributor	5011013005
1693	4821 Vista De Oro Ave	1946	Non-Contributor	5011014019
1694	4826 Vista De Oro Ave	1946	Contributor	5011013004
1695	4827 Vista De Oro Ave	1947	Contributor	5011014020
1696	4832 Vista De Oro Ave	1940	Contributor	5011013003
1697	4833 Vista De Oro Ave	1950	Contributor	5011014021
1698	4838 Vista De Oro Ave	1941	Contributor	5011013002
1699	4839 Vista De Oro Ave	1953	Contributor	5011014022
1700	4844 Vista De Oro Ave	1941	Contributor	5011013001
1701	4847 Vista De Oro Ave	1947	Contributor	5011014023
1702	4850 Vista De Oro Ave	1940	Contributor	5011012010
1703	4851 Vista De Oro Ave	1948	Contributor	5011014024
1704	4856 Vista De Oro Ave	1939	Contributor	5011012009
1705	4857 Vista De Oro Ave	1949	Contributor	5011014025
1706	4863 Vista De Oro Ave	1949	Contributor	5011014026
1707	4864 Vista De Oro Ave	1942	Contributor	5011012008
1708	4869 Vista De Oro Ave	1950	Contributor	5011014027

National Register of Historic Places Continuation Sheet

View Park Historic District
Name of Property
Los Angeles County, CA
County and State
Name of multiple listing (if applicable)

1709	4874 Vista De Oro Ave	1941	Contributor	5011012007
1710	4875 Vista De Oro Ave	1948	Contributor	5011014028
1711	4900 Vista De Oro Ave	1941	Non-Contributor	5011012006
1712	4907 Vista De Oro Ave	1942	Non-Contributor	5011014029
1713	4910 Vista De Oro Ave	1939	Contributor	5011012005
1714	4911 Vista De Oro Ave	1939	Contributor	5011014030
1715	4916 Vista De Oro Ave	1940	Contributor	5011012004
1716	4917 Vista De Oro Ave	1947	Contributor	5011014033
1717	4923 Vista De Oro Ave	1939	Contributor	5011015024
1718	4924 Vista De Oro Ave	1949	Contributor	5011012003
1719	4933 Vista De Oro Ave	1954	Contributor	5011015013
1720	4934 Vista De Oro Ave	1947	Contributor	5011012002
1721	4939 Vista De Oro Ave	1948	Contributor	5011015014
1722	4943 Vista De Oro Ave	1951	Contributor	5011015015
1723	4951 Vista De Oro Ave	1940	Contributor	5011015016
1724	4957 Vista De Oro Ave	1940	Contributor	5011015017
1725	4965 Vista De Oro Ave	1948	Contributor	5011015018
1726	4971 Vista De Oro Ave	1949	Contributor	5011015019
1727	4972 Vista De Oro Ave	1940	Contributor	5011011002
1728	4979 Vista De Oro Ave	1940	Contributor	5011015020
1729	4982 Vista De Oro Ave	1941	Contributor	5011011001
1730	3454 W 48th St	1930	Contributor	5013011024
1731	3464 W 48th St	1925	Contributor	5013011022
1732	3470 W 48th St	1937	Contributor	5013011021
1733	3476 W 48th St	1925	Contributor	5013011020
1734	3500 W 48th St	1934	Contributor	5013011019
1735	3506 W 48th St	1949	Non-Contributor	5013011018
1736	3512 W 48th St	1946	Contributor	5013011017
1737	3518 W 48th St	1947	Contributor	5013011016
1738	3522 W 48th St	1927	Non-Contributor	5013011015
1739	4915 West Blvd	1930	Contributor	5013003031
1740	4916 West Blvd	1932	Contributor	5013004012
1741	4919 West Blvd	1938	Contributor	5013003032
1742	4922 West Blvd	1948	Non-Contributor	5013004011
1743	4925 West Blvd	1937	Contributor	5013003033
1744	4928 West Blvd	1928	Contributor	5013004010
1745	5002 West Blvd	1932	Contributor	5013004009
1746	5005 West Blvd	1925	Contributor	5013003034

National Register of Historic Places Continuation Sheet

View Park Historic District
Name of Property
Los Angeles County, CA
County and State
Name of multiple listing (if applicable)

1		ı	1	
1747	5006 West Blvd	1926	Contributor	5013004008
1748	5011 West Blvd	1928	Contributor	5013003035
1749	5012 West Blvd	1933	Contributor	5013004007
1750	5014 West Blvd	1935	Contributor	5013004006
1751	5015 West Blvd	1926	Contributor	5013003036
1752	5021 West Blvd	1925	Contributor	5013003037
1753	5027 West Blvd	1932	Contributor	5013003038
1754	5105 West Blvd	1927	Contributor	5013003039
1755	5108 West Blvd	1939	Contributor	5013005001
1756	5109 West Blvd	1935	Contributor	5013003040
1757	3452 Westmount Ave	1926	Contributor	5013009026
1758	3456 Westmount Ave	1927	Contributor	5013009025
1759	3459 Westmount Ave	1925	Contributor	5013010006
1760	3464 Westmount Ave	1925	Contributor	5013009024
1761	3465 Westmount Ave	1925	Non-Contributor	5013010007
1762	3471 Westmount Ave	1925	Non-Contributor	5013010008
1763	3472 Westmount Ave	1929	Contributor	5013009023
1764	3476 Westmount Ave	1925	Contributor	5013009022
1765	3477 Westmount Ave	1925	Contributor	5013010009
1766	3479 Westmount Ave	1934	Contributor	5013010010
1767	3482 Westmount Ave	1926	Contributor	5013009021
1768	3500 Westmount Ave	1924	Contributor	5013009020
1769	3503 Westmount Ave	1938	Contributor	5013010011
1770	3506 Westmount Ave	1927	Contributor	5013009019
1771	3507 Westmount Ave	1925	Contributor	5013010012
1772	3511 Westmount Ave	1939	Contributor	5013010013
1773	3512 Westmount Ave	1925	Non-Contributor	5013009018
1774	3518 Westmount Ave	1926	Non-Contributor	5013009017
1775	3519 Westmount Ave	1925	Contributor	5013010014
1776	3524 Westmount Ave	1925	Contributor	5013009016
1777	3525 Westmount Ave	1938	Contributor	5013010015
1778	3530 Westmount Ave	1927	Contributor	5013009015
1779	3531 Westmount Ave	1937	Contributor	5013010016
1780	3538 Westmount Ave	1939	Contributor	5013009014
1781	3542 Westmount Ave	1925	Contributor	5013009013

National Register of Historic Places Continuation Sheet

	VIEW FAIK HISTORIC DISTRICT			
	Name of Property			
Los Angeles County, CA				
	County and State			
	Name of multiple listing (if applicable)			

View Bork Historia District

Section	number	8	Page	1

Narrative Statement of Significance (Continued)

Early History of View Park

For thousands of years prior to colonization, the Gabrielino-Tongva Indians inhabited what is now known as the Baldwin Hills, including the land where View Park would later be developed. In 1781, during the Spanish colonization of the Americas, El Pueblo de Los Angeles was founded approximately ten miles northeast of the Baldwin Hills. In 1843, during the era of Mexican colonization, the land where View Park is now located was granted by the Governor of Alta California, Manuel Micheltorena, to Vicente Sánchez for ranching and the area became known as Rancho La Cienega o Paso de la Tijera.² Elias J. "Lucky" Baldwin then purchased portions of the rancho in 1875 and 1886 and the western portion of the land, which continued to be used for ranching, at this point became known as "Baldwin Hills." In 1909, after Baldwin died, Los Angeles was in the midst of a major growth period, and Baldwin's heirs began to sell portions of the rancho for subdivision, including a large portion (more than 3,000 acres) to the Los Angeles Investment Company in 1912.⁴ At the time, it was reportedly the company's largest purchase, as well as the largest sale in the history of Los Angeles' suburban development.⁵ The Los Angeles Investment Company would subdivide tract after tract within the former rancho, including the View Park tracts, where they would finally break ground in the early 1920s.

Criterion A: Community Planning and Development (Continued)

The Los Angeles Investment Company

The Los Angeles Investment Company started with humble beginnings in 1898 with the collective savings of three musician friends and grew to become one of Los Angeles' largest real estate and land development companies of its time. In the early twentieth century, Los Angeles' leaders embarked on a successful campaign to attract migrants to Southern California with the promise for all of year-round good weather, plentiful jobs, and houses with private yards. The city's population grew from approximately 100,000 in 1900 to over 1.2 million in 1930. As economic growth and housing demand soared, automobile ownership increased, pushing the boundaries of the city to previously undeveloped territories. This phenomenon set a fertile stage for development companies like the Los Angeles Investment Company.

Using a variety of early and innovative land development strategies, the LAIC primarily subdivided and developed single-family residential neighborhoods, often on speculation. Their business model included property development, home building, mortgage financing, and cooperative investing, a

County of Los Angeles Department of Parks and Recreation, Baldwin Hills State Recreation Area General Plan: June 1983 (State of California Department of Parks and Recreation: Sacramento, 1983), 2-3. ² Ibid, 5.

³ Ibid.

⁴ Ibid; "Six Million Dollar Sale Consummated," Los Angeles Times, August 14, 1912.

⁵ "Six Million Dollar Sale Consummated."

⁶ Kim Hernandez, "The 'Bungalow Boom:' The Working-Class Housing Industry and the Development and Promotion of Early Twentieth-Century Los Angeles," Southern California Quarterly, Winter 2010, 354.

U.S. Census of Population, Bureau of the Census, Washington, DC, 1900; U.S. Census of Population, Bureau of the Census, Washington, DC, 1930.

National Register of Historic Places Continuation Sheet

ior	View Park Historic District		
	Name of Property		
	Name of Property Los Angeles County, CA		
aces	County and State		
	Name of multiple listing (if applicable)		

Section number <u>8</u> Page <u>2</u>

unique combination which differentiated the LAIC from its competitors.⁸ Also unique was that investment funds were exclusively used for the company's growth and development, meaning that as the Los Angeles real estate market thrived, the company thrived and its investment clients received dividends.⁹ As the LAIC explained itself in a 1907 brochure:

We have furnished hundreds of homes for people who are in the same fix that you are. This is the way we do it: Save your nickels and dimes, deposit them with our company either as a deposit or to purchase stock. When you have sufficient money invested, together with its earnings to make us secure, we will buy a lot and build a home to suit you, which you can pay for in monthly installments of just what the house will rent for.¹⁰

As the advertisement indicates, at this point in the company's history, the Los Angeles Investment Company specialized in constructing affordable bungalows for modest-income buyers, and, by offering easy, attractive financing terms comparable to rent payments, they turned many small-scale investors into homeowners. With the local economy and real estate market booming, this model was very successful for the LAIC and the company's growth continued. Responding to demand from the growing population of working-class migrants seeking an improved life in Southern California and selling the dream of homes for all, the company was considered to be a fundamental contributor to Los Angeles' local economy, growth and development, and transformation from a tourist destination to a major industrial center during the early 1900s building boom.¹¹

The company's approach to building was equally as innovative as its business model. In order to maximize economy of scale, the Los Angeles Investment Company established a network of subsidiary companies, including a building company to purchase construction supplies in large quantities, a paint company to manufacture its own paint, a lumber company to source and mill wood, a nursery to supply landscaping materials for new tracts, and a financial institution. Additionally, the LAIC designed with inhouse engineering and architectural services, constructed with company carpenters, masons, and plumbers, and sold with in-house marketing and sales teams. This one-stop shop of house building allowed the LAIC to streamline the development process and deliver a lower cost home to buyers. Because of their success, the Los Angeles Investment Company's business model began to be replicated by other companies, influencing the way in which home building occurred on a broader level.

The LAIC is also credited with being an early adopter of planned community development practices for moderate-income buyers. Starting in 1905, in addition to building modest houses, the company landscaped the community, connected residences to public utilities, and imposed building regulations

¹³ "The B.C. Mills Prefabricated System."

_

⁸ Hernandez, "The 'Bungalow Boom," 355-356; Los Angeles Investment Company, *Told by the Camera: The Story of the Los Angeles Investment Company* (Los Angeles: LAIC, 1912).

⁹ Ibid., 356-357.

¹⁰ Los Angeles Investment Company, *Modest Homes for the Largest Co-operative Building Company in America* (Los Angeles: LAIC, 1907), quoted in Hernandez, "The 'Bungalow Boom," 372.

Hernandez, "The 'Bungalow Boom," 351-367.
 "Section Shows Rapid Growth," Los Angeles Times, May 26, 1929; "Attractive One Story Suburban Homes," National Real Estate and Building Journal, August 28, 1922, 23-26.

National Register of Historic Places Continuation Sheet

view Park historic district
Name of Property
Los Angeles County, CA
County and State
Name of multiple listing (if applicable)

Section number <u>8</u> Page <u>3</u>

to maintain a cohesive, planned appearance. Though standard now, these community building practices would not become common in the United States for decades to come. ¹⁴

In 1912, the LAIC made their biggest land purchase yet: \$2,400,000 for 3,600 acres of Elias "Lucky" Baldwin's holdings in the Baldwin Hills, on which they planned to develop 30,000 lots. At the same time, following a national depression in 1913, the local market was beginning to cool, real estate sales were declining, and the company's liquid assets dwindled as shareholders began to default on their stock and home purchases. With the market no longer booming, the company's financial model collapsed and as stock prices plummeted, the Los Angeles Investment Company was on the brink of bankruptcy.¹⁵

With substantial property holdings and a large number of stock holders in relation to the general population, the LAIC was considered to be too big to fail and its potential collapse became a matter of public interest. It would have been, as historian William W. Clary describes, "...the greatest catastrophe in the city's history." A group of prominent civic and business leaders stepped forward to reorganize the company and an entirely new board was elected in 1914. The direction of the LAIC shifted at this point, and the company planned to begin constructing higher-end residences. View Park, which would be the newly reorganized company's first major development, includes the modest residences the company was known for as well as residences for affluent homebuyers. The Los Angeles Investment Company would develop approximately 2,300 parcels in View Park over a period of four decades. Shortly after the neighborhood was complete, the LAIC merged with its own subsidiary, First Colony Life Insurance Company, and became a life insurance company, thus ending the Los Angeles Investment Company's history as a major land developer.

Development of View Park

As part of its development plan for View Park, the Los Angeles Investment Company paved new public roads to provide automobile access to the area and constructed an 18-hole public golf course adjacent to the neighborhood. The LAIC subdivided the area into multiple tracts and, starting in 1924, began developing the lower sections of View Park (south and east of Angeles Vista Blvd) with modest houses on small, rectilinear lots, which suited the flat topography and provided residents with access to nearby streetcar stops. Most residences were designed in either the Spanish Colonial Revival or Tudor Revival styles and though the workmanship and quality of construction were high, they were economical in design, having features common to pattern book houses.

With the rise of the automobile, Los Angeles' hilly regions were ripe for residential development and

¹⁶ Ibid., 385-386.

¹⁴ Hernandez, "The 'Bungalow Boom," 361-362.

¹⁵ Ibid., 383.

¹⁷ William W. Clary, *History of the Law Firm of O'Melveny & Myers*, *1885-1965*, vol. 1 (Los Angeles: O'Melveny & Myers, 1966), 247-249, quoted in Hernandez, "The 'Bungalow Boom," 354.

¹⁸ "Los Angeles Investment Company." Los Angeles Times, July 30, 1915.

¹⁹ "L.A. Investment Turns Insurer by Merging With Its Own Unit," Los Angeles Times, Dec 3, 1971.

²⁰ "Public Golf Links Planned," Los Angeles Times, June 25, 1921.

²¹ During the development of View Park, news articles and advertisements referred to the neighborhood and its tracts using a variety of names, including "Angeles Vista Heights," "Viewpark," (as opposed to "View Park"), "Hilltop," "View Terrace," "Mesa Vista," and "View Heights," among others. By 1927, the area became consistently referred to as "View Park."

National Register of Historic Places Continuation Sheet

VIEW Park Historic District
Name of Property
Los Angeles County, CA
County and State
Name of multiple listing (if applicable)

Section number 8 Page 4

beginning in the 1920s, developers began to use elevation as a status symbol, whereby homes constructed in higher elevations were associated with wealth, privacy, and separation from those below. The Los Angeles Investment Company, then, reserved View Park's hillside tracts for more affluent buyers believing that the sloping land with panoramic views would provide an ideal setting for luxury residences. Early, 1920s residences in the upper section of View Park were typically large in size, custom designed by the LAIC's architecture team, and sited on expansive lots offering spectacular views of the city and mountains. These residences were reached via a hierarchical network of curvilinear boulevards with impressive vistas, including the main thoroughfare of View Park, Angeles Vista Boulevard, which was lined with mature palm trees, and narrower, secondary streets in between. Residences featured the use of fine materials and excellent craftsmanship inside and out, and nearly all were constructed in the fashionable Spanish Colonial Revival style, though there are some Tudor Revival residences Mediterranean Revival, and French Revival residences. Some of the early residences in the hillside tracts of View Park have integral garages for up to four cars, which was highly unusual at the time given the nascency of automobile ownership, serving as an indication of the original owners' wealth.

The Los Angeles Investment Company's development plan involved establishing, as well as maintaining, a cohesive, beautifully planned community. The company designed and built the infrastructure of each tract, which included graded and paved streets, concrete curbs and sidewalks, landscaped parkways separating sidewalks from roadways, street lights, and graded lots. In some parts of the District there are also alleys, and in the higher elevations, public staircases were constructed so that pedestrians might more easily traverse the hills. Further, all utilities were buried so as not to interfere with the views. In order to preserve the setting they had established, the LAIC utilized 50 year deed and building restrictions, which included use, height, outbuilding, and fence restrictions, as well as minimum square footage, setback, sideline, garage, and maintenance requirements.²³

Early in View Park's development, the LAIC set aside a small, triangular plot of land in the center of the development for a community park, named "Monteith Park." Located at the intersection of Olympiad Drive, Mullen Place, and S. Mullen Avenue, the company advertised in 1927 that the park would feature shrubs, trees, lawns, flowers, and walks. ²⁴ A 1937 aerial photo of the area reveals that the park's design included three walkways extending from the corners of the triangular parcel and meeting at the center. Trees and plants were located at the park's corners and center, and open, grassy land filled the remaining space. ²⁵ Today, the park has a grassy lawn, medium sized trees of various species, and a large Moreton Bay Fig tree, which dates to the park's development. The walkways are no longer extant.

From 1923 to 1927 the LAIC provided the architectural plans and construction services for all residences built in View Park. The identities of the staff architects are generally unknown, but

²² Mandel, "Making a 'Black Beverly Hills," 58.

²³ Los Angeles (California) County Recorder, "Deed, 1929," Book 7332; Los Angeles (California) County Recorder, "Deed, 1958," Book M88.

²⁴ "Display Ad 4," Los Angeles Times, November 26, 1927.

²⁵ "Aerial View of Angeles Vista Boulevard in View Park," 1937, "Dick" Whittington Photography Collection, USC Digital Library.

National Register of Historic Places Continuation Sheet

Section number <u>8</u>	Page <u>5</u>
-------------------------	---------------

View Park Historic District
Name of Property
Los Angeles County, CA
County and State
Name of multiple listing (if applicable)

presumably the architectural staff was relatively young and still gaining experience, contributing designs according to the company's specifications. There are no records indicating that the Los Angeles Investment Company employed notable architects. After 1927, the LAIC began to sell View Park parcels to independent builders who would erect residences on speculation or for clients. In order to ensure consistency in design and quality, however, the company maintained an approval process over each new building and builders had to adhere to the aforementioned deed and building restrictions. By 1931, the Los Angeles Investment Company reported that it had discontinued its architectural and building services, and after this point, presumably, all residences were constructed by external entities, with oversight by the LAIC. The services indicating that the Los Angeles Investment Company reported that it had discontinued its architectural and building services, and after this point, presumably, all residences were constructed by external entities, with oversight by the LAIC.

Construction was suspended briefly in the northern tracts of the District prior to and during the 1932 Los Angeles Olympics because a temporary Olympic village was erected in View Park to house male athletes. The site was selected for its proximity to Olympic Park just a few miles to the east, and, due to its topography and location relatively near the Pacific Ocean, View Park has lower temperatures than other locations in Los Angeles. After the games were over, the Olympic buildings were sold and relocated and residential development ensued once again. Though there are no extant resources from the Olympic Village in View Park, some of the street names were renamed by the LAIC as a marketing strategy, including Olympiad Drive and Athenian Way.²⁸ During the Depression and World War II, development continued at a conservative pace in both the lower and upper tracts of View Park, and at this point, building diversified. Single-family residences were constructed for middle- and upper-middleincome buyers, and the number of architectural styles expanded to include Spanish Colonial, Tudor, American Colonial, Dutch Colonial, French, Mediterranean, and Monterey Revival styles, as well as early Ranch style residences. Starting in the mid-1930s, as Period Revival styles began to fall out of favor in Los Angeles and a more simple aesthetic was desired. Minimal Traditional residences became the most prevalent style being constructed in View Park. Also constructed at this time were a small handful of Streamline Moderne residences, as well as an International Style residence by the noted modern architect Raphael Soriano. Beginning in the 1930s, a small number of multi-family residences were also constructed in View Park (including duplexes, triplexes, fourplexes, and small apartment houses), with the majority being concentrated at the District's boundary on S. Victoria Avenue and primarily being designed in Spanish Colonial Revival and Minimal Traditional styles.

By the end of World War II, nearly all the lots in the eastern portion of View Park were developed and so construction of single-family residences expanded to the remaining Los Angeles Investment Company tracts west of Presidio Drive. At this point in View Park's development, the LAIC would open a segment of the tract and sell a small number of parcels, primarily to builders who would typically build on speculation, but also to individuals seeking to erect their own home. Building and sales reportedly occurred quickly and once a segment was complete or nearly complete, the company would offer additional parcels for sale in the next segment of the tract. Development occurred incrementally in this fashion until the neighborhood was fully built in the late 1960s.²⁹

²⁶ "Home Finance Aid," Los Angeles Times, November 11, 1934.

²⁷ "Structural Spurt Seen," Los Angeles Times, November 24, 1935.

²⁸ Ivy Marie Amable. "Citius, Altius, Fortius: Filling a Void in the Identification and Designation of Historic Venues from the 1932 Los Angeles Olympics." (Master's Thesis: University of Southern California, 2013); "End of Olympic Village Near," *Los Angeles Times*, August 14, 1932.

²⁹ Lynn Valentine (co-owner, H.C. Valentine and Son), in discussion with the author, March 2015.

National Register of Historic Places Continuation Sheet

Section	number	8	Page	6	

View Park Historic District
Name of Property
Los Angeles County, CA
County and State
Name of multiple listing (if applicable)

The end of the 1940s was again a transitional period in the development of View Park, with the number of new, Minimal Traditional and Period Revival style houses declining as Southern California buyers began to prefer a more contemporary aesthetic. From 1945 through the end of the View Park's residential construction in the late 1960s, most new buildings were single-family Ranch houses for middle- and upper-middle-income buyers. Most common styles included Contemporary Ranches, Minimal Ranches, Traditional Ranches, and Oriental Ranches, as well as a small number of American Colonial Ranches, Cape Cod Ranches, French Ranches, and Cinderella Ranches. There were additionally a small number of Mid-Century Modern and Hollywood Regency residences. Many of the post-war Ranch houses share similar plans but are treated with different stylistic elements, giving each residence a unique appearance despite consistency in plan.

The Los Angeles Investment Company maintained offices in several locations in and near View Park in order to facilitate development and sales. Extant is a two-story vernacular brick building erected in 1945 at 3450 Mount Vernon Drive. Originally the site of a tract office, the 1945 building was constructed to serve as the company's new main office, replacing the former main office in the Western Pacific Building in downtown Los Angeles, which the LAIC constructed in 1927. The building at 3450 Mount Vernon Drive is prominently sited at View Park's primary entrance and features a triangular shape and rounded façade. Now in use as offices for a community non-profit, it is the only non-residential building in the View Park Historic District.

With home building occurring at a rapid pace in Southern California in the first half of the 20th century, development companies relied on strategic marketing and advertising campaigns. The Los Angeles Investment Company, who maintained control of View Park's marketing and advertising throughout its period of development, used a number of innovative strategies over the years. In addition to design and building services and land improvements, the LAIC marketed a variety of additional services in View Park, including fire department, insurance, and financing services, making purchasing a home with the LAIC more convenient for buyers. Additionally, early advertisements indicate the company would place oil paintings in the yard of each residence under construction so prospective buyers would know how the houses would look when complete.³¹ The LAIC also built a number of model homes which were open to the public. Extant today are: "The Barcelona" at 3879 W. Mount Vernon Avenue (erected in 1928); "Casa de Vista" at 3711 Northland Drive (1936), which is reportedly constructed of steel; "Honeymoon Home" at 4833 Keniston Avenue (1936); "Cozy Glen Cottage" at 4544 Mullen Avenue (1937); and "Home of Charm" at 4826 Victoria Avenue (1927).³² In 1933, after outside builders

³⁰ "Display Ad 3," *Los Angeles Times*, August 14, 1944; "Display Ad 1," *Los Angeles Times*, April 12, 1946; "Historic Resources – Building List," Downtown Los Angeles Neighborhood Council Historic Resources Survey, accessed March 23, 2015, http://dlanc.com/planning/projects/historic-resources-survey/historic-resources-building-list/.

³¹ "Display Ad 106." Los Angeles Times, March 25, 1926.

³² Sources: "Barcelona Home Open for Public," *Los Angeles Times*, August 26, 1928; "Increase in Sales Seen," *Los Angeles Times*, Jan 19, 1936; "First of New Model Dwelling Series Ready," *Los Angeles Times*, Aug 15, 1937; "Display Ad 87," *Los Angeles Times*, Aug 14, 1927; "Viewpark Building Operations Run Ahead of Last Year," *Los Angeles Times*, March 19, 1939. Also built were "The Sevilla" (1930), "The Granada" (1930), and "The Cartago" (1931), however, the locations of these model homes could not be confirmed. Source: "Project Opens Saturday," *Los Angeles Times*, Jan 26, 1930; "Exhibition Home Opened," *Los Angeles Times*, Sept 28, 1930; "Display Ad

Continuation S			Name of multiple listing (if applicable		
Section number	8	Page	7		

View Park Historic District

Los Angeles County, CA

Name of Property

and architects were invited to construct residences in View Park, the Los Angeles Investment Company's new President, R.F. Ingold, announced a cash reward home design contest in order to encourage builders "in maintaining originality, landscaping, and the best construction;" contestants were to be judged on "originality, harmony and practicability." In 1934, the passage of the National Housing Act sparked another advertising campaign and the LAIC began promoting View Park as a Federal Housing Administration (FHA) approved development.³⁴ Around this time, the LAIC also participated in several housing exhibitions at which miniature, model houses, were presented to the public, including the California International Pacific-Exposition in San Diego and an exhibit they hosted on site. 35 Throughout the period of development, advertisements for View Park emphasized the scenic setting, large lots, convenient location, modern amenities, fashionable architecture, and quality construction, as well as the deed and building restrictions which the company claimed would ensure the community's lasting appeal and protect buyers' investments.³⁶

Builders and Architects

Information about the architects (both LAIC and external) who contributed to View Park is limited and residences are, for the most part, unattributed. The Los Angeles Investment Company occasionally included the name of a building's architect in newspaper advertisements, including M.C. Drebbin (building location unknown); Postle & Postle, architects of the steel frame model home, "Casa de Vista" (3711 Northland Drive, constructed in 1936); Vincent Palmer, architect of another reportedly steel frame house (unknown address on Olympiad Drive, constructed in 1937); W. F. Ruck (3785 Northland Drive, constructed in 1937); and Theodore Pletsch (unknown address at Palmero Boulevard and Homeland Drive, constructed in 1939). 37 Building records also identify Paul Haynes and Leopold Fischer as the respective architects of 4530 and 4554 Circle View Boulevard (constructed in 1947 and 1951). These architects, because of the dates of construction, do not appear to have been LAIC staff architects, and additionally, the extent to which they designed further houses in View Park is unknown. None of the aforementioned architects, however, are recognized as having notable careers.

Four known architects of View Park residences are notable: H. Roy Kelley, Raphael Soriano, Charles W. Wong, and Robert L. Earl. The residence at 3750 Northland Drive, constructed in 1937, is the work of H. Roy Kelley (though somewhat altered). Raphael Soriano, an acclaimed modernist, built a residence early in his career in 1941 at 3852 Olympiad Drive. Constructed in the International Style, the house was a stark contradiction to the eclectic style of the residences being constructed in View Park and stands as a representation of the experimental modernism that was beginning to dot the Southern California landscape in the midst of more prevalent, traditional buildings.³⁸ After World War II,

^{76,&}quot; Los Angeles Times, April 12, 1931.

³³ The results of the competition are unknown. "New Ideas for Homes Encouraged," Los Angeles Times, November 26, 1933.

³⁴ Los Angeles Investment Company, *National Housing Act Brochure* (Los Angeles: LAIC, 1934).

^{35 &}quot;'Modeltown' Exhibit Opened," Los Angeles Times, August 29, 1937.

³⁶ For example, "Display Ad 120," Los Angeles Times, January 10, 1926; "Display Ad 59," Los Angeles Times, May 25, 1941; "Display Ad 119," Los Angeles Times, November 22, 1925.

³⁷ "Viewpark Home Completed," Los Angeles Times, October 1, 1933; "Increase in Sales Seen," Los Angeles Times, Jan 19, 1936; "Beautiful Type of New Dwelling," Los Angeles Times, April 18, 1937; "House of Steel to be Constructed," Los Angeles Times, May 2, 1937; "Of Modern Mediterranean Type," Los Angeles Times, June 14, 1937; "Southwest District Forging Ahead," Los Angeles Times, April 30, 1939.

³⁸ Though the residence is frequently attributed as a Soriano new construction, according to one source, Soriano's

National Register of Historic Places Continuation Sheet

Section number	8	Page	8

View Park Historic District
Name of Property
Los Angeles County, CA
County and State
Name of multiple listing (if applicable)

as modernism became more prevalent in Southern California, a number of Mid-Century Modern residences would be constructed in View Park, including a large, post-and-beam residence built in 1962 at 4476 Mount Vernon Drive and attributed to the noted local architect Charles W. Wong.³⁹ A young draftsman, Robert L. Earl, who would go on to have a notable career building estates for the rich and famous, also contributed a number of residences to View Park after World War II. Though the exact properties cannot be attributed, it is estimated that Earl designed over 50 residences in View Park in partnership with the builder Homer C. Valentine. 40 Valentine was one of the builders who contributed to the development of View Park after World War II. He erected a small number of houses in the eastern section of View Park in lots that had not yet been developed, but his work is primarily concentrated in the western tracts the LAIC opened after the war, along Athenian Way and west of Valley Ridge Avenue. Most of his buildings were what he called "farm style" houses, which were onestory residences, with traditional Ranch style elements such as diamond light windows and exposed rafter tails. Many, though not all, of Valentine's houses in View Park were designed by Robert L. Earl, including the View Park residence of the Los Angeles Investment Company President Reuben Ingold (address unknown). The only buildings that can be definitively attributed to Valentine at this time include Valentine's own residence at 4165 Fairway Boulevard, which was not designed by Earl, and a residence at 4827 Parkglen Avenue, which may be an Earl design. 41

Additional builders who worked in View Park include Angelo George, who was a competitor of Valentine's. He reportedly built a number of houses in the District after WWII, though the number and their locations are unknown. Donn McLean and Son, one of the earliest external builders to construct in View Park, erected at least three Spanish Colonial Revival residences in the late 1920s, including 3660 Aureola Boulevard. Additional known builders include Fred D. Thomson, who worked with architect M.C. Drebbin in 1933 on a Spanish Colonial Revival residence at an unknown location; George A. Bissel and L.B. Hamilton who were reportedly active builders in the early 1930s, including building 3649 Fairway Boulevard in 1933 and 3790 Northland Drive in 1935; Walley A. Bailey, R. L. Byrd, and Adolf Slechia who constructed 4546, 4545, and 4554 Circle View Boulevard in 1935, 1949, 1951 (respectively); and Chas T. Pike who built 3826 Olympiad Drive in 1941. None of these builders appear to have had particularly prolific or well-known careers, indicating that much of View Park's construction is the work of a number of small building companies.

Numerous individuals contributed to the design and construction of buildings in View Park, making each residence in the neighborhood unique; however, due to the Los Angeles Investment Company's

archives indicate that it was a two-story addition to an existing residence. "Masters Gallery: Raphael S. Soriano, FAIA (1904-1988)," North Carolina Modernist Houses, accessed March 23, 2015, http://www.trianglemodernisthouses.com/soriano.htm.

³⁹ "Valentine Homes," Ladera Heights News, accessed March 23, 2015,

http://www.laderaheightsnews.com/valentine-homes.html.

⁴⁰ Lynn Valentine (co-owner, H.C. Valentine and Son), in discussion with the author, March 2015.

⁴¹ Ibid; Brad Pye, "We Don't Sell to Negroes!" Los Angeles Sentinel, May 26, 1960.

⁴² Valentine, discussion.

⁴³ "MacLean house on hill at View Park, View Park-Windsor Hills, CA, 1928," "Dick" Whittington Photography Collection, USC Digital Library.

⁴⁴ "View Park Home Completed," Los Angeles Times, October 1, 1933; "View Park to Add New Residences," Los Angeles Times, August 6, 1933; "Sixteen New Dwellings in Structural Program," Los Angeles Times, April 7, 1935; Los Angeles County Building Records.

National Register of Historic Places Continuation Sheet

View Park Historic District
Name of Property
Los Angeles County, CA
County and State
Name of multiple listing (if applicable)

Section	number	8	Page	9	

oversight and community planning, the residences are complementary and consistent in size and scale, and thus the District retains a cohesive appearance.

Criterion A: Black Ethnic Heritage (Continued)

The social history of the View Park Historic District relates to a broader narrative that occurred in communities throughout the United States during the period of significance. Los Angeles, like many cities across the country, utilized zoning and racially restrictive covenants to segregate white and minority populations. ⁴⁵ The covenants, appearing for the first time toward the end of the 19th century but becoming more common in the early 20th century, were a form of a private contract recorded in the deed of the property, where, as a condition of purchasing a home, white buyers agreed they would not later sell or rent to non-whites. 46 The city's zoning practices and these contracts, which were legally enforceable in court, restricted minorities to a few areas of the city, with most living along the Central Avenue corridor, a thriving, multi-ethnic community which became the economic, cultural, religious, and social hub of African American life in Los Angeles.

When development began in View Park, the Los Angeles Investment Company included racial restrictions in the original tract deeds under Clause XVI: Limitation of Ownership. The deeds read:

No persons, except persons of the Caucasian race, shall be allowed to use or occupy said property, or any part thereof, except in the capacity of domestic servants of the occupant thereof.48

In its early years, View Park's homeowners were exclusively white. According to the 1930 census records, there were just two black residents and one Japanese resident in the neighborhood, and all three were servants.49

In addition to race-based deed restrictions commonly utilized by builders and lenders in the housing industry, federal policy was enacted that would promote a system of racism and segregation in the housing market at the national level. In 1934, the Federal Housing Administration (FHA) introduced our current financial mortgaging system and established a set of lending requirements that had to be met in order for an FHA-insured mortgage to be obtained. Among other requirements, mortgages were approved or denied based on the racial composition of the neighborhood where a property was located. Applicants in new, homogenously white neighborhoods were considered to be better credit risks whereas those in black and low income neighborhoods were considered to be the worst. Maps. known as residential security maps, were created by an organization called the Home Owners' Loan Coalition to convey the assumed level of security for mortgage investments in a given community and, based on the FHA's lending requirements, were color-coded to delineate the security risk.

⁴⁶ Michael Jones-Correa, "The Origins and Diffusion of Racial Restrictive Covenants," *Political Science Quarterly* 115 (2000-2001), 544.

⁴⁵ Mandel, "Making a 'Black Beverly Hills," 27.

⁴⁷ Teresa Grimes, *National Register of Historic Places Multiple Property Documentation Form: Historic Resources* Associated with African Americans in Los Angeles (Los Angeles, 2008), 5.

48 Los Angeles (California) County Recorder, "Deed, 1929," Book 7332, p23.

⁴⁹ U.S. Census of Population, Bureau of the Census, Washington, DC, 1930.

N C

ational Lark Gervice	Name of Property
	Los Angeles County, CA
ational Register of Historic Places	County and State
ontinuation Sheet	Name of multiple listing (if applicable)

View Park Historic District

Section number 8 Page 10

Neighborhoods that were considered to be low risk, known as "first grade" communities, were marked on the maps in green, whereas "fourth grade" neighborhoods, in which loans would be limited or denied, were marked in red. As such, this restrictive practice became known as "redlining." 50

Since View Park was a new development with racially restrictive covenants in place, the neighborhood was given a first grade classification by the Home Owners' Loan Coalition, making the area attractive for mortgage lenders and sales easier for the Los Angeles Investment Company. 51 The neighborhood was marketed and sold to white buyers exclusively. Because of racial covenants and redlining, Los Angeles' African American population, meanwhile, was restricted from View Park and neighborhoods like it, and mostly confined to neighborhoods adjacent to the Central Avenue corridor, where quality of life was decreasing. Like Los Angeles' white population, the city's minority population had grown significantly throughout the early 20th century, yet the space in which people of color could live was increasingly restricted, and as a result, the Central Avenue corridor became increasingly crowded and strained.5

After decades of fighting to end housing discrimination, in 1948, the United States Supreme Court finally ruled that restrictive real estate covenants were unconstitutional, opening the door for minorities to migrate to previously restricted neighborhoods.⁵³ In Los Angeles, the African American population began to move west and south, seeking respite from the housing crisis of the Central Avenue corridor.⁵⁴ African Americans with financial means were the first to penetrate previously all-white middle- and upper-class neighborhoods, but as they began to migrate, racial tensions only increased and African Americans continued to struggle to gain access to housing outside of the city's minority neighborhoods. 55 This was in part because the FHA continued to promote "compatibility among neighborhood occupants" and because loopholes existed which enabled neighborhoods to continue to protect their racial homogeneity.⁵⁶ Further, without legal backing from the police and courts, whites began to take matters into their own hands in an effort to maintain racial homogeneity in their communities.⁵⁷ By taking the lead in pursuing homes in previously all-white neighborhoods, these early, upwardly mobile African Americans endured significant intimidation and violence, but in doing so, broke down housing barriers and paved the way for future black residents.⁵⁸ In 1961, there were 60 reported incidents in Los Angeles initiated by whites against African Americans who had moved into white

⁵⁰ James Greer, "The Home Owners' Loan Corporation and the Development of the Residential Security Maps," Journal of Urban History 39 (2012): 275-296; "Historical Shift from Explicit to Implicit Policies Affecting Housing Segregation in Eastern Massachusetts," The Fair Housing Center of Boston, accessed March 23, 2015, http://www.bostonfairhousing.org/timeline/1934-FHA.html.

⁵¹ "Color Codes." T-Races, accessed April 7, 2014, http://salt.unc.edu/T-RACES/colormap.html.

⁵² Mandel, "Making a 'Black Beverly Hills," 93-101.

⁵³ Ibid., 117-125.

⁵⁴ Ibid., 5; "Maps: A Quick Look at the Changing Demographics of L.A., 1940 to the Present," Socal Focus, accessed February 7, 2014, http://www.kcet.org/updaily/socal_focus/places/maps-a-quick-look-at-the-changingdemographics-of-la-1940-to-the-present.html; Paul Robinson, "Race, Space, and the Evolution of Black Los Angeles," in Black Los Angeles: American Dreams and Racial Realities, ed. Darnell Hunt and Ana-Christina Ramon (NYC: New York University Press, 2010), 43.

Mandel, "Making a 'Black Beverly Hills," 5, 129.

⁵⁶ Arthur L. Grey, Jr., "Los Angeles: Urban Prototype," Land Economics, (1959): 237.

⁵⁷ Robinson, "Race, Space, and the Evolution of Black Los Angeles," 41.

⁵⁸ Mandel, "Making a 'Black Beverly Hills," 5-23.

National Register of Historic Places Continuation Sheet

View Park Historic District
Name of Property
Los Angeles County, CA
County and State
Name of multiple listing (if applicable)

Section number 8 Page 11

neighborhoods (though presumably there were many more unreported instances).⁵⁹ This included View Park, whose first black residents experienced racial intimidation.

Though it is unknown who View Park's first African American homeowner was or when they moved in, a number of blacks began purchasing homes in the neighborhood in the 1950s. They were largely professionals and prominent members of Los Angeles' African American community, including business people, doctors, lawyers, athletes, entertainers, and civil rights activists. ⁶⁰ The earliest known instance of racial harassment and violence occurred in 1957, when sisters and school teachers Evangeline Woods Johnson and Ella Redmond purchased a home at 4025 Olympiad Drive and a group of white neighbors repeatedly threatened them, including setting their lawn on fire and burning a cross on their property. ⁶¹ Additional early residents recall instances of hostile neighbors, for sale signs immediately going up next door, and difficulty enrolling their children at the local elementary school. ⁶² In response to the violent incidents at the Johnson-Redmond residence, the Los Angeles NAACP Housing Committee responded by launching an initiative to make it safe for blacks to purchase homes. ⁶³

Unfortunately, however, efforts to prevent African Americans from moving into View Park continued. Though racially restrictive covenants had been declared unconstitutional (and therefore unenforceable) a decade earlier, when the Los Angeles Investment Company recorded the deed for the neighborhood's final tract in 1958, they included the following language restricting occupancy by minorities.

No part or portion of said Tract No. 21687 which is subject to this declaration of restrictions shall ever at any time be used, occupied or lived upon, or permitted to be used, occupied or lived upon by an person not wholly of the Caucasian race; EXCEPTING that persons not of the Caucasian race may be kept thereon strictly in the capacity of a servant or employee or servants or employees, of a Caucasian owner or occupant.⁶⁴

In an addendum to this deed, the LAIC noted that even if certain sections of the overall document were no longer relevant, other sections could still be enforced.⁶⁵ Presumably, the company understood that racial restrictions were no longer legally enforceable, but retained the language to assist with loopholes in preventing sales to minorities.

By the start of the next decade, the Los Angeles Investment Company and View Park's builders were still actively discouraging African Americans from buying homes in the area. A 1960 Los Angeles Sentinel article reported that the LAIC had a clause in its contract which restricted the sale of residences they financed to Caucasians and that when minorities attempted to buy homes in View

-

⁵⁹ Gene Sherman, "L.A. Negroes Only Part of Over-All Minority Problem: Concentration of Race Here is Fifth Largest in United States," *Los Angeles Times*, January 24, 1961.

⁶⁰ Mandel, "Making a 'Black Beverly Hills," 133.

⁶¹ "Snob Neighbors Threaten Sisters: View Park Racists Hurl Death Threat," Los Angeles Sentinel, June 27, 1957.

⁶² Mandel, "Making a 'Black Beverly Hills," 156-157.

⁶³ "Crossburning Triggers Safe Homes Drive," Los Angeles Sentinel, July 25, 1957.

⁶⁴ Los Angeles (California) County Recorder, "Deed, 1958," Book M88, 8

⁶⁵ Ibid., 15.

National Register of Historic Places Continuation Sheet

View Park Historic District
Name of Property
Los Angeles County, CA
County and State
Name of multiple listing (if applicable)

Section number 8 Page 12

Park, they were greeted with unwilling sellers, inflated prices, and a cash only requirement, making it very difficult for minorities to obtain a residence in the neighborhood. 66 Despite these obstacles, by the 1960 census, the proportion of black residents in View Park and adjacent Windsor Hills was 4.2 percent, with the majority living in View Park.⁶⁷

Starting in the early 1960s, with the Civil Rights Movement advancing and attitudes in the U.S. shifting, a greater number of African Americans were able to acquire property in View Park, including celebrities Ike and Tina Turner and Ray Charles, who are credited with enhancing View Park's reputation and appeal to African Americans. 68 Unfortunately, many of the remaining white neighbors continued to be resistant to integration. Their resistance was made worse by real estate agents, who, incentivized by the opportunity for lucrative commissions, propagated the idea that black residents would result in an expansion of the then impoverished South Central corridor and a decrease in property values and the neighborhood's status (a scheme known as "blockbusting," which was practiced by both black and white realtors). ⁶⁹ Anxious about these possibilities, but unable to rely on legal tactics for segregation and with overt racism becoming less socially acceptable, white homeowners resorted to moving out of View Park. 70 As the number of black residents rose, white homeowners increasingly sold until View Park reached what scholars have termed the "tipping point," after which sales accelerated rapidly, with white residents of the neighborhood going so far as to list their homes below value in order to guickly depart the changing neighborhood.71 The tipping point, as studied by sociologists researching post-WWII white flight from America's urban centers, is the point at which the proportion of minorities migrating to a previously all-white neighborhood passes a critical limit after which white residents move out en masse. 72 Scholars have identified the tipping point to be somewhere between 25 and 40 percent. View Park is thought to have reached its tipping point by 1965.⁷³

Middle- and upper-class neighborhoods adjacent to View Park were transitioning in a similar manner and in 1961, a group of multiracial women, who, concerned about the racial conflicts in their communities, organized to discuss the issues they were encountering. The group, called United Neighbors, quickly grew to become a non-profit entity and included both male and female members from View Park as well as adjacent Baldwin Hills Estates, Windsor Hills, and Leimert Park. By partnering with other community groups, their goal was to improve race relations in the area, build a balanced community, and desegregate schools. Importantly, too, they did not want the area to become all black and, thus, segregated again. In 1964, the group organized a separate entity, the Crenshaw Neighbors, Incorporated, which worked to counteract real estate agents' predatory blockbusting tactics and retain integrated neighborhoods.⁷⁴ With other communities across the country experiencing white

⁶⁶ Brad Pye, "We Don't Sell to Negroes!" Los Angeles Sentinel, May 26, 1960.

⁶⁷ Mandel, "Making a 'Black Beverly Hills," 155.

⁶⁸ Ike and Tina Turner lived in an Oriental Ranch at 4263 Olympiad Drive and Ray Charles and his wife and children built a custom, 6,500 square foot residence at 4863 Southridge Avenue. Mandel, "Making a 'Black Beverly Hills." 160.

⁶⁹ Mandel, "Making a 'Black Beverly Hills," 18-23, 155-157, 176-177.

⁷¹ Bob Baker, "View Park: 'White Flight' Yields a Posh Black Community," Los Angeles Times, August 25, 1986.

⁷² The tipping point concept was first coined by Morton Grodzins in "Metropolitan Segregation," *Scientific American* 197 (1957): 33-47.

⁷³ Baker, "View Park."

⁷⁴ Mandel, "Making a 'Black Beverly Hills," 175-207.

National Register of Historic Places Continuation Sheet

Section number _	8	Page	13
------------------	---	------	----

View Park Historic District
Name of Property
Los Angeles County, CA
County and State
Name of multiple listing (if applicable)

flight, neighborhood stabilization groups of this nature had also formed elsewhere, making the Crenshaw Neighbors part of a broader movement in Los Angeles and throughout U.S., and in 1965, the group joined forces with other stabilization groups in the Los Angeles area to form the Council of Integrated Neighborhoods, which provided a greater platform and increased influence. When the Watts Riots occurred later that year, however, white flight accelerated in nearby View Park and adjacent middle- and upper-income neighborhoods. The Crenshaw Neighbors and the Council of Integrated Neighborhoods responded with increased efforts, even contributing to the development of a national organization, National Neighbors, and though many of their efforts had positive, long lasting effects in communities, these groups failed in their quest for neighborhood integration. View Park, as well as adjacent neighborhoods Leimert Park, Baldwin Hills, and Windsor Hills, ultimately became resegregated. To

By 1970, View Park's African American residents outnumbered Caucasians nearly three to one and by 1980, this ratio had increased to nine to one. Though white flight was fueled by the belief that View Park would depreciate in value and lose its prestige, this did not happen. As a nearly all-black community, View Park's median annual family income and median property values remained well above the city average, and the neighborhood retained its status and desirability, eventually earning View Park the nickname, "the black Beverly Hills." Starting in the late 1960s, View Park had the distinction of being one of a small number of communities in the country that was both black and affluent. As neighborhood resident John Gordon stated, "In this community, [my children] can see black doctors, writers, lawyers, artists, craftsmen, law-enforcement officials. They're all within a hundred yards of where we live. View Park, then, was a unique opportunity for professional, black Angelenos to live in the type of idyllic, suburban neighborhood that was long unavailable to them, while still being rooted in black culture.

Criteria Consideration G: Exceptional Significance

The View Park Historic District has exceptional significance in the area of Black Ethnic Heritage. There is extensive scholarship on the role of restrictive housing practices in the shaping of Los Angeles in the first half of the twentieth century (see Section 9, Bibliography), and the direct association of View Park with this context is clear. From the late 1950s to 1970, View Park transformed from an all-white enclave to a community in which the ratio of African American homeownership outnumbered white homeownership three to one. It was during this period that Black homeowners overcame intimidation, physical threats, and exclusionary lending and real estate practices, transforming View Park into one of the most prosperous African American neighborhoods in the country. Although the abolition of restrictive housing practices changed a number of Los Angeles neighborhoods in the postwar era, there are very few others in which this pattern had such a clear and direct impact on the identity of a neighborhood. View Park quickly became a symbol of prosperity and upward mobility for African

⁷⁷ Mandel, "Making a 'Black Beverly Hills," 22-23, 230-231.

⁷⁵ Mandel, "Making a 'Black Beverly Hills," 212-227.

⁷⁶ Baker, "View Park."

⁷⁸ Baker, "View Park."; Robinson, "Race, Space, and the Evolution of Black Los Angeles," 46.

⁷⁹ Karen Grisby Bates, "View Park: A Case Study in Racial Ironies," Los Angeles Times, September 18, 1989.

⁸⁰ U.S. Census Bureau Study (1981), quoted in Bob Baker, "View Park: 'White Flight' Yields a Posh Black Community," *Los Angeles Times*, August 25, 1986; Bates, "View Park."

National Register of Historic Places Continuation Sheet

View Park Historic District
Name of Property
Los Angeles County, CA
County and State
Name of multiple listing (if applicable)

Section number	8	Page	14

American Angelenos, a population that could not purchase a home in approximately 95% of Los Angeles prior to 1948. For these reasons, View Park Historic District demonstrates exceptional significance, and meets the requirements of Criteria Consideration G.

Significance under the historic context of Criterion A, Community Planning and Development, does not need to address the requirements of Criteria Consideration G because the overwhelming majority of contributors to the historic district were constructed more than 50 years ago.

National Register of Historic Places Continuation Sheet

View Park Historic District
Name of Property
Los Angeles County, CA
County and State
Name of multiple listing (if applicable)

Section number 9 Page 1

Bibliography

- Amable, Ivy Marie. "Citius, Altius, Fortius: Filling a Void in the Identification and Designation of Historic Venues from the 1932 Los Angeles Olympics." Master's Thesis, University of Southern California, 2013.
- "Attractive One Story Suburban Homes." *National Real Estate and Building Journal*, August 28, 1922, 23-26.
- Baker, Bob. "View Park: 'White Flight' Yields a Posh Black Community." Los Angeles Times, August 25, 1986.
- "Barcelona Home Open for Public." Los Angeles Times, August 26, 1928.
- Bates, Karen Grisby. "View Park: A Case Study in Racial Ironies." Los Angeles Times, September 18, 1989.
- "Beautiful Type of New Dwelling." Los Angeles Times, April 18, 1937.
- County of Los Angeles Department of Parks and Recreation. *Baldwin Hills State Recreation Area General Plan: June 1983* (State of California Department of Parks and Recreation: Sacramento, 1983).
- "Crossburning Triggers Safe Homes Drive." Los Angeles Sentinel, July 25, 1957.
- "Dick" Whittington Photography Collection. *Aerial View of Angeles Vista Boulevard in View Park* (Los Angeles: USC Digital Library, 1937).
- "Dick" Whittington Photography Collection. *MacLean house on hill at View Park, View Park-Windsor Hills, CA* (Los Angeles: USC Digital Library, 1928).
- "Display Ad 1." Los Angeles Times, April 12, 1946.
- "Display Ad 3." Los Angeles Times, August 14, 1944.
- "Display Ad 4." Los Angeles Times, November 26, 1927.
- "Display Ad 59." Los Angeles Times, May 25, 1941.
- "Display Ad 76." Los Angeles Times, April 12, 1931.
- "Display Ad 87." Los Angeles Times, Aug 14, 1927.
- "Display Ad 106." Los Angeles Times, March 25, 1926.
- "Display Ad 119." Los Angeles Times, November 22, 1925.

National Register of Historic Places Continuation Sheet

View Park Historic District
Name of Property
Los Angeles County, CA
County and State
Name of multiple listing (if applicable)

Section number 9 Page 2

"Display Ad 120." Los Angeles Times, January 10, 1926.

"End of Olympic Village Near." Los Angeles Times, August 14, 1932.

"Exhibition Home Opens." Los Angeles Times, Sept 28, 1930.

"First of New Model Dwelling Series Ready." Los Angeles Times, Aug 15, 1937.

Greer, James. "The Home Owners' Loan Corporation and the Development of the Residential Security Maps," *Journal of Urban History* 39 (2012): 275-296.

Grey, Jr. Arthur L., "Los Angeles: Urban Prototype," Land Economics, (1959): 232-242.

Grimes, Teresa. National Register of Historic Places Multiple Property Documentation Form: Historic Resources Associated with African Americans in Los Angeles (Los Angeles, 2008).

Grodzins, Morton. "Metropolitan Segregation," Scientific American 197 (1957): 33-47.

Hernadez, Kim. "The 'Bungalow Boom: The Working-Class Housing Industry and the Development and Promotion of Early Twentieth-Century Los Angeles." *Southern California Quarterly* Winter (2010): 351-392.

"Historic Resources – Building List." Downtown Los Angeles Neighborhood Council Historic Resources Survey. Accessed March 23, 2015. http://dlanc.com/planning/projects/historic-resources-survey/historic-resources-building-list/.

"Home Finance Aid." Los Angeles Times, November 11, 1934.

"House of Steel to be Constructed." Los Angeles Times, May 2, 1937.

"Increase in Sales Seen." Los Angeles Times, Jan 19, 1936.

Jones-Correa, Michael. "The Origins and Diffusion of Racial Restrictive Covenants," *Political Science Quarterly* 115 (2000-2001), 541-568.

Ladera Heights News. "Valentine Homes." Accessed March 23, 2015. http://www.laderaheightsnews.com/valentine-homes.html.

"L.A. Investment Turns Insurer by Merging With Its Own Unit." Los Angeles Times, Dec 3, 1971.

Los Angeles (California) County Recorder. "Deed, 1929," Book 7332.

Los Angeles (California) County Recorder. "Deed, 1958," Book M88.

Los Angeles (California) County Department of Public Works. Land and Building Records.

National Register of Historic Places Continuation Sheet

View Park Historic District
Name of Property
Los Angeles County, CA
County and State
Name of multiple listing (if applicable)

Section number 9 Page 3

"Los Angeles Investment Company." Los Angeles Times, July 30, 1915.

Los Angeles Investment Company. National Housing Act Brochure (Los Angeles: LAIC, 1934).

Los Angeles Investment Company. *Told by the Camera: The Story of the Los Angeles Investment Company* (Los Angeles: LAIC, 1912).

Mandel, Jennifer. "Making a 'Black Beverly Hills:' The Struggle for Housing Equality in Modern Los Angeles." PhD diss., University of New Hampshire, 2010.

Mills, G.E., and D. W. Holdsworth. *The B.C. Mills Prefabricated System: The Emergence of Ready-made Buildings in Western Canada*. (Parks Canada, Canadian Historic Sites: Occasional Papers in Archaeology and History No. 14, 1975). Accessed March 17, 2015. http://parkscanadahistory.com/series/chs/14/chs14-2a.htm.

"Modeltown' Exhibit Opened." Los Angeles Times, August 29, 1937.

"New Ideas for Homes Encouraged." Los Angeles Times, November 26, 1933.

North Carolina Modernist Houses. "Masters Gallery: Raphael S. Soriano, FAIA (1904-1988)." Accessed March 23, 2015. http://www.trianglemodernisthouses.com/soriano.htm.

"Of Modern Mediterranean Type." Los Angeles Times, June 14, 1937.

"Photo Standalone 1 – No Title." Los Angeles Sentinel, April 17, 1975.

"Project Opens Saturday." Los Angeles Times, Jan 26, 1930.

"Public Golf Links Planned." Los Angeles Times, June 25, 1921.

Pye, Brad. "We Don't Sell to Negroes!" Los Angeles Sentinel, May 26, 1960.

Robinson, Paul. "Race, Space, and the Evolution of Black Los Angeles," in *Black Los Angeles:*American Dreams and Racial Realities. Ed. Darnell Hunt and Ana-Christina Ramon. NYC: New York University Press, 2010.

"Section Shows Rapid Growth." Los Angeles Times, May 26, 1929.

Sherman, Gene. "L.A. Negroes Only Part of Over-All Minority Problem: Concentration of Race Here is Fifth Largest in United States." *Los Angeles Times*, January 24, 1961.

"Six Million Dollar Sale Consummated." Los Angeles Times, August 14, 1912.

"Sixteen New Dwellings in Structural Program." Los Angeles Times, April 7, 1935.

National Register of Historic Places Continuation Sheet

View Park Historic District
Name of Property
Los Angeles County, CA
County and State
Name of multiple listing (if applicable)

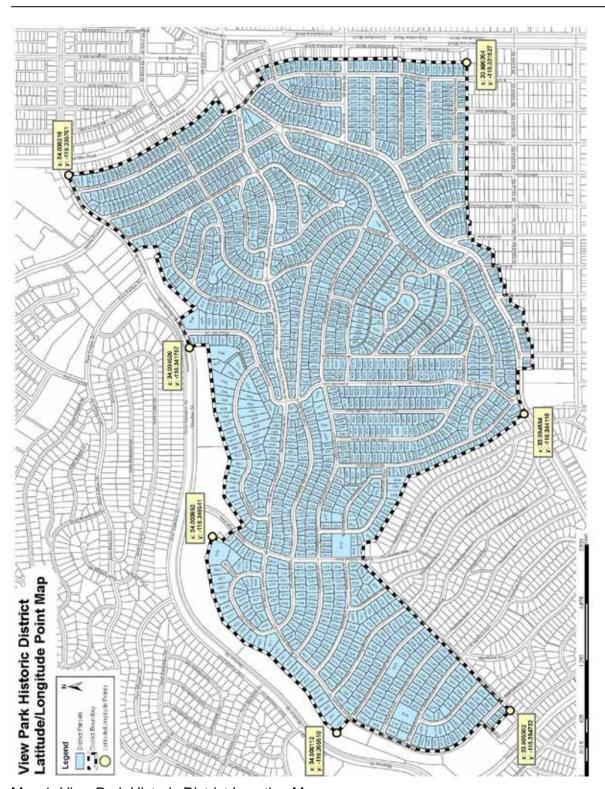
Section number	9	Page	4	

- "Snob Neighbors Threaten Sisters: View Park Racists Hurl Death Threat." Los Angeles Sentinel, June 27, 1957.
- Socal Focus. "Maps: A Quick Look at the Changing Demographics of L.A., 1940 to the Present." Accessed February 7, 2014. http://www.kcet.org/updaily/socal_focus/places/maps-a-quick-look-at-the-changing-demographics-of-la-1940-to-the-present.html.
- "Southwest District Forging Ahead." Los Angeles Times, April 30, 1939.
- "Structural Spurt Seen." Los Angeles Times, November 24, 1935.
- T-Races. "Color Codes." Accessed April 7, 2014. http://salt.unc.edu/T-RACES/colormap.html.
- The Fair Housing Center of Boston. "Historical Shift from Explicit to Implicit Policies Affecting Housing Segregation in Eastern Massachusetts." Accessed March 23, 2015. http://www.bostonfairhousing.org/timeline/1934-FHA.html.
- U.S. Census of Population. Bureau of the Census, Washington, DC, 1900.
- U.S. Census of Population. Bureau of the Census, Washington, DC, 1930.
- "Viewpark Building Operations Run Ahead of Last Year." Los Angeles Times, March 19, 1939.
- "Viewpark Home Completed." Los Angeles Times, October 1, 1933.
- "View Park to Add New Residences." Los Angeles Times, August 6, 1933.

National Register of Historic Places Continuation Sheet

View Park Historic District
Name of Property
Los Angeles County, CA
County and State
Name of multiple listing (if applicable)

Section number <u>Additional Documentation</u> Page <u>1</u>



Map 1. View Park Historic District Location Map

National Register of Historic Places Continuation Sheet

View Park Historic District
Name of Property
Los Angeles County, CA
County and State
Name of multiple listing (if applicable)

Section number <u>Additional Documentation</u> Page <u>2</u>



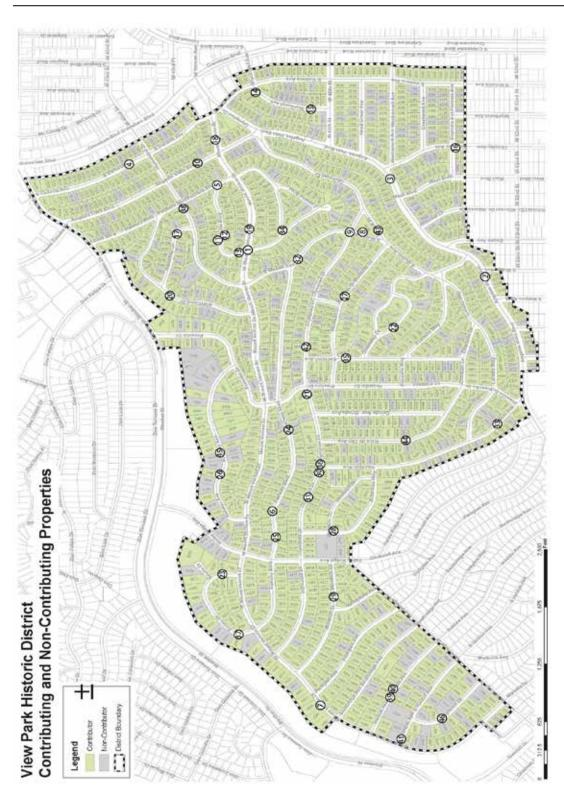
Map 2. View Park Historic District Sketch Map

National Register of Historic Places Continuation Sheet

View Park Historic District
Name of Property
Los Angeles County, CA
County and State

Name of multiple listing (if applicable)

Section number <u>Additional Documentation</u> Page <u>3</u>



Map 3. View Park Historic District Photograph Key

National Register of Historic Places Continuation Sheet

View Park Historic District
Name of Property
Los Angeles County, CA
County and State
Name of multiple listing (if applicable)

Section number <u>Additional Documentation</u> Page <u>4</u>



Figure 1: Display Ad, Los Angeles Times, October 25, 1925.

National Register of Historic Places Continuation Sheet

View Park Historic District
Name of Property
Los Angeles County, CA
County and State
Name of multiple listing (if applicable)

Section number <u>Additional Documentation</u> Page <u>5</u>

VIEW PARK HOME
ANGELES MESA DR. ANGELES MESA L. L. L. L. L. L. L. L. L. L
where your perpetual view can never be
E are completing some wonderfully artistic New Brick and Stucco homes in English and Spanish architecture in VIEW PARK. The others tell us this is the most modern group of homes being built anyplace and selling at the prices and easy terms of \$100.00 or more per month. Think! Nearly 100 homes to view—a 1,000,000.00 dollar show. Homes in all stages of construction. Business men are buying these homes out of their income and using their capital in their business. Seven Homes Sold last week.
We invite you to look at these completed homes today: 3470 Knollcrest Ave. 3477 Westmount Ave. 3477 Knollcrest Ave. 3457 Crestwold Ave. If one of our homes does not meet your requirements we will build one precisely to your order, you pay for it with your rent money.
Los Angeles Investment Co. PRANK P. PLINT First W. H. RARRISON Mr. C. T. HERBERT Sections and Act. Mgr. R. P. INGOLD BRANCH SALES OFFICES Wernon Ave. at Mesa Drive Vermont 2370 48th at Mesa Drive Vermont 2474 48th at Mangeles Vista Blvd. Vermont 6355 3557 Slauson Ave. Vermont 1176 OPEN DAILY Net Assets Over \$10,000,000
Net Assets Over \$10,000,000

Figure 2: Display Ad, Los Angeles Times, November 8, 1925.

National Register of Historic Places Continuation Sheet

View Park Historic District
Name of Property
Los Angeles County, CA
County and State

Name of multiple listing (if applicable)

Section number <u>Additional Documentation</u> Page <u>6</u>



See VIEWPARK Today

A GROUP of over 20 artistic, beautiful homes including those pictured above are now under construction in "VIEWPARK." They overlook the city and mountains like observatories. From 60 to 90 foot frontage knollsites.

Such amazing activity is possible only to a project combining view, accessibility, and highest type improvements with restrictions that insure a permanently superior place to live.

Close to these magnificent homes you now can buy for home or investment, 60 to 90 foot frontage homesites for \$2500, \$3500 up to \$5500 for big corners as low as \$250 cash and \$25 monthly. Motor thru "VIEWPARK" this afternoon.

Located on the knolls just west of Angeles Mesa Drive at West Vernon Avenue
Overlooking the great city of Los Angeles

Los Angeles Investment Co.

OWNERS, DEVELOPERS, BUILDERS

Main Office, 1016 S. Broadway WEstmore 0251 Branch Sales Office on Tract Open Daily and Sunday

Net Assets Over \$11,000,000

Figure 3: Display Ad, Los Angeles Times, June 17, 1928.

National Register of Historic Places Continuation Sheet

View Park Historic District
Name of Property
Los Angeles County, CA
County and State
Name of multiple listing (if applicable)

Section number <u>Additional Documentation</u> Page <u>7</u>

		12 Pina		
Star	t with a V	/iewpa	rk site.	•••
	SELECTION of a lot or esta way to begin your new hon ing for the very best spot fo	ne, particularly if you r your better-than-av	z are search- erage home.	
	It's a rare opportunity tyet in the very heart of the politan area. A complete minutes away, and ribbonyou want to go in a jiffy.	e expanding Los An shopping center is	geles metro- just a few	
	Drive up to this last Viet the exceptional homes that	you will have as nei	ghbors.	
	LOS ANGELES Main Office: 3-150 Information			
	4455 Mount Vernon Dr. AXminster 4-9674		Slauson Ave. ter 2-0556	
		W/ 200, 200		
Mice	ula a to la A	SCENIC, PAR	K-LIKE COMN	VUNITY
Utev	Uhank A Overlooking Creusk		NSHAW BOUL	EVARD

Figure 4: Display Ad, Los Angeles Times, May 15, 1960.

National Register of Historic Places Continuation Sheet

View Park Historic District
Name of Property
Los Angeles County, CA
County and State
Name of multiple listing (if applicable)

Section number <u>Additional Documentation</u> Page <u>8</u>

Crossburning Triggers Safe Homes Drive

The Los Angeles NAACP Housing committee, through its chairman, Spencer Wiley, has announced an intensive drive to make it safe for any American to purchase a home and live in peace regardless of race, creed or national origin. It will also focus attention on current discriminatory practices regarding financing of homes.

The action was sparked by the crossburning at the home of Mrs. Evangeline Woods and Mrs. Eva Woods Redmond at 4025 Olympiad, both public school teach-

Wiley said, "We shall solicit the support of all agencies, labor leaders, the clergy, heads of the Republican and Democratic Parties and other civic bodies to prevail on the District Attorney. the Sheriff's Office, Chief of Police and elected officials to carry out their responsibilities to uphold the law and protect all our citizens in our great city. This means these public officials shall be requested to set up the proper mechanics to prevent such disgraceful and uncivilized conduct that occurred in View Park.

"This is not a problem concerning Negroes alone," Wiley said, "but one of the community as a whole."

Figure 5: "Crossburning Triggers Safe Homes Drive," Los Angeles Sentinel, July 25, 1957.

National Register of Historic Places Continuation Sheet

View Park Historic District
Name of Property
Los Angeles County, CA
County and State
Name of multiple listing (if applicable)

Section number	Photographs	Page	1
----------------	-------------	------	---

Photographs

Submit clear and descriptive photographs. The size of each image must be 1600x1200 pixels (minimum), 3000x2000 preferred, at 300 ppi (pixels per inch) or larger. Key all photographs to the sketch map. Each photograph must be numbered and that number must correspond to the photograph number on the photo log. For simplicity, the name of the photographer, photo date, etc. may be listed once on the photograph log and doesn't need to be labeled on every photograph.

Name of Property: View Park Historic District

City or Vicinity: Unincorporated (View Park / Windsor Hills)

County: Los Angeles

State: CA

Photographer: Sandra Shannon, Roberta O'Donnell and Katie Horak, Architectural Resources

Group

Date Photographed: January and February, 2015

Location of Original Digital Files: Architectural Resources Group, 8 Mills Pl., Suite 300, Pasadena, CA

Description of Photograph(s) and number:

CA_Los Angeles County_View Park Historic District_01.TIF

Mount Vernon Boulevard, streetscape and view of Downtown Los Angeles, facing east

CA_Los Angeles County_View Park Historic District_02.TIF Angeles Vista Boulevard, streetscape, facing southwest

CA_Los Angeles County_View Park Historic District_03.TIF Angeles Vista Boulevard, streetscape, facing west

CA_Los Angeles County_View Park Historic District_04.TIF Victoria Avenue, streetscape, facing southeast

CA_Los Angeles County_View Park Historic District_05.TIF
Aureola Boulevard and Palmero Boulevard, streetscape, facing southeast

CA_Los Angeles County_View Park Historic District_06.TIF Fairway Boulevard, streetscape, facing east

CA_Los Angeles County_View Park Historic District_07.TIF Mount Vernon Boulevard, streetscape, facing northeast

CA_Los Angeles County_View Park Historic District_08.TIF Mullen Avenue, view from Monteith Park, facing west

CA_Los Angeles County_View Park Historic District_09.TIF Mullen Avenue, looking northeast CA_Los Angeles County_View Park Historic District_10.TIF

National Register of Historic Places Continuation Sheet

View Park Historic District
Name of Property
Los Angeles County, CA
County and State
Name of multiple listing (if applicable)

2		Page	ographs	oer	Section numbe
	2	2	Page2	Photographs Page 2	er <u>Photographs</u> Page <u>2</u>

4322 Angeles Vista Boulevard, Tudor Revival residence, facing northeast

CA_Los Angeles County_View Park Historic District_11.TIF 3659 Aureola Boulevard, Spanish Colonial Revival residence, facing north

CA_Los Angeles County_View Park Historic District_12.TIF 3660 Aureola Boulevard, Spanish Colonial Revival residence, facing south

CA_Los Angeles County_View Park Historic District_13.TIF 3696 Aureola Boulevard, American Colonial Revival residence, facing northeast

CA_Los Angeles County_View Park Historic District_14.TIF 4605 Brynhurst Avenue, Spanish Colonial Revival residence, facing northwest

CA_Los Angeles County_View Park Historic District_15.TIF 4721 Brynhurst Avenue, Tudor Revival residence, facing west

CA_Los Angeles County_View Park Historic District_16.TIF 5103 Chesley Avenue, Spanish Colonial Revival residence, facing west

CA_Los Angeles County_View Park Historic District_17.TIF
3614 Homeway Drive, Spanish Colonial Revival residence, facing southwest

CA_Los Angeles County_View Park Historic District_18.TIF 3471 Mount Vernon Drive, Tudor Revival residence, facing north

CA_Los Angeles County_View Park Historic District_19.TIF 3655 Mount Vernon Drive, Storybook residence, camera facing north

CA_Los Angeles County_View Park Historic District_20.TIF 3717 Northland Drive, American Colonial Revival residence, facing northwest

CA_Los Angeles County_View Park Historic District_21.TIF 3911 Olympiad Drive, Monterey Revival residence, facing northwest

CA_Los Angeles County_View Park Historic District_22.TIF 3814 Crestway PI, Cape Cod Ranch residence, facing northeast

CA_Los Angeles County_View Park Historic District_23.TIF 4215 Enoro Drive, Oriental Ranch residence, facing east

CA_Los Angeles County_View Park Historic District_24.TIF 3965 Fairway Boulevard, Traditional Ranch residence, facing north

CA Los Angeles County View Park Historic District 25.TIF

National Register of Historic Places Continuation Sheet

View Park Historic District
Name of Property
Los Angeles County, CA
County and State
Name of multiple listing (if applicable)

ographs Page <u>3</u>

4149 Fairway Boulevard, Contemporary Ranch residence, facing north

CA_Los Angeles County_View Park Historic District_26.TIF 4057 Kenway Avenue, Traditional Ranch residence, facing north

CA_Los Angeles County_View Park Historic District_27.TIF 3766 Monteith Drive, Contemporary Ranch residence, facing southwest

CA_Los Angeles County_View Park Historic District_28.TIF 4130 Monteith Drive, Oriental Ranch residence, facing south

CA_Los Angeles County_View Park Historic District_29.TIF 4235 Monteith Drive, Traditional Ranch residence, facing north

CA_Los Angeles County_View Park Historic District_30.TIF 4033 Olympiad Drive, Minimal Ranch residence, facing north

CA_Los Angeles County_View Park Historic District_31.TIF 4061 Olympiad Drive, Traditional Ranch residence, facing north

CA_Los Angeles County_View Park Historic District_32.TIF 4510 S Mullen Avenue, Contemporary Ranch residence, facing northeast

CA_Los Angeles County_View Park Historic District_33.TIF 5129 Escalon Avenue, Minimal Traditional residence, facing southwest

CA_Los Angeles County_View Park Historic District_34.TIF 3695 Fairway Boulevard, Minimal Traditional residence, facing north

CA_Los Angeles County_View Park Historic District_35.TIF 4707 Keniston Avenue, Minimal Traditional residence, facing west

CA_Los Angeles County_View Park Historic District_36.TIF 4025 Olympiad Drive, residence of Evangeline and Elly Woods, facing north

CA_Los Angeles County_View Park Historic District_37.TIF 4353 Enoro Drive, Mid-Century Modern residence, facing west

CA_Los Angeles County_View Park Historic District_38.TIF 3602 Homeland Drive, Streamline Moderne residence, facing southeast

CA_Los Angeles County_View Park Historic District_39.TIF 4843 Inadale Avenue, Mid-Century Modern residence, facing southwest

CA Los Angeles County View Park Historic District 40.TIF

National Register of Historic Places Continuation Sheet

View Park Historic District
Name of Property
Los Angeles County, CA
County and State
Name of multiple listing (if applicable)

on number <u>Photographs</u> Page <u>4</u>
--

4848 Inadale Avenue, Mid-Century Modern residence, facing northeast

CA_Los Angeles County_View Park Historic District_41.TIF 4476 Mount Vernon Drive, Mid-Century Modern residence by architect Charles W. Wong, facing east

CA_Los Angeles County_View Park Historic District_42.TIF 3852 Olympiad Drive, Driveury House, International Style residence by architect Raphael Soriano, facing south

CA_Los Angeles County_View Park Historic District_43.TIF Monteith Park, facing north

CA_Los Angeles County_View Park Historic District_44.TIF 4900 Vista de Oro Avenue, Non-Contributing residence, facing east

CA_Los Angeles County_View Park Historic District_45.TIF 4029 Kenway Avenue, Non-Contributing residence, facing north

CA_Los Angeles County_View Park Historic District_46.TIF 4931 Maymount Drive, Non-Contributing residence, facing southwest

National Register of Historic Places Continuation Sheet

Name of Property
Los Angeles County, CA
County and State
Name of multiple listing (if applicable)



CA_Los Angeles County_View Park Historic District_01.TIF
Mount Vernon Boulevard, streetscape and view of Downtown Los Angeles, facing east

S	Section number	<u>Photographs</u>	Page	6
S	Section number	Photographs	Page	6



CA_Los Angeles County_View Park Historic District_02.TIF Angeles Vista Boulevard, streetscape, facing southwest

National Register of Historic Places Continuation Sheet

es	Name of Property Los Angeles County, CA County and State	
	Name of multiple listing (if applicable)	

Section number	Photographs	Page	7



CA_Los Angeles County_View Park Historic District_03.TIF Angeles Vista Boulevard, streetscape, facing west

National Register of Historic Places Continuation Sheet

Name of Property
Los Angeles County, CA
County and State
Name of multiple listing (if applicable)

Section number	Photographs	Page	8



CA_Los Angeles County_View Park Historic District_04.TIF Victoria Avenue, streetscape, facing southeast

National Register of Historic Places Continuation Sheet

	Los Angeles County, CA	
of Historic Places	County and State	
et	Name of multiple listing (if applicable)	

View Park Historic District

Name of Property

Section number	Photographs	Page	9



CA_Los Angeles County_View Park Historic District_05.TIF
Aureola Boulevard and Palmero Boulevard, streetscape, facing southeast

VIEW Park Historic District
Name of Property
Los Angeles County, CA
County and State
Name of multiple listing (if applicable)

Section number	Photographs	Page	10



CA_Los Angeles County_View Park Historic District_06.TIF Fairway Boulevard, streetscape, facing east

National Register of Historic Places Continuation Sheet

Name of Property Los Angeles County, CA County and State
Name of multiple listing (if applicable)

Section number	Photographs	Page	11



CA_Los Angeles County_View Park Historic District_07.TIF Mount Vernon Boulevard, streetscape, facing northeast

National Register of Historic Places Continuation Sheet

Name of Property Los Angeles County, CA County and State
Name of multiple listing (if applicable)

Section number	Photographs	Page	12



CA_Los Angeles County_View Park Historic District_08.TIF Mullen Avenue, view from Monteith Park, facing west

National Register of Historic Places Continuation Sheet

Name of Property
Los Angeles County, CA
County and State
Name of multiple listing (if applicable)

S	Section number	Photographs	Page	13



CA_Los Angeles County_View Park Historic District_09.TIF Mullen Avenue, looking northeast

View Park Historic District
Name of Property
Los Angeles County, CA
County and State
Name of multiple listing (if applicable)

Section number	Photographs	Page	14



CA_Los Angeles County_View Park Historic District_10.TIF 4322 Angeles Vista Boulevard, Tudor Revival residence, facing northeast

View Park Historic District
Name of Property
Los Angeles County, CA
County and State
Name of multiple listing (if applicable)

Section number <u>Ph</u>	otographs Page	15
--------------------------	----------------	----



CA_Los Angeles County_View Park Historic District_11.TIF 3659 Aureola Boulevard, Spanish Colonial Revival residence, facing north

View Park Historic District
Name of Property
Los Angeles County, CA
County and State
Name of multiple listing (if applicable)

Section number	Photographs	Page	<u> </u>
----------------	-------------	------	----------



CA_Los Angeles County_View Park Historic District_12.TIF 3660 Aureola Boulevard, Spanish Colonial Revival residence, facing south

Section number	Photographs	Page	17

View Park Historic District
Name of Property
Los Angeles County, CA
County and State
Name of multiple listing (if applicable)



CA_Los Angeles County_View Park Historic District_13.TIF
3696 Aureola Boulevard, American Colonial Revival residence, facing northeast

National Register of Historic Places Continuation Sheet

Name of Property
Los Angeles County, CA
County and State
Name of multiple listing (if applicable)

Section number	Photographs	Page	18



CA_Los Angeles County_View Park Historic District_14.TIF 4605 Brynhurst Avenue, Spanish Colonial Revival residence, facing northwest

View Park Historic District
Name of Property
Los Angeles County, CA
County and State
•
Name of multiple listing (if applicable)

Section number	Photographs	Page	19



CA_Los Angeles County_View Park Historic District_15.TIF 4721 Brynhurst Avenue, Tudor Revival residence, facing west

N C

ational Park Service	Name of Property Los Angeles County, CA	
ational Register of Historic Places	County and State	
ontinuation Sheet	Name of multiple listing (if applicable)	

Section number	Photographs	Page	20



CA_Los Angeles County_View Park Historic District_16.TIF 5103 Chesley Avenue, Spanish Colonial Revival residence, facing west

		_	
Section number	Photographs	Page	21

View Park Historic District
Name of Property
Los Angeles County, CA
County and State
Name of multiple listing (if applicable)



CA_Los Angeles County_View Park Historic District_17.TIF 3614 Homeway Drive, Spanish Colonial Revival residence, facing southwest

National Register of Historic Places Continuation Sheet

Name of Property
Los Angeles County, CA
County and State
Name of multiple listing (if applicable)

Section number	Photographs	Page	22



CA_Los Angeles County_View Park Historic District_18.TIF 3471 Mount Vernon Drive, Tudor Revival residence, facing north

view Park Historic District
Name of Property
Los Angeles County, CA
County and State
Name of multiple listing (if applicable)

Section number	Photographs	Page	23



CA_Los Angeles County_View Park Historic District_19.TIF 3655 Mount Vernon Drive, Storybook residence, camera facing north

Continuation Sneet			Name of multiple listing (if ap	
Section number _	Photographs	Page	24	

View Park Historic District
Name of Property
Los Angeles County, CA
County and State
Name of multiple listing (if applicable)



CA_Los Angeles County_View Park Historic District_20.TIF 3717 Northland Drive, American Colonial Revival residence, facing northwest

National Register of Historic Places Continuation Sheet

Name of Property
Los Angeles County, CA
County and State
Name of multiple listing (if applicable)

Section number	Photographs	Page	25



CA_Los Angeles County_View Park Historic District_21.TIF 3911 Olympiad Drive, Monterey Revival residence, facing northwest

Section number	Photographs	Page	26

View Park Historic District
Name of Property
Los Angeles County, CA
County and State
Name of multiple listing (if applicable)



CA_Los Angeles County_View Park Historic District_22.TIF 3814 Crestway PI, Cape Cod Ranch residence, facing northeast

National Register of Historic Places Continuation Sheet

Name of Property
Los Angeles County, CA
County and State
Name of multiple listing (if applicable)

Section number <u>Photographs</u> Page <u>27</u>	<u> 27 </u>
--	--



CA_Los Angeles County_View Park Historic District_23.TIF 4215 Enoro Drive, Oriental Ranch residence, facing east

View Park Historic District
Name of Property
Los Angeles County, CA
County and State
Name of multiple listing (if applicable)

٤	Section number	Photographs	Page	28



CA_Los Angeles County_View Park Historic District_24.TIF 3965 Fairway Boulevard, Traditional Ranch residence, facing north

View Park Historic District
Name of Property
Los Angeles County, CA
County and State
Name of multiple listing (if applicable)

Sectior	า numb	er <u> </u>	<u>hotograph</u>	<u>าร</u> P	age '	29	9



CA_Los Angeles County_View Park Historic District_25.TIF 4149 Fairway Boulevard, Contemporary Ranch residence, facing north

National Register of Historic Places Continuation Sheet

Name of Property
Los Angeles County, CA
County and State
Name of multiple listing (if applicable)

Section number	Photographs	Page	30



CA_Los Angeles County_View Park Historic District_26.TIF 4057 Kenway Avenue, Traditional Ranch residence, facing north

VIEW PAIK HISIOHE DISHIEL
Name of Property
Los Angeles County, CA
County and State
Name of multiple listing (if applicable)

S	Section number	Photographs	Page	31



CA_Los Angeles County_View Park Historic District_27.TIF 3766 Monteith Drive, Contemporary Ranch residence, facing southwest

National Register of Historic Places Continuation Sheet

Name of Property
Los Angeles County, CA
County and State
Name of multiple listing (if applicable)

Section number	Photographs	Page	32



CA_Los Angeles County_View Park Historic District_28.TIF 4130 Monteith Drive, Oriental Ranch residence, facing south

National Register of Historic Places Continuation Sheet

Name of Property
Los Angeles County, CA
County and State
Name of multiple listing (if applicable)

Section number	Photographs	Page	33



CA_Los Angeles County_View Park Historic District_29.TIF 4235 Monteith Drive, Traditional Ranch residence, facing north

	View Park Historic District		
Name of Property			
	Los Angeles County, CA		
	County and State		
	Name of multiple listing (if applicable)		

Section number	Photographs	Page	34



CA_Los Angeles County_View Park Historic District_30.TIF 4033 Olympiad Drive, Minimal Ranch residence, facing north

National Register of Historic Places Continuation Sheet

Name of Property
Los Angeles County, CA
County and State
Name of multiple listing (if applicable)

Section number	Photographs	Page	35



CA_Los Angeles County_View Park Historic District_31.TIF 4061 Olympiad Drive, Traditional Ranch residence, facing north

National Register of Historic Places Continuation Sheet

Name of Property Los Angeles County, CA
County and State Name of multiple listing (if applicable)

Section number	Photographs	Page	36



CA_Los Angeles County_View Park Historic District_32.TIF 4510 S Mullen Avenue, Contemporary Ranch residence, facing northeast

National Register of Historic Places Continuation Sheet

Name of Property
Los Angeles County, CA
County and State
Name of multiple listing (if applicable)


Section number <u>Photographs</u> F	Page	37
-------------------------------------	------	----



CA_Los Angeles County_View Park Historic District_33.TIF 5129 Escalon Avenue, Minimal Traditional residence, facing southwest

View Park Historic District
Name of Property
Los Angeles County, CA
County and State
Name of multiple listing (if applicable)

Section number	Photographs	Page	38



CA_Los Angeles County_View Park Historic District_34.TIF 3695 Fairway Boulevard, Minimal Traditional residence, facing north

Section number	Photographs	Page	39

View Park Historic District
Name of Property
Los Angeles County, CA
County and State
Name of multiple listing (if applicable)



CA_Los Angeles County_View Park Historic District_35.TIF 4707 Keniston Avenue, Minimal Traditional residence, facing west

National Register of Historic Places Continuation Sheet

Continuation Sheet			Name of multiple listing (if applicable)	
Section number	Photographs	Page	40	

View Park Historic District

Los Angeles County, CA

Name of Property

County and State

	4025	

CA_Los Angeles County_View Park Historic District_36.TIF 4025 Olympiad Drive, residence of Evangeline and Elly Woods, facing north

	View Park Historic District				
Name of Property					
	Los Angeles County, CA				
	County and State				
	Name of multiple listing (if applicable)				

Section number	Photographs	Page	41



CA_Los Angeles County_View Park Historic District_37.TIF 4353 Enoro Drive, Mid-Century Modern residence, facing west

National Register of Historic Places Continuation Sheet

Name of Property Los Angeles County, CA
County and State
Name of multiple listing (if applicable)

Section number	Photographs	Page	42



CA_Los Angeles County_View Park Historic District_38.TIF 3602 Homeland Drive, Streamline Moderne residence, facing southeast

National Register of Historic Places Continuation Sheet

Name of Property
Los Angeles County, CA
County and State
Name of multiple listing (if applicable)

Section number	· <u>Photographs</u>	Page	43
----------------	----------------------	------	----



CA_Los Angeles County_View Park Historic District_39.TIF 4843 Inadale Avenue, Mid-Century Modern residence, facing southwest

National	Regi	ster	of	Historic	Places
Continua	ation	Shee	et		

View Park Historic District
Name of Property
Los Angeles County, CA
County and State
Name of multiple listing (if applicable)


Section number	Photographs	Page	44



CA_Los Angeles County_View Park Historic District_40.TIF 4848 Inadale Avenue, Mid-Century Modern residence, facing northeast

View Park Historic District
Name of Property
Los Angeles County, CA
County and State
Name of multiple listing (if applicable)

Section number	Photographs	Page	45



CA_Los Angeles County_View Park Historic District_41.TIF
4476 Mount Vernon Drive, Mid-Century Modern residence by architect Charles W. Wong, facing east

View Park Historic District
Name of Property
Los Angeles County, CA
County and State
Name of multiple listing (if applicable)

Section number	Photographs	Page	46



CA_Los Angeles County_View Park Historic District_42.TIF 3852 Olympiad Drive, Driveury House, International Style residence by architect Raphael Soriano, facing south

National Register of Historic Places Continuation Sheet

Los Angeles County, CA
County and State
Name of multiple listing (if applicable)

S	Section number	Photographs	Page	47



CA_Los Angeles County_View Park Historic District_43.TIF Monteith Park, facing north

National Register of Historic Places

lational Register of Historic Places	County and State		
Continuation Sheet	Name of multiple listing (if applicable)		

View Park Historic District

Los Angeles County, CA

Name of Property

Section number Photographs Page 48



CA_Los Angeles County_View Park Historic District_44.TIF 4900 Vista de Oro Avenue, Non-Contributing residence, facing east

National Register of Historic Places Continuation Sheet

	Name of Property	
Los Angeles County, CA		
	County and State	
	Name of multiple listing (if applicable)	

Section number	Photographs	Page	49



CA_Los Angeles County_View Park Historic District_45.TIF 4029 Kenway Avenue, Non-Contributing residence, facing north

National Register of Historic Places Continuation Sheet

Name of Property
Los Angeles County, CA
County and State
Name of multiple listing (if applicable)

Section number	Photographs	Page	50



CA_Los Angeles County_View Park Historic District_46.TIF
4931 Maymount Drive, Non-Contributing residence, facing southwest